



# HR ANALYTICS DASHBOARD

Department

All

Gender

All

Marital Status

All

Total Employee

1470

Attrition Count

237

Attrition Rate

16.1%

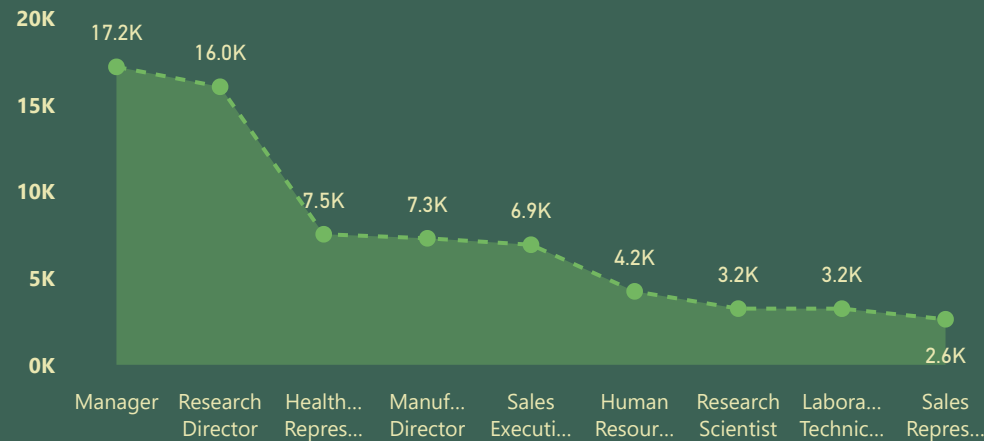
Average Age

37

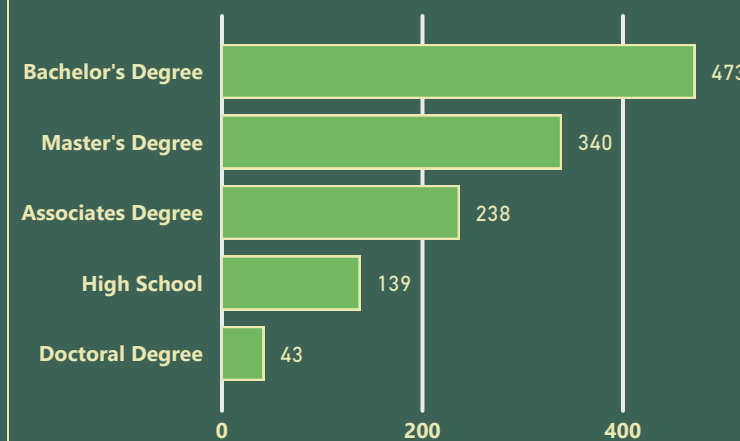
Active Employee

1233

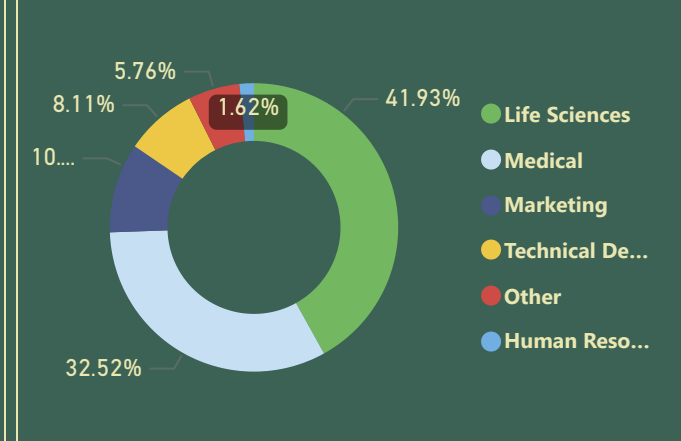
Average Salary by Job Role



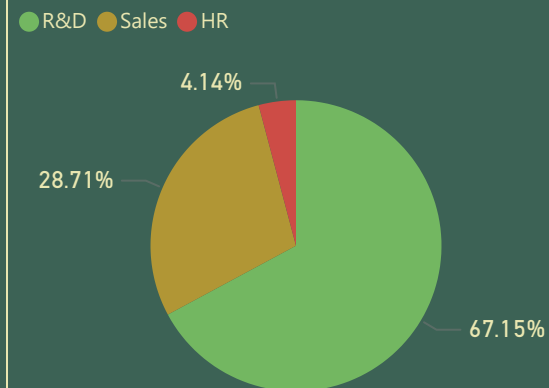
Active Employee by Education



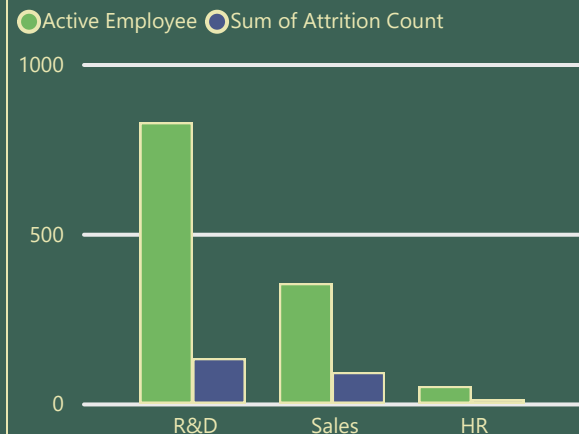
Active Employee by Education Field



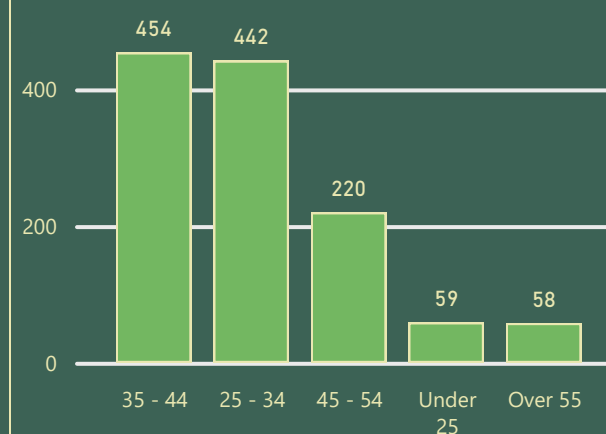
Active Employee by Department



Active Employee of Attrition by Department



Active Employee by Age Groups



Job satisfaction by job role

Job Role	1	2	3	4	Total
Healthcare Representative	24	17	42	39	122
Human Resources	5	14	10	11	40
Laboratory Technician	36	40	54	67	197
Manager	20	19	26	32	97
Manufacturing Director	24	30	45	36	135
Research Director	15	15	26	22	78
Research Scientist	41	43	75	86	245
Sales Executive	53	45	73	98	269
Sales Representative	5	11	18	16	50
Total	223	234	369	407	1233