

Home

Loan Analysis

Deposit Analysis

Summary



BANKING DASHBOARD

Loan Analysis

Deposits Analysis

Summary



Joining Year

1995

1996

1999

2000

2001

2002



Gender

Female

Male



Total Clients

3000



Total Loan

\$4.38bn



Total Deposit

\$3.77bn



Checking Accounts

\$963.28M



Bank Deposit

\$698.73M



Saving Accounts

\$2.6bn

[Home](#)[Loan Analysis](#)[Deposit Analysis](#)[Summary](#)[1995](#)[1996](#)[1999](#)[2000](#)[2001](#)[2002](#)[2003](#)

Banking Relationship

All



Gender

Female

Male

Institutional Advisor

All



Total Loan

\$4.38bn



Bank Loan

\$1.77bn



Business Lendings

\$2.6bn




CC Balance

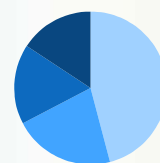
\$9.53M

Bank Loan by Income Band

Income Band ● Med ● High ● Low



Bank Loan by BR



BRId

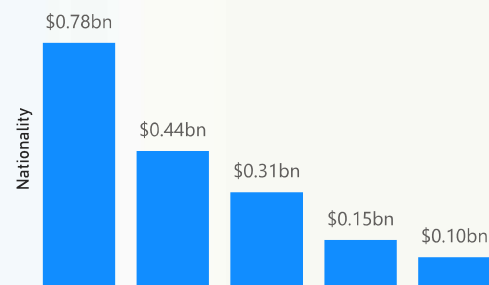
● Private Ba...

● Retail

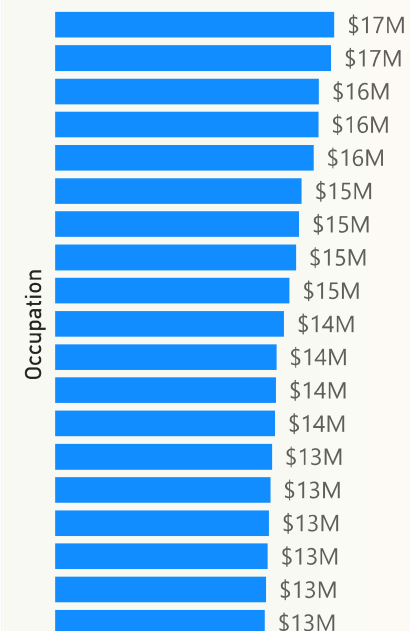
● Commerc...

● Institutio...

Bank Loan by Nationality



Bank Loan by Occupation



[Home](#)[Loan Analysis](#)[Deposit Analysis](#)[Summary](#)

1995

1996

1999

2000

2001

2002

2003



Banking Relationship

All



Gender

Female

Male

Institutional Advisor

All



Total Deposit

\$135.52M



Bank Deposit

\$73.6M



Foreign Currency Amt

\$3.14M



Saving Account Amt

\$24.99M



Checking Account Amt

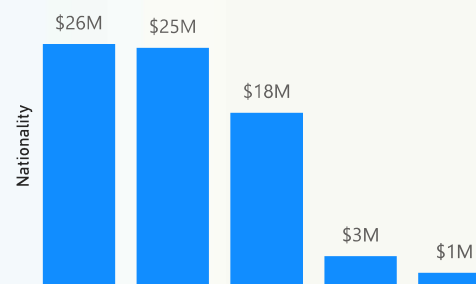
\$33.79M

Bank Deposit by Income Band

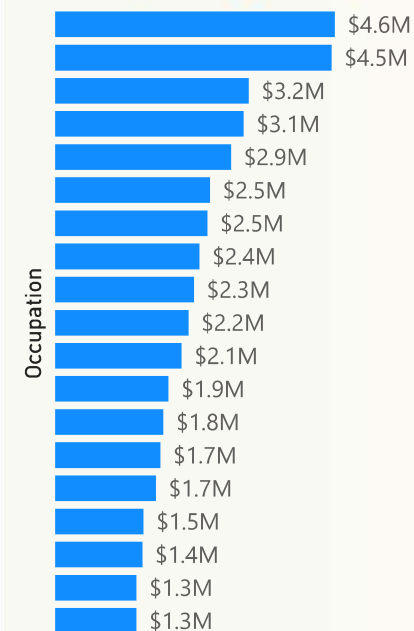
Income Band ● Med ● Low ● High



Bank Deposit by Nationality



Bank Deposit by Occupation



[Home](#)[Loan Analysis](#)[Deposit Analysis](#)[Summary](#)[1995](#)[1996](#)[1999](#)[2000](#)[2001](#)[2002](#)[2003](#)

Banking Relationship

All



Gender

Female

Male

Institutional Advisor

All



Total Clients



3000

Total Loan



\$4.38bn

Bank Loan



\$1.77bn

Business Lending



\$2.6bn

Total Deposit



\$3.77bn

Superannuation Savings



\$76.59M

Bank Deposit



\$2.01bn

Total CC Amt



\$9.53M

Saving Account Amt



\$698.73M

Foreign Currency Amt



\$89.65M

Checking Account Amt



\$963.28M

[Home](#)[Loan Analysis](#)[Deposit Analysis](#)[Summary](#)[1995](#)[1996](#)[1999](#)[2000](#)[2001](#)[2002](#)[2003](#)

Banking Relationship

All



Gender

Female

Male

Institutional Advisor

All



Name	BRId	Risk Weighting	Total Deposits	Total Loans	Income Band
Aaron Bryant	Private Bank	2	\$0.90M	\$1.17M	Med
Aaron Day	Commercial	1	\$0.16M	\$0.59M	Med
Aaron Edwards	Commercial	4	\$1.74M	\$1.95M	Med
Aaron Ferguson	Private Bank	3	\$0.94M	\$4.15M	Med
Aaron George	Private Bank	4	\$3.38M	\$3.47M	Med
Aaron Gray	Retail	2	\$0.24M	\$0.24M	Med
Aaron Harvey	Commercial	2	\$0.76M	\$0.99M	Med
Aaron Rice	Private Bank	1	\$0.43M	\$0.61M	Med
Aaron Stone	Commercial	2	\$0.13M	\$0.93M	Med
Aaron Turner	Retail	3	\$2.45M	\$2.82M	Med
Aaron Williams	Private Bank	1	\$0.57M	\$0.42M	Med
Adam Campbell	Private Bank	4	\$2.59M	\$1.19M	Med
Adam Carter	Commercial	2	\$2.55M	\$2.31M	Med
Adam Chapman	Institutional	1	\$0.85M	\$0.71M	Med
Adam GoPKRalez	Private Bank	3	\$1.47M	\$1.81M	Med
Adam Howard	Private Bank	2	\$0.15M	\$1.38M	Med
Total		6748	\$3,766.34M	\$4,383.97M	

Loans and Deposits by Year

