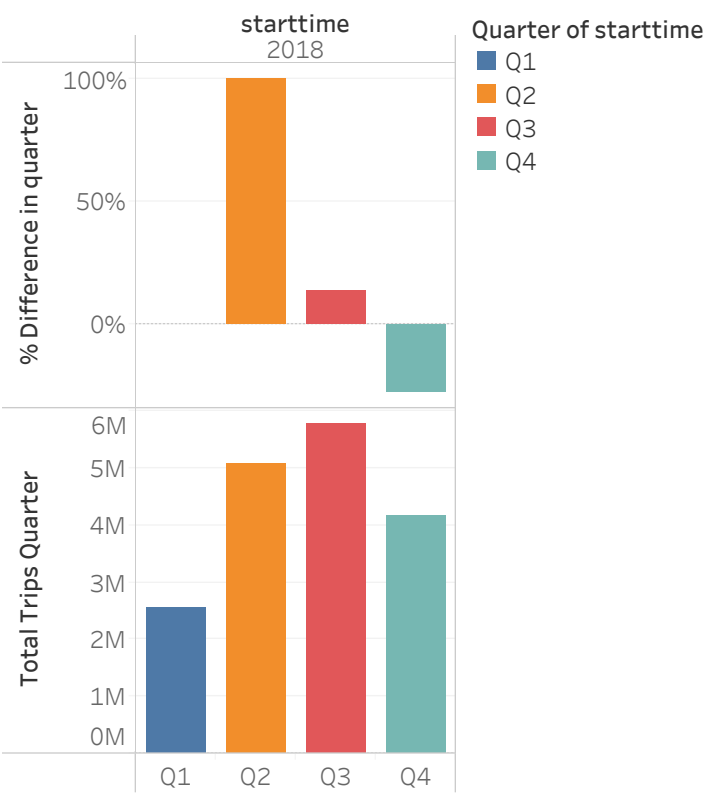


Num-
ber of
Trips in
2018

17,548,339

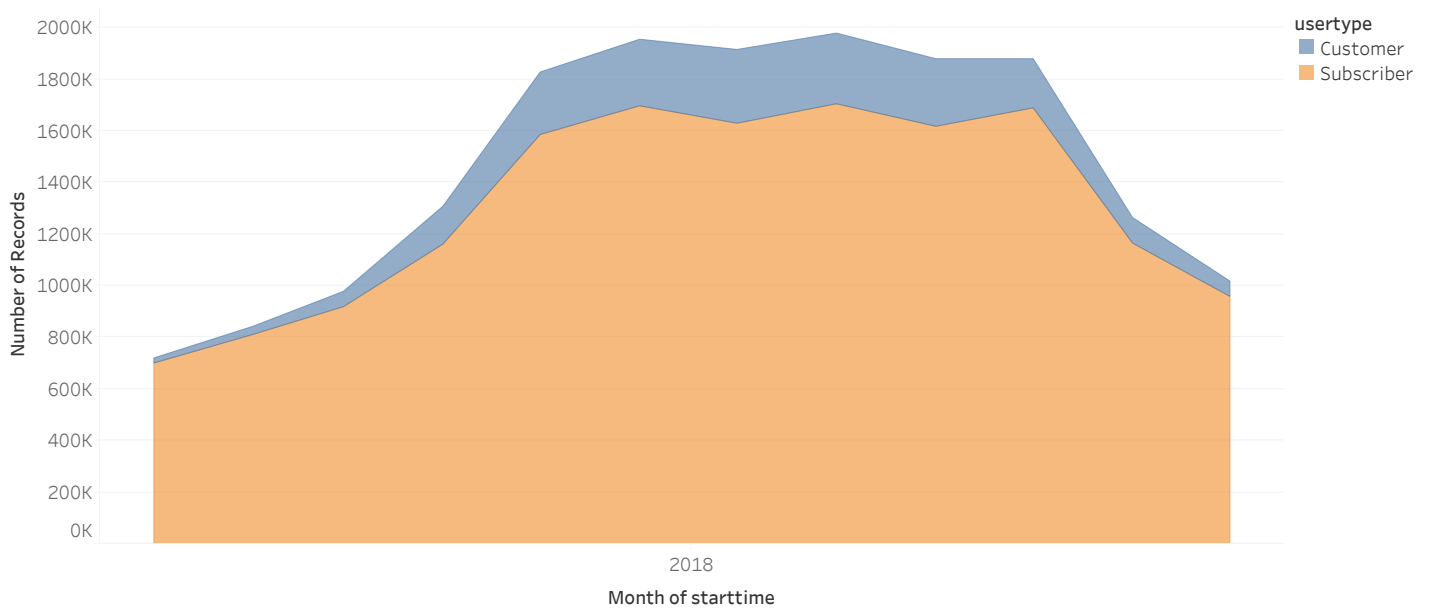
Sum of
Number of
Records.

Percentage has total ridership grown in Quarter



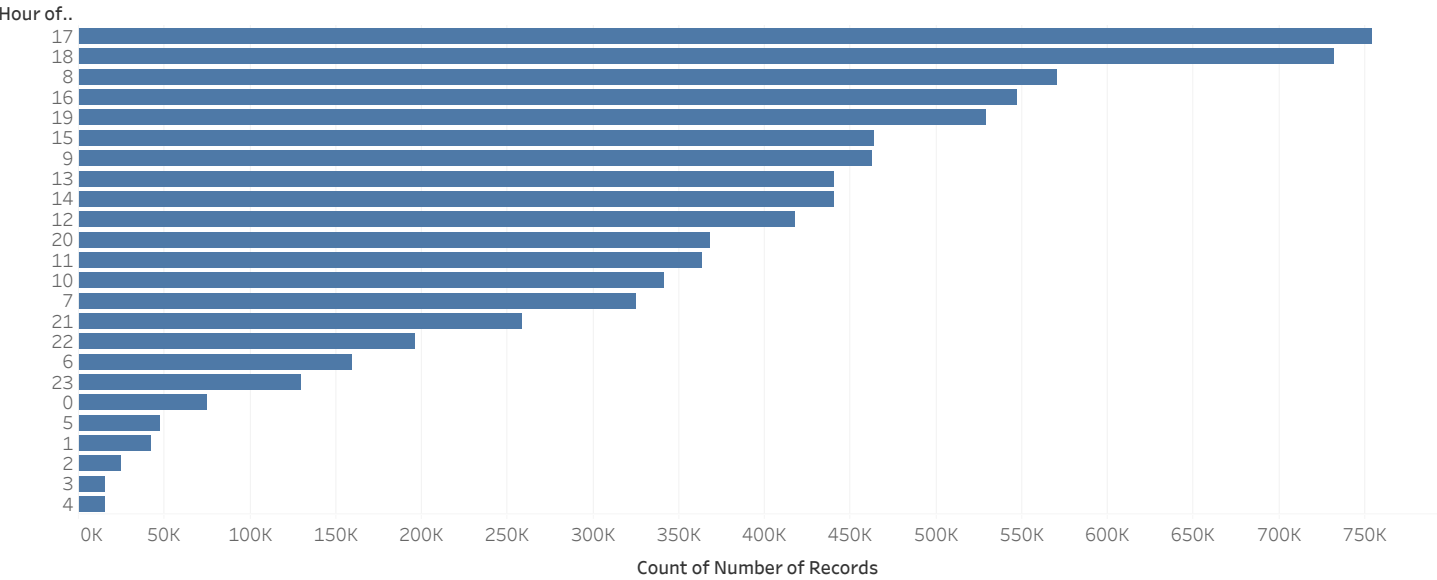
% Difference in Number of Records and sum of Number of Records for each starttime Quarter broken down by starttime Year. Color shows details about starttime Quarter.

Short Term Customer and annual subscriber



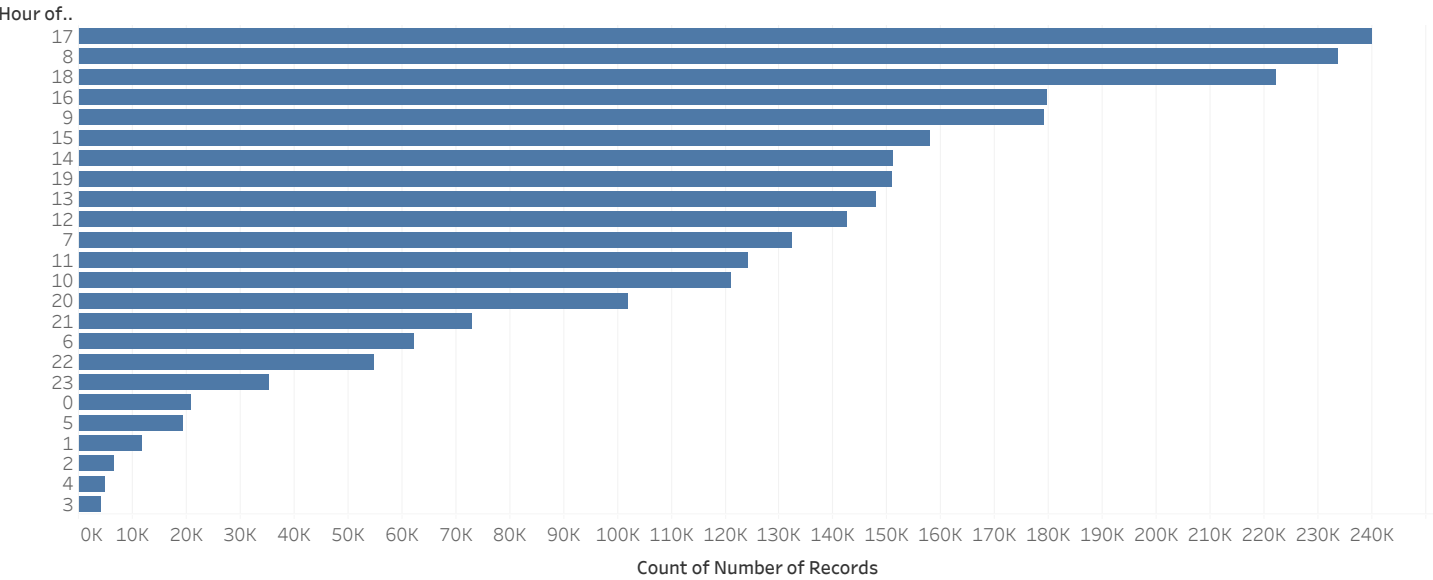
The plot of sum of Number of Records for starttime Month. Color shows details about usertype.

Peak Hour in Summer month



Count of Number of Records for each starttime Hour. The data is filtered on starttime Month, which keeps June, July, August and September.

Peak Hour in Summer month



Count of Number of Records for each starttime Hour. The data is filtered on starttime Month, which keeps January, February and December.

Top Ten Station to Start Journey

start station na..	
Pershing Square ..	150,257
E 17 St & Broad..	108,883
W 21 St & 6 Ave	107,165
Broadway & E 22..	105,605
West St & Cham..	94,466
Broadway & E 14..	93,370
W 41 St & 8 Ave	87,956
8 Ave & W 33 St	85,293
Broadway & W 6..	84,963
Lafayette St & E ..	83,025

Sum of Number of Records
broken down by start
station name. The view is
filtered on sum of Number
of Records, which ranges
from 83,000 to 150,257.

Top Ten Station to Start Journey

end station name	
Pershing Square ..	149,932
E 17 St & Broad..	113,336
Broadway & E 22..	109,147
W 21 St & 6 Ave	108,636
West St & Cham..	99,423
Broadway & E 14..	93,590
W 41 St & 8 Ave	88,141
8 Ave & W 33 St	85,290
12 Ave & W 40 St	85,143
Lafayette St & E ..	84,123

Sum of Number of Records
broken down by end station
name. The view is filtered
on sum of Number of
Records, which ranges from
84,000 to 150,257.

Bottom 10
station to
start .

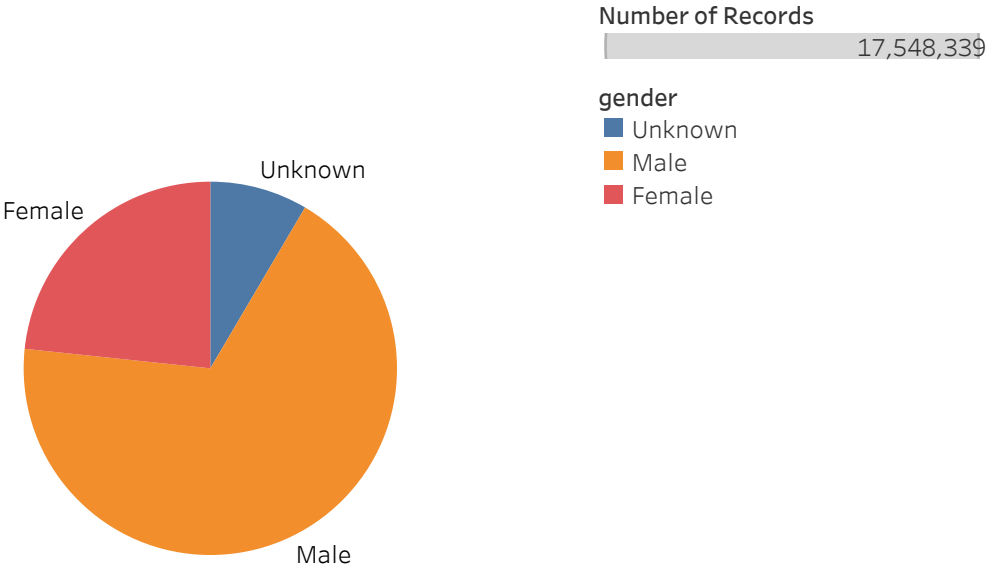
start station na..	
E 3 St & 1 Ave	1
NYCBS Depot - PIT	1
Handlebar @ Go..	2
8D OPS 01	3
8D QC Station 01	3
Apache	3
Montgomery St ..	5
NYCBS DEPOT - ..	5
GOW Tech Shop	8
Prototype Lab M..	12

Sum of Number of
Records broken down by
start station name. The
view is filtered on sum of
Number of Records,
which includes values less
than or equal to 12.

Bottom 10 station to end

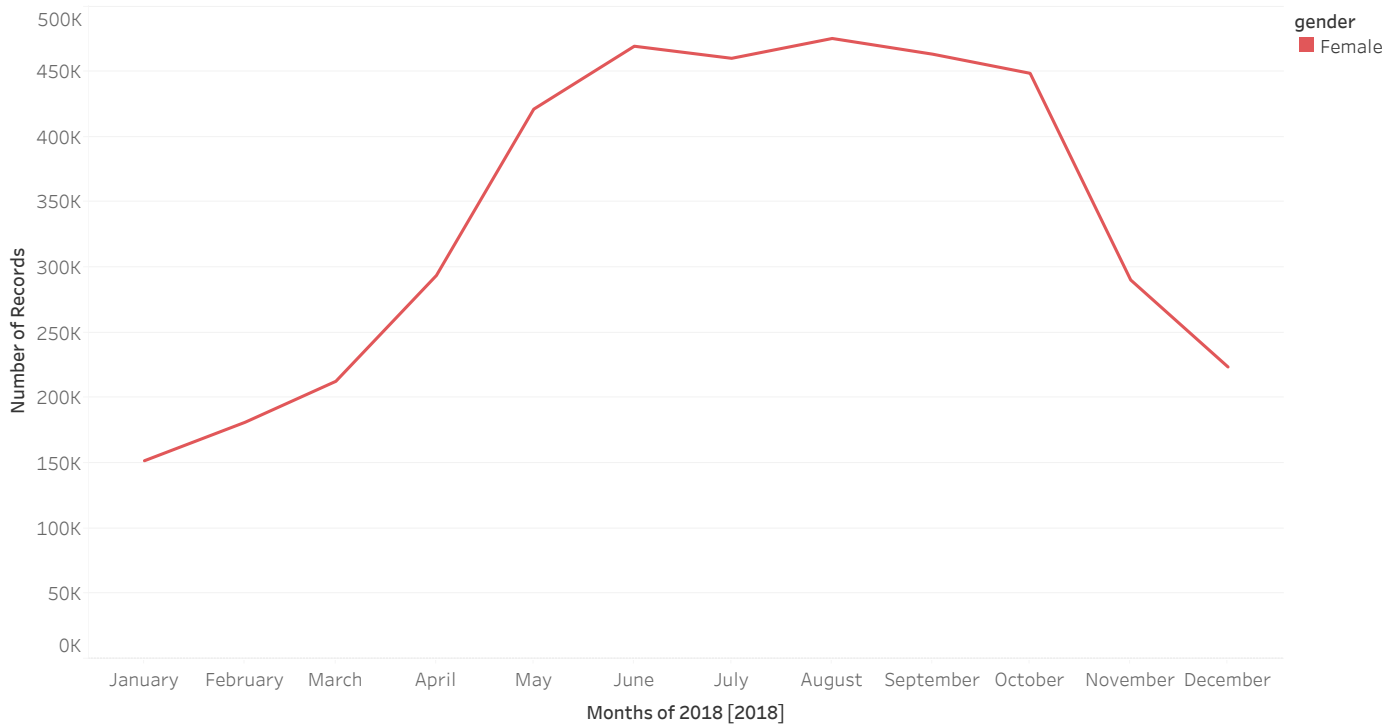
end station name	
8 Ave & W 16 St	1
Bike Mechanics ..	1
Communipaw & ..	1
Dixon Mills	1
JCBS Depot	1
Newport PATH	1
8D OPS 01	2
Bike Mechanics ..	2
Columbus Drive	2
Fairmount Ave	2
Lafayette Park	2
NYCBS Depot - 3..	2
NYCBS Depot - PIT	2
Riverview Park	2
Sip Ave	2
Warren St	2
York St	2

Sum of Number of
Records broken down by
end station name. The
view is filtered on sum of
Number of Records,
which ranges from 1 to 2.



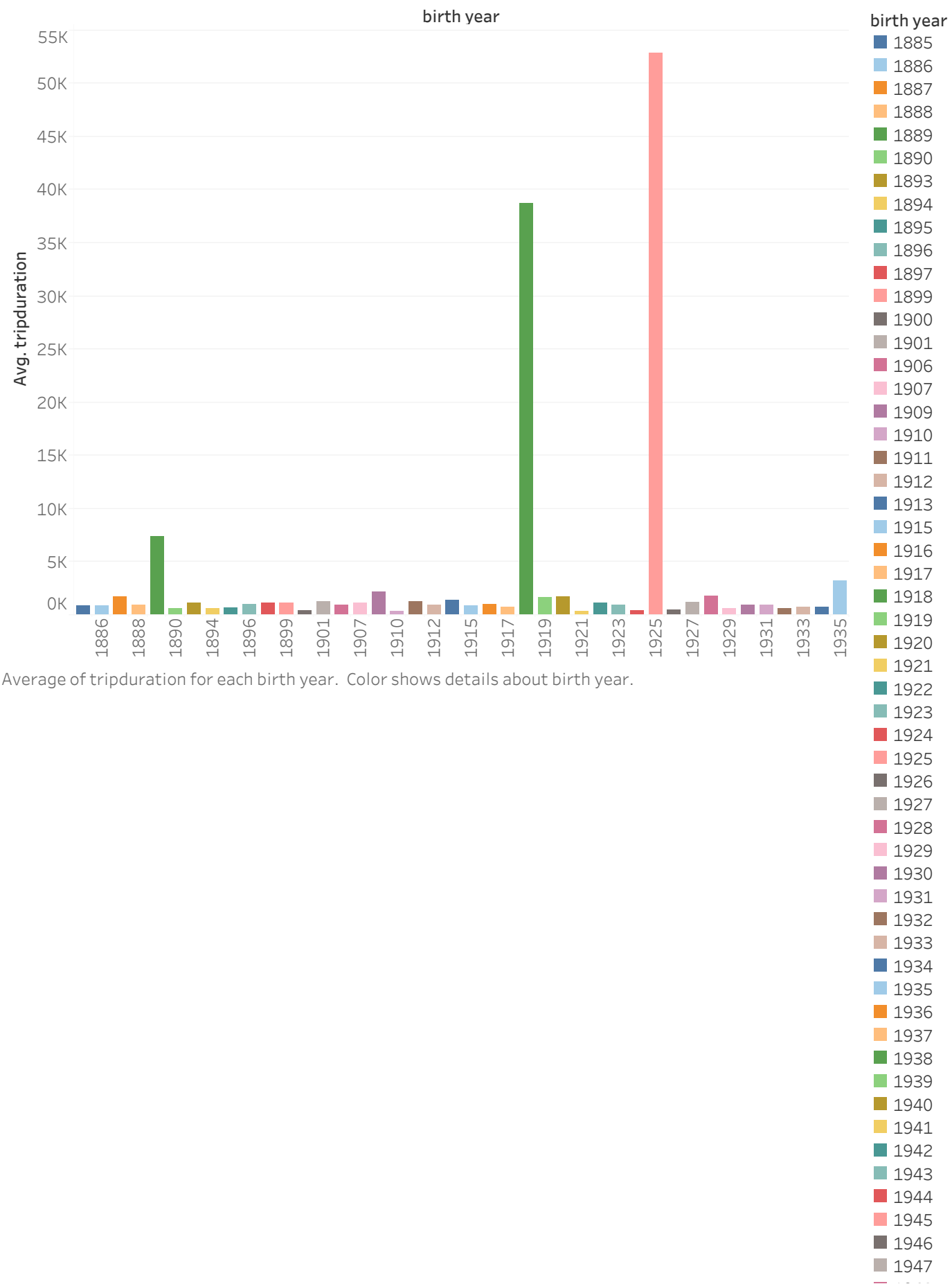
Gender. Color shows details about gender. Size shows sum of Number of Records. The marks are labeled by gender.

Female Gender bikers in Month

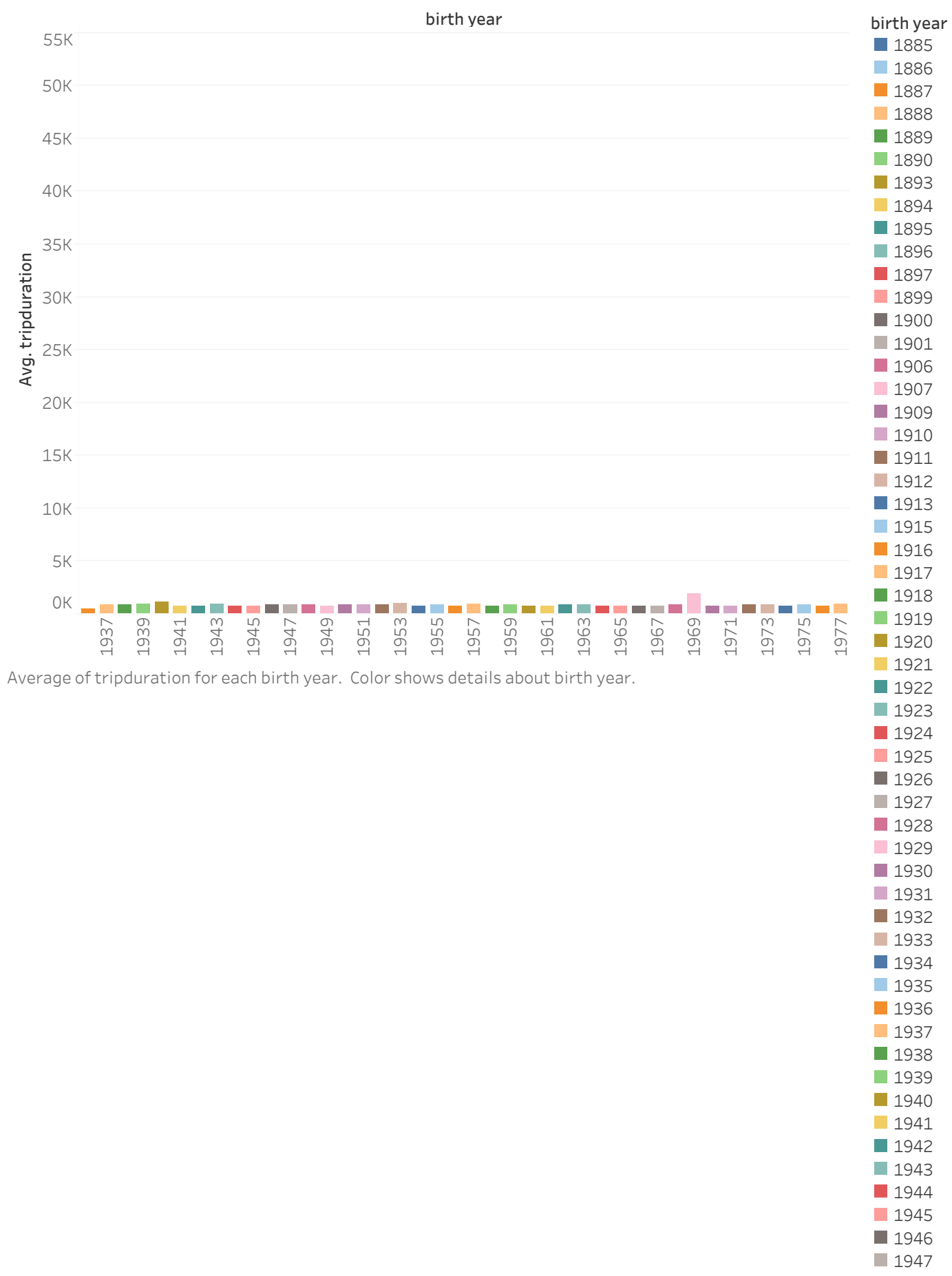


The trend of sum of Number of Records for starttime Month. Color shows details about gender. The view is filtered on gender, which keeps Female.

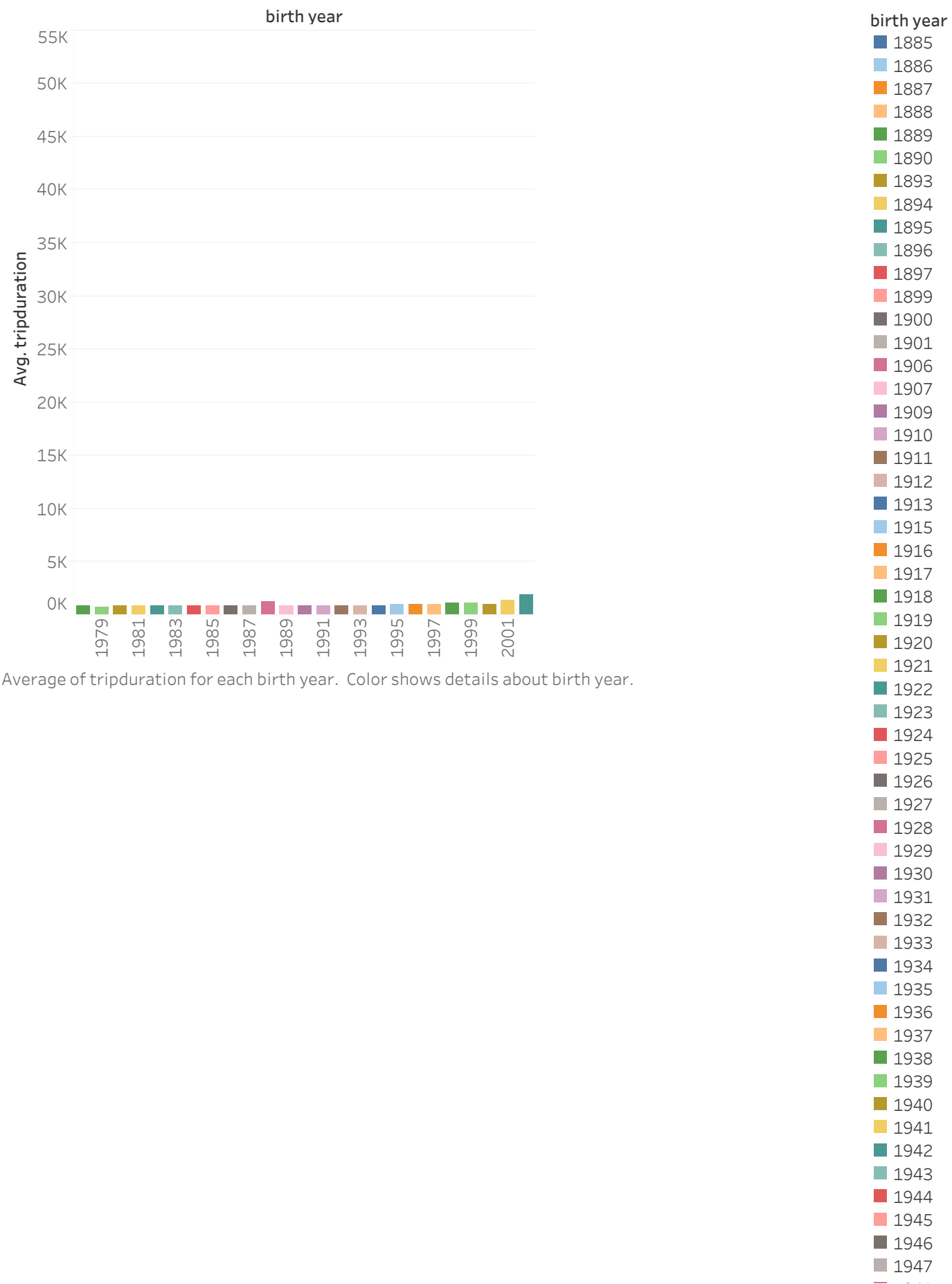
Average Trip duration birth (data looks wrong)



Average Trip duration birth (data looks wrong)



Average Trip duration birth (data looks wrong)



Average distance in miles that a bike is ridden

bikeid	start.. 2018
30657	3,277
32124	3,100
32541	3,057
32036	3,037
32090	2,981
31108	2,973
30632	2,946
32030	2,937
32292	2,935
33196	2,920
30315	2,913
31042	2,912
30088	2,908
30692	2,905
32195	2,894
31190	2,894
30662	2,893
33098	2,892
30868	2,885
32476	2,878
32221	2,877
31981	2,876
30830	2,876
32362	2,875
29970	2,869
33162	2,869
31332	2,868
32325	2,864
33107	2,862
30016	2,859
32503	2,855
31351	2,852
30624	2,849
32549	2,849
32749	2,846
31935	2,846
32115	2,843
32584	2,842
31264	2,841

Sum of distance
broken down by
starttime Year
vs. bikeid.

Average distance in miles that a bike is ridden

bikeid	start.. 2018
30430	2,840
31820	2,836
31457	2,834
31054	2,833
32606	2,832
32993	2,830
32301	2,829
32414	2,829
32233	2,829
30635	2,828
32091	2,827
32517	2,825
32645	2,824
33522	2,822
29992	2,818
30333	2,817
31275	2,814
29905	2,813
31839	2,810
30443	2,810
32166	2,809
31972	2,808
32132	2,808
31097	2,807
33224	2,807
30043	2,806
30956	2,806
33370	2,806
31465	2,804
33101	2,803
33093	2,801
31216	2,799
31577	2,796
32487	2,793
31226	2,791
31481	2,785
33272	2,782
32010	2,781
33049	2,781

Sum of distance
broken down by
starttime Year
vs. bikeid.

Average distance in miles that a bike is ridden

bikeid	start.. 2018
30000	2,780
30203	2,780
32373	2,778
31453	2,777
30927	2,774
33110	2,774
33186	2,774
32861	2,773
33175	2,773
33243	2,773
32842	2,772
33521	2,772
32367	2,771
32001	2,770
31378	2,770
30026	2,769
30996	2,768
32604	2,766
30278	2,765
32059	2,762
32862	2,762
29986	2,761
32061	2,761
32294	2,761
30551	2,757
30176	2,755
31966	2,755
33324	2,754
30548	2,753
32065	2,753
33213	2,753
33142	2,752
32223	2,750
30135	2,750
32085	2,750
32381	2,750
32884	2,749
31991	2,749
33087	2,747

Sum of distance
broken down by
starttime Year
vs. bikeid.

Average
distance
in miles
that a
bike is
ridden

bikeid	start.. 2018
31192	2,747
31145	2,746
31544	2,745
32143	2,744
33097	2,743
32144	2,742
29915	2,742
30136	2,742
31217	2,742
31098	2,741
32180	2,741
32135	2,740
31236	2,739
33150	2,739
30168	2,739
31476	2,738
32784	2,737
31289	2,737
31298	2,737
32951	2,736
31059	2,735
32331	2,735
30256	2,733
30254	2,733
32759	2,731
33341	2,731
30128	2,731
32622	2,731
32243	2,731
32920	2,730
32400	2,729
31893	2,729
30496	2,728
32767	2,727
32799	2,724
32227	2,724
30754	2,723
32774	2,722
30795	2,722

Sum of distance
broken down by
starttime Year
vs. bikeid.

Average distance in miles that a bike is ridden

bikeid	start.. 2018
32968	2,721
32289	2,720
32961	2,720
31034	2,719
33209	2,719
30654	2,715
29982	2,715
31589	2,714
31997	2,714
29996	2,714
31310	2,713
32103	2,713
31086	2,713
32726	2,711
30888	2,711
31037	2,710
31067	2,710
30742	2,710
33368	2,710
30353	2,709
31316	2,709
31143	2,709
31271	2,708
30616	2,708
31540	2,706
33525	2,706
30952	2,706
31428	2,706
32805	2,705
31654	2,703
32080	2,703
30909	2,703
30185	2,703
31986	2,701
32569	2,700
31093	2,699
30202	2,699
30262	2,698
32657	2,696

Sum of distance
broken down by
starttime Year
vs. bikeid.

Average distance in miles that a bike is ridden

bikeid	start.. 2018
30214	2,696
29975	2,695
32669	2,695
31279	2,694
31255	2,694
32962	2,693
33211	2,693
30018	2,693
32006	2,692
32007	2,692
31798	2,691
30606	2,691
32126	2,691
33012	2,690
32643	2,690
33009	2,690
32318	2,690
30265	2,690
33321	2,690
32236	2,689
32458	2,688
30251	2,688
33158	2,688
30126	2,686
32092	2,684
30636	2,683
29875	2,683
30090	2,682
32406	2,681
30681	2,681
32116	2,680
30009	2,680
32017	2,680
33160	2,679
32523	2,679
31319	2,678
33040	2,678
32192	2,678
32744	2,678

Sum of distance
broken down by
starttime Year
vs. bikeid.

Average distance in miles that a bike is ridden

bikeid	start.. 2018
32042	2,678
30931	2,677
32908	2,677
33048	2,677
30091	2,676
31630	2,676
32118	2,676
32230	2,676
30259	2,675
30597	2,675
33173	2,673
30494	2,673
30853	2,672
30538	2,672
32276	2,672
30721	2,672
31367	2,671
30085	2,670
31207	2,669
31425	2,669
29945	2,669
32894	2,668
33202	2,668
30702	2,668
30859	2,667
29988	2,666
31980	2,666
33217	2,665
31023	2,664
32436	2,664
29964	2,664
32699	2,663
30243	2,663
30915	2,663
30708	2,662
32220	2,662
32286	2,658
32320	2,657
30258	2,657

Sum of distance
broken down by
starttime Year
vs. bikeid.

Average distance in miles that a bike is ridden

bikeid	start.. 2018
30866	2,656
31371	2,656
32163	2,656
30103	2,654
29867	2,653
29944	2,653
32344	2,652
30939	2,652
33195	2,650
33400	2,650
30095	2,649
32567	2,649
30603	2,648
30012	2,647
32635	2,647
32509	2,647
32239	2,645
32854	2,644
32614	2,644
32323	2,644
32251	2,642
31415	2,642
31961	2,642
33220	2,642
33313	2,642
32045	2,641
31049	2,640
31246	2,639
33376	2,638
32940	2,638
30244	2,638
32917	2,635
32189	2,634
30944	2,634
32356	2,634
31261	2,633
33253	2,633
32322	2,632
32766	2,631

Sum of distance
broken down by
starttime Year
vs. bikeid.

Average distance in miles that a bike is ridden

bikeid	start.. 2018
31272	2,631
31593	2,631
31435	2,630
30554	2,630
30289	2,629
31628	2,629
30230	2,629
29972	2,628
30650	2,628
31641	2,627
31121	2,625
32652	2,625
30502	2,625
31596	2,624
32703	2,623
30729	2,622
32293	2,622
32191	2,622
30535	2,622
30125	2,621
30228	2,621
33290	2,620
32811	2,619
32311	2,619
31327	2,619
32977	2,618
30040	2,618
33357	2,618
30147	2,618
33271	2,618
33128	2,617
31663	2,616
32422	2,616
31296	2,616
30414	2,615
33072	2,614
32023	2,614
32939	2,614
31850	2,614

Sum of distance
broken down by
starttime Year
vs. bikeid.

Average distance in miles that a bike is ridden

bikeid	start.. 2018
33159	2,614
30246	2,614
33129	2,613
32490	2,613
30476	2,612
31113	2,612
31320	2,611
33067	2,611
32170	2,610
32910	2,610
32247	2,609
33284	2,609
31987	2,609
31622	2,608
31649	2,608
32351	2,608
30096	2,607
32246	2,607
30895	2,607
33414	2,607
30904	2,606
32589	2,606
30805	2,605
32152	2,605
29939	2,605
31902	2,605
33091	2,605
31208	2,605
32953	2,604
33187	2,604
32151	2,604
33386	2,603
30645	2,603
31265	2,602
31285	2,602
30520	2,602
30930	2,601
32754	2,601
31239	2,600

Sum of distance
broken down by
starttime Year
vs. bikeid.

Average
distance
in miles
that a
bike is
ridden

bikeid	start.. 2018
30036	2,599
32493	2,599
29967	2,599
30477	2,599
30844	2,597
32706	2,596
31583	2,595
31452	2,595
30092	2,594
30030	2,594
29878	2,594
33239	2,594
32066	2,593
30964	2,593
30374	2,592
33425	2,592
30417	2,592
31010	2,592
30521	2,591
32471	2,590
30586	2,590
32976	2,590
33133	2,589
32349	2,589
30574	2,588
33094	2,587
32346	2,587
32907	2,587
33465	2,586
31652	2,586
33076	2,585
31036	2,585
30413	2,585
31571	2,584
32572	2,584
29958	2,584
32044	2,584
31130	2,583
30438	2,582

Sum of distance
broken down by
starttime Year
vs. bikeid.

Average distance in miles that a bike is ridden

bikeid	start.. 2018
30029	2,582
30694	2,582
30039	2,581
31314	2,581
32489	2,581
29889	2,580
30412	2,580
30511	2,580
31063	2,578
32384	2,578
31336	2,577
31662	2,577
32891	2,576
32057	2,576
30072	2,575
30860	2,574
32305	2,574
32112	2,574
30714	2,574
32928	2,573
30957	2,572
33061	2,572
31483	2,572
32866	2,572
32979	2,572
33340	2,572
30566	2,572
33126	2,572
32709	2,572
33310	2,571
32244	2,571
33451	2,571
33402	2,570
30674	2,569
30324	2,569
32547	2,569
30646	2,568
31361	2,568
30161	2,568

Sum of distance
broken down by
starttime Year
vs. bikeid.

Average
distance
in miles
that a
bike is
ridden

bikeid	start.. 2018
31235	2,568
32272	2,567
30201	2,567
32446	2,567
32121	2,567
31785	2,567
33088	2,566
31388	2,565
33265	2,565
32160	2,564
33135	2,564
31201	2,563
31645	2,562
32592	2,562
30219	2,561
29977	2,561
33153	2,559
29859	2,559
33457	2,559
32674	2,559
32765	2,558
30819	2,558
30836	2,558
30130	2,557
31507	2,557
29908	2,556
32128	2,556
31783	2,556
30053	2,556
31101	2,555
30306	2,555
33288	2,555
33245	2,554
31354	2,554
30526	2,554
31345	2,553
33005	2,553
33068	2,553
30786	2,552

Sum of distance
broken down by
starttime Year
vs. bikeid.

Average distance in miles that a bike is ridden

bikeid	start.. 2018
30291	2,551
33106	2,551
32413	2,550
32048	2,550
30649	2,549
30357	2,549
32354	2,549
30481	2,549
30667	2,548
30327	2,548
32852	2,548
30906	2,547
32114	2,547
33086	2,547
30698	2,547
30929	2,546
31205	2,546
30314	2,545
31537	2,545
32899	2,544
32430	2,544
32064	2,543
29857	2,543
31484	2,543
30003	2,543
29952	2,543
32186	2,543
30439	2,542
29959	2,542
32882	2,542
31666	2,541
32756	2,541
30486	2,541
32779	2,540
29946	2,540
32516	2,540
33235	2,540
31241	2,540
32427	2,539

Sum of distance
broken down by
starttime Year
vs. bikeid.

Average
distance
in miles
that a
bike is
ridden

bikeid	start.. 2018
32204	2,539
30212	2,539
31424	2,539
30058	2,538
30935	2,538
32319	2,538
31162	2,537
31466	2,537
29933	2,536
32644	2,536
31266	2,536
31009	2,536
32687	2,536
33464	2,535
31342	2,534
32791	2,534
30084	2,534
32054	2,533
32834	2,533
33035	2,533
30997	2,533
31960	2,531
33422	2,531
33115	2,531
32667	2,531
30612	2,531
31109	2,531
32532	2,530
33335	2,530
31603	2,530
31944	2,529
30760	2,529
30857	2,528
32696	2,528
32591	2,527
30440	2,527
32705	2,527
32832	2,526
33237	2,526

Sum of distance
broken down by
starttime Year
vs. bikeid.

Average distance in miles that a bike is ridden

bikeid	start.. 2018
32433	2,525
33449	2,525
32998	2,525
31791	2,525
32565	2,525
32321	2,524
33199	2,523
31337	2,523
33434	2,523
30156	2,523
30189	2,523
32691	2,522
33456	2,522
32679	2,522
30978	2,522
30337	2,521
30822	2,521
31214	2,521
31439	2,521
33312	2,521
32912	2,521
33294	2,521
31625	2,521
33041	2,520
30779	2,520
32496	2,520
30864	2,519
33228	2,519
31204	2,519
32578	2,518
31173	2,518
33533	2,518
30218	2,518
31210	2,517
32996	2,517
33089	2,516
30584	2,516
30676	2,515
31251	2,515

Sum of distance
broken down by
starttime Year
vs. bikeid.

Average
distance
in miles
that a
bike is
ridden

bikeid	start.. 2018
30224	2,515
33109	2,514
30474	2,512
33467	2,512
31180	2,511
30397	2,511
33374	2,510
30840	2,510
32895	2,510
32060	2,509
29849	2,509
32107	2,509
32167	2,508
30711	2,507
32742	2,506
31053	2,506
33378	2,506
32375	2,506
32734	2,506
32339	2,505
31026	2,505
31608	2,505
30598	2,505
31020	2,504
31313	2,504
33383	2,504
33105	2,504
32944	2,503
31512	2,503
30506	2,503
32966	2,503
30170	2,502
32488	2,502
31230	2,502
31386	2,501
30576	2,501
32738	2,501
33266	2,501
29928	2,501

Sum of distance
broken down by
starttime Year
vs. bikeid.

Average distance in miles that a bike is ridden

bikeid	start.. 2018
31923	2,501
31959	2,500
31383	2,500
31597	2,500
32609	2,500
32283	2,499
33154	2,499
31988	2,498
32359	2,498
31657	2,498
32514	2,498
30191	2,498
29851	2,498
32155	2,498
33353	2,496
30257	2,496
32206	2,496
32214	2,496
31300	2,496
30447	2,495
30601	2,495
32129	2,494
32535	2,494
33090	2,493
32957	2,493
30575	2,492
30541	2,492
30975	2,492
32943	2,491
32646	2,491
32770	2,491
30078	2,491
32694	2,490
33365	2,490
30466	2,490
31566	2,490
32737	2,489
32838	2,489
31651	2,489

Sum of distance
broken down by
starttime Year
vs. bikeid.

Average distance in miles that a bike is ridden

bikeid	start.. 2018
32556	2,489
32368	2,488
31538	2,488
31497	2,488
30863	2,487
30049	2,487
31152	2,487
31372	2,487
33413	2,487
32097	2,486
32816	2,486
33190	2,486
33334	2,486
32782	2,485
31547	2,485
32629	2,485
31106	2,484
31155	2,484
33307	2,484
32511	2,484
30469	2,483
31472	2,483
30192	2,482
30389	2,482
30465	2,482
32508	2,481
32877	2,481
30587	2,480
32724	2,480
32807	2,480
31889	2,480
31898	2,479
31456	2,479
30272	2,479
32222	2,478
30578	2,478
33399	2,478
31200	2,478
31198	2,477

Sum of distance
broken down by
starttime Year
vs. bikeid.

Average distance in miles that a bike is ridden

bikeid	start.. 2018
30204	2,476
33031	2,476
32429	2,476
33042	2,476
32967	2,476
30387	2,475
32498	2,475
30364	2,475
31894	2,474
31248	2,474
32452	2,474
31509	2,474
33015	2,474
33367	2,474
33369	2,474
32316	2,473
31474	2,473
32211	2,473
31301	2,473
33438	2,473
32847	2,473
30163	2,473
32216	2,472
33071	2,472
32159	2,472
31356	2,471
30797	2,471
30264	2,471
32218	2,470
32175	2,470
32823	2,470
30872	2,470
33455	2,469
33136	2,469
30167	2,469
30693	2,468
30089	2,468
33157	2,468
32787	2,467

Sum of distance
broken down by
starttime Year
vs. bikeid.

Average distance in miles that a bike is ridden

bikeid	start.. 2018
32299	2,467
33289	2,466
31526	2,466
31804	2,466
32281	2,465
31105	2,465
32196	2,464
32194	2,463
32684	2,463
32813	2,463
30878	2,463
32860	2,463
29935	2,462
32501	2,462
28382	2,462
33145	2,461
32405	2,461
33407	2,460
33010	2,460
30217	2,459
32785	2,459
31259	2,458
33189	2,458
29931	2,458
30236	2,458
31089	2,458
31480	2,457
33147	2,457
31447	2,457
33303	2,457
30146	2,456
33078	2,456
32658	2,455
31133	2,455
33531	2,455
31085	2,454
31801	2,454
33225	2,454
31263	2,454

Sum of distance
broken down by
starttime Year
vs. bikeid.

Average distance in miles that a bike is ridden

bikeid	start.. 2018
33123	2,453
33156	2,453
32309	2,452
33056	2,452
31165	2,452
32764	2,451
31502	2,451
30717	2,451
32690	2,450
33330	2,450
30843	2,450
30638	2,450
33151	2,449
31610	2,449
32111	2,448
32822	2,447
30372	2,447
32050	2,447
31294	2,447
31364	2,447
32182	2,447
30686	2,447
31790	2,447
31030	2,446
30668	2,446
29983	2,446
33011	2,446
32550	2,446
32909	2,446
30634	2,445
33025	2,445
31258	2,444
30460	2,444
32275	2,443
30190	2,443
30781	2,442
29865	2,442
32408	2,442
31256	2,441

Sum of distance
broken down by
starttime Year
vs. bikeid.

Average distance in miles that a bike is ridden

bikeid	start.. 2018
30007	2,441
29803	2,440
33260	2,440
30894	2,440
29868	2,440
32640	2,439
29910	2,439
31781	2,439
32913	2,439
32682	2,439
30570	2,438
30689	2,438
32188	2,437
30310	2,437
31636	2,437
31399	2,437
29751	2,436
30290	2,436
32411	2,436
32467	2,436
31553	2,436
32889	2,436
30901	2,436
32412	2,435
32241	2,435
32818	2,434
31947	2,434
29924	2,434
31887	2,434
30240	2,433
30207	2,433
30735	2,433
30492	2,433
31188	2,433
30222	2,432
33021	2,432
30019	2,432
30736	2,432
30375	2,431

Sum of distance
broken down by
starttime Year
vs. bikeid.

Average distance in miles that a bike is ridden

bikeid	start.. 2018
32721	2,431
31394	2,431
31658	2,431
30451	2,430
33404	2,430
32969	2,429
30340	2,429
33388	2,429
31976	2,429
31494	2,429
31885	2,429
32084	2,428
29989	2,428
30627	2,428
33323	2,428
32864	2,428
32561	2,428
31455	2,427
30345	2,426
30326	2,426
31433	2,426
33263	2,425
30556	2,425
32881	2,425
30139	2,425
33350	2,425
30973	2,424
32971	2,424
31114	2,424
32568	2,424
32184	2,424
30462	2,424
31528	2,423
28065	2,423
30762	2,423
31368	2,422
30429	2,421
30384	2,421
31496	2,420

Sum of distance
broken down by
starttime Year
vs. bikeid.

Average distance in miles that a bike is ridden

bikeid	start.. 2018
31520	2,420
31525	2,420
33219	2,420
32809	2,420
30835	2,420
33008	2,420
31559	2,419
30004	2,419
32846	2,419
32876	2,419
32880	2,419
30641	2,419
30740	2,418
31222	2,418
33437	2,418
30208	2,418
31996	2,418
32187	2,417
31584	2,417
32662	2,416
32099	2,416
32277	2,415
31183	2,415
33066	2,415
33075	2,414
30792	2,414
30919	2,414
32827	2,414
32717	2,413
31260	2,413
30077	2,413
31892	2,413
33314	2,412
30816	2,412
31073	2,412
33387	2,412
30027	2,412
33143	2,412
32444	2,411

Sum of distance
broken down by
starttime Year
vs. bikeid.

Average distance in miles that a bike is ridden

bikeid	start.. 2018
33188	2,411
29902	2,410
32150	2,410
32453	2,410
33349	2,410
33540	2,410
31092	2,409
32672	2,409
32033	2,408
32399	2,408
29968	2,408
33405	2,408
30998	2,408
32935	2,407
32074	2,407
31163	2,407
33108	2,407
33054	2,407
29965	2,407
31078	2,407
32970	2,406
29904	2,406
31992	2,406
30699	2,405
32625	2,405
30617	2,405
30653	2,405
32238	2,404
30313	2,404
30325	2,404
32043	2,403
33332	2,403
31888	2,403
32958	2,403
32798	2,403
31631	2,402
32056	2,402
30923	2,401
29854	2,401

Sum of distance
broken down by
starttime Year
vs. bikeid.

Average distance in miles that a bike is ridden

bikeid	start.. 2018
31122	2,401
32361	2,401
30834	2,401
29864	2,400
30209	2,400
31576	2,400
30042	2,400
29863	2,399
32931	2,399
32751	2,399
33446	2,398
31529	2,398
33306	2,398
31879	2,397
30765	2,397
32887	2,396
30436	2,396
33250	2,396
32176	2,396
30013	2,396
31515	2,395
30722	2,395
33339	2,394
32335	2,393
33337	2,393
29860	2,393
30647	2,392
33440	2,392
30777	2,392
31904	2,391
29880	2,391
32041	2,391
31403	2,391
32978	2,390
33240	2,390
30515	2,389
30239	2,389
30926	2,389
32539	2,389

Sum of distance
broken down by
starttime Year
vs. bikeid.

Average distance in miles that a bike is ridden

bikeid	start.. 2018
30227	2,388
31142	2,388
30379	2,388
32689	2,388
33085	2,388
33226	2,388
30309	2,387
30083	2,386
31385	2,386
32588	2,386
33364	2,386
26381	2,386
30750	2,385
33172	2,385
33013	2,385
32049	2,385
31999	2,384
31454	2,383
31019	2,383
30453	2,383
33164	2,383
33282	2,383
30106	2,383
33233	2,382
32637	2,381
29991	2,381
33134	2,380
30362	2,379
31646	2,379
33409	2,379
33309	2,379
30960	2,378
32434	2,378
30457	2,378
31169	2,378
32018	2,378
32479	2,378
32494	2,378
32980	2,377

Sum of distance
broken down by
starttime Year
vs. bikeid.

Average distance in miles that a bike is ridden

bikeid	start.. 2018
32418	2,377
30889	2,376
30854	2,376
29749	2,375
33395	2,375
30277	2,374
31174	2,373
32938	2,373
33287	2,373
32743	2,373
30670	2,373
32268	2,373
32560	2,372
29873	2,372
30691	2,372
30969	2,372
32641	2,372
32393	2,372
32037	2,371
33116	2,370
31161	2,370
31590	2,370
32252	2,370
30350	2,369
31445	2,369
30633	2,368
32763	2,367
32688	2,367
32026	2,366
32801	2,366
30789	2,365
31499	2,365
30145	2,365
32840	2,365
32919	2,365
32701	2,364
32465	2,364
33452	2,364
30116	2,364

Sum of distance
broken down by
starttime Year
vs. bikeid.

Average distance in miles that a bike is ridden

bikeid	start.. 2018
32552	2,364
31570	2,364
31823	2,363
32507	2,363
30501	2,362
30124	2,362
30312	2,361
31087	2,361
31858	2,361
30512	2,361
29737	2,361
31973	2,360
31135	2,359
33084	2,359
32875	2,359
33255	2,359
32185	2,359
30493	2,358
29918	2,358
32911	2,358
31978	2,358
33385	2,357
31346	2,357
30371	2,357
33058	2,357
32533	2,357
32937	2,356
29916	2,356
32544	2,356
32330	2,353
28420	2,353
33278	2,353
32198	2,352
31787	2,352
31384	2,352
32027	2,351
31979	2,350
29909	2,349
32441	2,349

Sum of distance
broken down by
starttime Year
vs. bikeid.

Average
distance
in miles
that a
bike is
ridden

bikeid	start.. 2018
30108	2,349
31277	2,348
32148	2,348
30579	2,347
32209	2,346
32883	2,346
31969	2,346
30015	2,344
33200	2,344
32295	2,344
31814	2,343
32821	2,343
31013	2,343
30947	2,343
28180	2,343
33204	2,343
33381	2,343
32839	2,343
30079	2,342
33192	2,342
30178	2,342
33103	2,342
31374	2,342
31784	2,341
31418	2,341
33167	2,341
32850	2,341
30696	2,340
30567	2,339
29852	2,339
32474	2,338
33546	2,338
29896	2,338
32261	2,337
32267	2,337
33114	2,337
30165	2,337
32954	2,336
32915	2,334

Sum of distance
broken down by
starttime Year
vs. bikeid.

Average
distance
in miles
that a
bike is
ridden

bikeid	start.. 2018
33316	2,334
31225	2,334
32670	2,333
30825	2,333
30037	2,333
31166	2,332
30467	2,332
26870	2,332
31527	2,332
32451	2,331
31099	2,330
32753	2,330
32202	2,330
32921	2,330
33419	2,329
33315	2,329
33441	2,329
33026	2,328
33248	2,328
32264	2,328
32849	2,327
30879	2,327
30500	2,327
32649	2,326
32139	2,325
32443	2,325
33210	2,325
33244	2,325
30286	2,325
30328	2,325
31506	2,324
30282	2,324
32746	2,324
30025	2,322
32391	2,322
31096	2,321
30995	2,321
33102	2,321
31461	2,320

Sum of distance
broken down by
starttime Year
vs. bikeid.

Average distance in miles that a bike is ridden

bikeid	start.. 2018
31941	2,320
32735	2,320
32068	2,320
32062	2,320
31573	2,320
33420	2,319
32297	2,318
31592	2,318
30014	2,318
31120	2,318
32226	2,317
32602	2,317
29746	2,317
32269	2,317
33004	2,317
31470	2,315
33034	2,315
30759	2,313
29937	2,313
29759	2,313
30370	2,312
30081	2,312
31117	2,312
31018	2,311
31221	2,310
30028	2,310
29756	2,310
29853	2,310
33447	2,309
30301	2,309
30940	2,308
31094	2,308
31450	2,308
33393	2,308
32512	2,308
33528	2,308
32580	2,307
33529	2,307
31284	2,307

Sum of distance
broken down by
starttime Year
vs. bikeid.

Average
distance
in miles
that a
bike is
ridden

bikeid	start.. 2018
33267	2,306
33249	2,306
30354	2,306
30972	2,306
32415	2,306
31203	2,305
32571	2,305
33281	2,304
33458	2,304
32800	2,304
30316	2,303
33459	2,303
33229	2,303
33468	2,303
32094	2,303
33450	2,303
32930	2,303
33466	2,302
31615	2,302
26544	2,302
31306	2,301
30962	2,301
30133	2,301
32583	2,300
29815	2,299
32719	2,299
29738	2,299
30999	2,298
30891	2,298
31128	2,298
31984	2,298
33460	2,298
30824	2,298
32520	2,297
31535	2,297
32683	2,297
31250	2,297
31186	2,297
29984	2,297

Sum of distance
broken down by
starttime Year
vs. bikeid.

Average
distance
in miles
that a
bike is
ridden

bikeid	start.. 2018
30605	2,297
30751	2,296
31600	2,296
32482	2,296
33433	2,295
33519	2,295
33121	2,295
32387	2,294
32302	2,294
31220	2,294
30565	2,294
31545	2,293
33018	2,293
33043	2,292
30263	2,291
32739	2,291
30610	2,291
32360	2,290
33355	2,290
33051	2,290
31335	2,289
32989	2,289
32857	2,288
33130	2,288
33232	2,288
33428	2,288
29713	2,287
31244	2,287
31616	2,287
32317	2,287
33023	2,287
29742	2,287
32019	2,287
30910	2,286
29951	2,286
30982	2,286
31091	2,285
28724	2,285
32836	2,285

Sum of distance
broken down by
starttime Year
vs. bikeid.

Average distance in miles that a bike is ridden

bikeid	start.. 2018
30425	2,285
30839	2,285
30115	2,285
33394	2,284
31853	2,284
30925	2,283
32031	2,283
33174	2,283
33427	2,283
32564	2,283
32608	2,282
32105	2,282
32885	2,282
31618	2,282
33118	2,282
30334	2,282
32303	2,282
29941	2,282
32731	2,281
31376	2,280
30808	2,280
32902	2,280
32736	2,280
32385	2,279
33212	2,279
32350	2,279
29906	2,278
29790	2,278
31485	2,277
30416	2,277
31350	2,276
33092	2,276
30428	2,276
30480	2,276
30142	2,275
30525	2,274
30280	2,274
30407	2,274
31237	2,274

Sum of distance
broken down by
starttime Year
vs. bikeid.

Average distance in miles that a bike is ridden

bikeid	start.. 2018
33285	2,274
30107	2,274
33165	2,273
33279	2,273
30283	2,273
29847	2,272
30276	2,272
30109	2,271
30216	2,271
31660	2,271
32447	2,271
32632	2,270
30288	2,270
32416	2,270
32780	2,270
33112	2,269
32673	2,269
33024	2,268
32296	2,268
32165	2,268
30558	2,267
30344	2,267
31471	2,267
32377	2,266
33359	2,266
31513	2,266
32154	2,265
30728	2,264
29980	2,263
31437	2,263
28410	2,263
29808	2,263
33377	2,263
31460	2,262
30614	2,262
30010	2,262
31508	2,261
32650	2,261
30596	2,261

Sum of distance
broken down by
starttime Year
vs. bikeid.

Average distance in miles that a bike is ridden

bikeid	start.. 2018
30934	2,261
31389	2,260
30431	2,260
30020	2,260
32675	2,259
30609	2,259
30032	2,259
33030	2,259
30684	2,259
33122	2,258
31640	2,258
29716	2,257
31665	2,256
30663	2,256
32730	2,256
30484	2,255
32402	2,255
30799	2,255
33139	2,255
32314	2,255
30979	2,255
30563	2,255
31674	2,254
33198	2,253
30620	2,253
33037	2,253
33322	2,253
33461	2,252
31293	2,252
33382	2,251
33356	2,251
32077	2,251
33431	2,250
30303	2,249
30778	2,248
30788	2,247
32011	2,247
30768	2,246
33181	2,246

Sum of distance
broken down by
starttime Year
vs. bikeid.

Average distance in miles that a bike is ridden

bikeid	start.. 2018
30360	2,246
30522	2,245
32174	2,244
33342	2,244
29780	2,244
31373	2,244
27986	2,244
32947	2,244
31673	2,244
32063	2,243
30174	2,243
32016	2,243
31253	2,243
30275	2,242
33333	2,242
30734	2,241
33469	2,241
31627	2,240
31325	2,240
28440	2,240
32358	2,240
30464	2,240
32025	2,240
32438	2,240
30529	2,239
29947	2,239
33328	2,238
31111	2,238
32871	2,237
33269	2,237
33286	2,237
31262	2,237
32380	2,237
30985	2,237
30959	2,236
32896	2,236
32106	2,235
30376	2,235
31191	2,235

Sum of distance
broken down by
starttime Year
vs. bikeid.

Average
distance
in miles
that a
bike is
ridden

bikeid	start.. 2018
32407	2,234
30297	2,234
29966	2,234
32692	2,233
32343	2,233
32279	2,233
30488	2,233
32125	2,233
32505	2,232
33027	2,232
33454	2,232
32975	2,232
31469	2,232
30932	2,231
33453	2,231
30727	2,230
32723	2,230
30753	2,230
32388	2,229
31532	2,229
29778	2,228
32478	2,228
31281	2,228
26746	2,227
32442	2,226
31123	2,226
32680	2,226
29973	2,225
30504	2,225
32372	2,225
32812	2,224
29154	2,224
30946	2,223
30966	2,223
30069	2,222
30063	2,221
31218	2,221
32440	2,221
32158	2,219

Sum of distance
broken down by
starttime Year
vs. bikeid.

Average
distance
in miles
that a
bike is
ridden

bikeid	start.. 2018
32341	2,219
33429	2,219
33176	2,219
30861	2,219
32113	2,219
32051	2,219
33029	2,218
31159	2,218
30730	2,218
33541	2,217
30545	2,217
31396	2,217
32282	2,217
30489	2,217
30368	2,216
29963	2,216
31157	2,216
30858	2,216
29978	2,215
30837	2,215
30266	2,215
33347	2,214
33375	2,213
30070	2,213
33351	2,213
31591	2,213
29817	2,212
31187	2,211
31088	2,211
32904	2,211
30233	2,210
32472	2,210
32232	2,209
32631	2,208
33436	2,208
31963	2,208
32089	2,206
32364	2,206
29810	2,205

Sum of distance
broken down by
starttime Year
vs. bikeid.

Average distance in miles that a bike is ridden

bikeid	start.. 2018
32087	2,205
31274	2,205
30234	2,205
32098	2,204
33329	2,204
30547	2,202
32806	2,202
31434	2,202
31552	2,202
31942	2,202
29775	2,201
32960	2,201
33300	2,201
30380	2,201
33392	2,200
30818	2,200
31448	2,199
31609	2,199
31184	2,198
32715	2,198
30047	2,198
32426	2,197
31245	2,197
32615	2,197
32390	2,195
31582	2,195
32228	2,195
32663	2,194
29077	2,194
30186	2,194
30044	2,193
29990	2,192
31140	2,192
31028	2,192
32273	2,191
32352	2,190
30823	2,190
31343	2,189
32576	2,189

Sum of distance
broken down by
starttime Year
vs. bikeid.

Average distance in miles that a bike is ridden

bikeid	start.. 2018
33443	2,189
30738	2,189
30756	2,189
32628	2,189
33014	2,188
29950	2,188
33293	2,188
33361	2,188
30748	2,187
32424	2,187
31521	2,186
31667	2,186
29100	2,186
32310	2,186
30434	2,185
30098	2,184
30363	2,184
33028	2,184
32371	2,183
32718	2,183
30604	2,183
26338	2,183
29793	2,183
30033	2,181
31995	2,180
32278	2,180
30568	2,180
30385	2,180
27687	2,179
33141	2,179
30533	2,179
33444	2,179
30958	2,178
25987	2,178
32814	2,178
28813	2,177
33132	2,177
33418	2,177
32638	2,177

Sum of distance
broken down by
starttime Year
vs. bikeid.

Average distance in miles that a bike is ridden

bikeid	start.. 2018
33432	2,176
32410	2,176
32668	2,176
33062	2,176
32988	2,175
31318	2,175
30619	2,175
29892	2,174
29818	2,174
30321	2,173
32878	2,173
30075	2,173
30361	2,173
28896	2,173
30841	2,173
30991	2,172
31601	2,171
28323	2,171
32762	2,171
30703	2,171
31467	2,170
29735	2,170
33055	2,170
32757	2,170
32855	2,169
32396	2,169
30572	2,168
29874	2,168
33208	2,168
30498	2,168
31659	2,167
29948	2,166
33161	2,166
31580	2,166
32890	2,166
31955	2,165
33549	2,165
26573	2,164
33083	2,163

Sum of distance
broken down by
starttime Year
vs. bikeid.

Average distance in miles that a bike is ridden

bikeid	start.. 2018
32665	2,163
29885	2,163
33100	2,163
30383	2,162
30897	2,162
29976	2,160
27825	2,160
33539	2,159
29881	2,159
29774	2,159
32242	2,159
30086	2,159
30415	2,158
32789	2,158
32856	2,157
30732	2,157
29999	2,157
32773	2,157
31400	2,157
30803	2,156
26412	2,156
31349	2,156
27110	2,156
33247	2,156
29956	2,155
31510	2,155
30809	2,155
30245	2,155
31939	2,155
29942	2,153
32725	2,153
32455	2,153
31116	2,152
30411	2,151
31983	2,150
32986	2,149
29940	2,149
30706	2,148
30967	2,148

Sum of distance
broken down by
starttime Year
vs. bikeid.

Average distance in miles that a bike is ridden

bikeid	start.. 2018
29703	2,147
30813	2,147
29172	2,146
30006	2,146
33411	2,146
29792	2,146
33439	2,146
32660	2,145
31134	2,145
30423	2,145
28461	2,144
30801	2,144
32557	2,144
30745	2,143
32260	2,143
30675	2,142
31171	2,142
31050	2,142
33532	2,141
33246	2,141
30071	2,141
30941	2,141
32651	2,140
30780	2,140
32858	2,140
27608	2,140
25999	2,140
32543	2,140
31129	2,139
30661	2,139
29734	2,138
32332	2,138
30118	2,137
31001	2,136
32845	2,135
31363	2,135
32972	2,134
31213	2,134
30304	2,134

Sum of distance
broken down by
starttime Year
vs. bikeid.

Average distance in miles that a bike is ridden

bikeid	start.. 2018
31900	2,134
27528	2,132
29796	2,132
30884	2,132
29806	2,132
33002	2,132
30723	2,132
32199	2,131
32369	2,130
31401	2,130
31178	2,130
30527	2,129
32215	2,129
31182	2,129
33201	2,128
32599	2,128
32140	2,128
27673	2,127
30671	2,127
32382	2,127
30274	2,127
31223	2,126
31348	2,126
30426	2,125
30317	2,124
31606	2,124
29876	2,124
31189	2,124
32130	2,123
32078	2,121
32119	2,121
32466	2,120
28812	2,118
30811	2,118
32820	2,118
31353	2,117
31795	2,116
32338	2,116
32285	2,116

Sum of distance
broken down by
starttime Year
vs. bikeid.

Average
distance
in miles
that a
bike is
ridden

bikeid	start.. 2018
31391	2,116
31993	2,116
31158	2,115
31975	2,115
32869	2,115
25191	2,115
31331	2,114
30260	2,113
32712	2,112
30621	2,112
31380	2,111
28569	2,111
33345	2,110
26039	2,110
32942	2,109
32697	2,109
29974	2,109
30302	2,109
29932	2,108
30355	2,108
33113	2,108
32300	2,107
31404	2,107
30226	2,107
32463	2,107
30571	2,107
30683	2,107
31534	2,106
32290	2,106
32133	2,106
33348	2,106
29773	2,105
32981	2,105
32101	2,105
31967	2,105
32741	2,105
30459	2,105
33408	2,104
31557	2,104

Sum of distance
broken down by
starttime Year
vs. bikeid.

Average distance in miles that a bike is ridden

bikeid	start.. 2018
29769	2,103
30388	2,102
32024	2,102
33380	2,102
27096	2,102
33125	2,102
33117	2,101
33301	2,101
32695	2,101
33216	2,100
25301	2,100
30608	2,099
30951	2,099
29886	2,098
31478	2,098
30221	2,098
32819	2,098
32844	2,097
30599	2,095
25945	2,095
32843	2,094
30629	2,094
28316	2,093
30329	2,093
29130	2,093
32271	2,093
27217	2,093
32990	2,092
31110	2,092
31379	2,092
28936	2,091
31127	2,090
32288	2,088
30899	2,087
30704	2,087
28234	2,087
30225	2,087
32127	2,087
31179	2,087

Sum of distance
broken down by
starttime Year
vs. bikeid.

Average distance in miles that a bike is ridden

bikeid	start.. 2018
29777	2,086
27842	2,086
29926	2,085
29763	2,084
29920	2,084
29800	2,083
33242	2,083
30369	2,083
26020	2,082
28311	2,081
32363	2,081
33373	2,081
33073	2,080
33052	2,080
31112	2,080
32610	2,080
33336	2,079
29987	2,079
25828	2,079
29943	2,078
29728	2,078
33547	2,076
32956	2,076
32933	2,075
31309	2,075
31848	2,074
27288	2,072
33050	2,072
31550	2,071
30618	2,071
32298	2,071
30685	2,071
31562	2,071
34207	2,070
26678	2,070
31827	2,070
30352	2,069
33077	2,068
29021	2,068

Sum of distance
broken down by
starttime Year
vs. bikeid.

Average distance in miles that a bike is ridden

bikeid	start.. 2018
33352	2,068
32859	2,068
31599	2,068
28185	2,067
26066	2,067
32519	2,066
30073	2,066
28828	2,066
28318	2,065
32558	2,064
32315	2,064
32420	2,064
31518	2,063
31154	2,063
29754	2,063
32948	2,063
26729	2,062
32053	2,062
32648	2,061
32995	2,060
26334	2,060
30867	2,060
27505	2,060
33780	2,059
26910	2,058
28069	2,058
28015	2,058
28011	2,058
32210	2,058
29152	2,057
32626	2,057
31381	2,055
27981	2,054
30242	2,053
31414	2,053
33396	2,053
29900	2,052
32004	2,051
31012	2,051

Sum of distance
broken down by
starttime Year
vs. bikeid.

Average distance in miles that a bike is ridden

bikeid	start.. 2018
29795	2,051
32329	2,051
29856	2,051
29768	2,050
30322	2,050
31068	2,050
25577	2,049
30066	2,048
33065	2,047
32666	2,047
30392	2,046
29917	2,046
30815	2,045
32008	2,045
31503	2,045
30038	2,044
32892	2,043
33120	2,042
30660	2,042
29729	2,041
30747	2,041
28933	2,040
31989	2,040
33095	2,040
29697	2,039
33291	2,039
30378	2,039
33426	2,038
33047	2,037
33423	2,037
31065	2,037
29898	2,037
30268	2,036
34131	2,036
25210	2,035
30994	2,035
29747	2,034
30311	2,034
29744	2,034

Sum of distance
broken down by
starttime Year
vs. bikeid.

Average distance in miles that a bike is ridden

bikeid	start.. 2018
33448	2,033
29807	2,032
30194	2,032
31541	2,032
27308	2,031
29163	2,030
25083	2,030
30687	2,029
29925	2,029
32750	2,029
32081	2,028
29719	2,028
31441	2,028
30035	2,027
33184	2,027
32597	2,027
33262	2,026
28059	2,025
32868	2,024
31269	2,023
32808	2,023
32984	2,023
33397	2,023
31830	2,022
28369	2,022
27768	2,021
30399	2,021
32217	2,020
33997	2,020
32596	2,020
33163	2,019
32527	2,019
27972	2,019
31572	2,019
29883	2,018
32034	2,018
31611	2,018
30784	2,017
33268	2,016

Sum of distance
broken down by
starttime Year
vs. bikeid.

Average
distance
in miles
that a
bike is
ridden

bikeid	start.. 2018
31375	2,015
33080	2,015
29930	2,014
30673	2,014
29336	2,013
32431	2,013
32383	2,012
25611	2,012
26564	2,012
31124	2,012
27913	2,012
26501	2,012
29725	2,011
30153	2,011
30057	2,009
26795	2,009
26401	2,008
27396	2,008
30849	2,008
32003	2,008
32162	2,008
32069	2,007
30743	2,007
30739	2,006
28470	2,006
28541	2,006
32055	2,005
30335	2,005
32575	2,003
30509	2,003
27797	2,002
28418	2,002
31670	2,000
31826	2,000
33389	2,000
31287	2,000
25959	1,998
31339	1,998
31551	1,997

Sum of distance
broken down by
starttime Year
vs. bikeid.

Average distance in miles that a bike is ridden

bikeid	start.. 2018
26788	1,996
28481	1,996
31168	1,994
30846	1,994
32392	1,993
32607	1,993
29862	1,991
29362	1,991
34316	1,991
29888	1,991
32374	1,991
31408	1,991
28117	1,990
27092	1,990
33792	1,990
33131	1,989
30869	1,989
29771	1,989
33987	1,989
31409	1,989
31792	1,988
27011	1,988
30546	1,988
30111	1,987
26685	1,987
29869	1,987
33861	1,987
28939	1,987
29927	1,986
31671	1,985
30346	1,985
29731	1,985
27171	1,985
30874	1,984
32621	1,984
31240	1,984
31812	1,984
32700	1,984
33415	1,984

Sum of distance
broken down by
starttime Year
vs. bikeid.

Average distance in miles that a bike is ridden

bikeid	start.. 2018
31475	1,984
29953	1,984
29776	1,983
33671	1,983
27616	1,982
26424	1,982
30341	1,982
33984	1,981
32212	1,981
33416	1,980
31807	1,980
30720	1,979
26997	1,978
33806	1,978
32207	1,977
30435	1,977
28578	1,977
25459	1,977
32492	1,977
31211	1,977
32337	1,976
31024	1,976
32197	1,976
33256	1,975
33039	1,975
33639	1,975
32796	1,975
28471	1,975
32817	1,974
31653	1,974
28435	1,973
32096	1,973
30307	1,972
30810	1,972
27586	1,972
27966	1,972
28386	1,972
28556	1,972
33435	1,971

Sum of distance
broken down by
starttime Year
vs. bikeid.

Average distance in miles that a bike is ridden

bikeid	start.. 2018
27438	1,971
28723	1,970
30718	1,970
28218	1,969
27926	1,969
25318	1,968
28327	1,968
31303	1,968
31079	1,967
30672	1,967
33801	1,967
29712	1,965
31968	1,965
26111	1,964
30347	1,964
27238	1,964
28342	1,963
26955	1,963
30771	1,963
32379	1,963
33227	1,962
33317	1,962
27551	1,962
32225	1,962
25620	1,962
26024	1,962
29899	1,962
34101	1,961
34000	1,961
28250	1,961
33845	1,960
28875	1,959
26388	1,959
33257	1,959
28141	1,958
29929	1,958
32355	1,956
32075	1,955
34203	1,954

Sum of distance
broken down by
starttime Year
vs. bikeid.

Average distance in miles that a bike is ridden

bikeid	start.. 2018
32263	1,953
29352	1,953
29820	1,952
29031	1,952
31046	1,952
33481	1,952
30986	1,951
32324	1,950
28555	1,950
30059	1,950
30680	1,950
29727	1,949
29038	1,949
33800	1,949
30287	1,949
33442	1,949
30665	1,948
33146	1,948
31119	1,948
31249	1,948
33951	1,948
32510	1,947
33776	1,946
27584	1,946
30607	1,946
32353	1,945
25762	1,945
33959	1,944
28397	1,943
28806	1,943
33185	1,943
26022	1,943
33778	1,943
30284	1,943
31333	1,943
32470	1,943
27655	1,942
32423	1,942
33830	1,942

Sum of distance
broken down by
starttime Year
vs. bikeid.

Average distance in miles that a bike is ridden

bikeid	start.. 2018
29153	1,942
31341	1,941
31586	1,941
28830	1,940
30396	1,940
31491	1,940
32994	1,940
29758	1,938
26726	1,938
25476	1,938
28091	1,937
24963	1,937
31493	1,937
30112	1,937
32530	1,937
30473	1,937
31308	1,937
26379	1,936
34333	1,935
32906	1,934
32863	1,932
31533	1,932
33878	1,932
25889	1,932
25964	1,930
26097	1,930
29395	1,930
32280	1,930
28118	1,930
30513	1,930
32964	1,929
25920	1,928
32461	1,928
33921	1,928
32540	1,928
29832	1,928
32949	1,928
33277	1,926
25858	1,925

Sum of distance
broken down by
starttime Year
vs. bikeid.

Average distance in miles that a bike is ridden

bikeid	start.. 2018
34674	1,925
24796	1,925
30418	1,925
30630	1,924
27897	1,924
33276	1,923
27771	1,923
33879	1,923
34088	1,923
34062	1,923
27368	1,920
32473	1,920
28283	1,920
34148	1,919
26976	1,919
33170	1,919
29430	1,919
31495	1,918
31392	1,918
29431	1,918
32987	1,918
28048	1,918
30695	1,917
28999	1,917
27750	1,917
29017	1,916
33081	1,916
32985	1,916
34785	1,915
27676	1,914
34324	1,914
27360	1,913
27408	1,912
33119	1,911
30648	1,910
25838	1,910
30022	1,910
27349	1,909
30990	1,909

Sum of distance
broken down by
starttime Year
vs. bikeid.

Average distance in miles that a bike is ridden

bikeid	start.. 2018
27751	1,909
25827	1,909
26567	1,909
34726	1,909
25450	1,909
30898	1,908
24817	1,908
29809	1,907
34082	1,907
33823	1,906
25780	1,906
26444	1,906
30148	1,906
33772	1,905
29361	1,905
34204	1,905
26499	1,904
28203	1,904
29764	1,904
27885	1,904
27932	1,903
32772	1,903
28593	1,902
30483	1,902
31137	1,901
32370	1,901
31788	1,901
32546	1,900
25965	1,900
28173	1,900
33971	1,899
29059	1,899
34762	1,899
28264	1,899
30223	1,899
30198	1,899
26892	1,898
28642	1,898
28600	1,898

Sum of distance
broken down by
starttime Year
vs. bikeid.

Average
distance
in miles
that a
bike is
ridden

bikeid	start.. 2018
28004	1,897
26672	1,896
30767	1,896
30746	1,896
34408	1,896
32014	1,896
33410	1,896
32219	1,896
28204	1,895
29168	1,895
24866	1,895
28894	1,895
32500	1,894
31536	1,894
31937	1,893
25724	1,892
28751	1,892
27610	1,891
28023	1,891
28744	1,891
28156	1,890
28473	1,890
27240	1,890
33218	1,890
31917	1,890
31588	1,890
32357	1,889
26818	1,889
34749	1,889
32137	1,888
27307	1,888
33754	1,888
31417	1,887
32586	1,887
29811	1,887
33582	1,887
27805	1,887
34075	1,887
33032	1,887

Sum of distance
broken down by
starttime Year
vs. bikeid.

Average distance in miles that a bike is ridden

bikeid	start.. 2018
25144	1,886
33742	1,886
24987	1,886
31595	1,886
29061	1,885
33057	1,885
28734	1,884
33343	1,884
30992	1,883
32713	1,883
26700	1,883
27290	1,883
25995	1,883
33270	1,882
32462	1,882
26542	1,881
26073	1,881
32428	1,881
31487	1,881
26426	1,881
28248	1,881
33297	1,880
34258	1,880
34104	1,880
34105	1,880
27016	1,879
33678	1,879
32982	1,878
26013	1,877
33645	1,877
29367	1,877
30177	1,877
27809	1,877
33421	1,877
33273	1,876
32810	1,876
28994	1,875
32179	1,875
27293	1,875

Sum of distance
broken down by
starttime Year
vs. bikeid.

Average distance in miles that a bike is ridden

bikeid	start.. 2018
31413	1,875
31635	1,874
31519	1,874
34419	1,874
28223	1,874
33931	1,874
29741	1,873
33152	1,873
25746	1,873
27654	1,873
29711	1,873
31058	1,873
27372	1,873
24893	1,873
25084	1,873
32485	1,873
32677	1,872
25931	1,872
28299	1,872
31818	1,872
34201	1,872
27724	1,872
30802	1,871
32824	1,871
28860	1,871
26623	1,871
26867	1,871
33206	1,871
28824	1,871
27666	1,871
28163	1,870
25687	1,869
33275	1,869
32262	1,869
32142	1,868
27380	1,868
32448	1,867
33848	1,867
28976	1,867

Sum of distance
broken down by
starttime Year
vs. bikeid.

Average distance in miles that a bike is ridden

bikeid	start.. 2018
25880	1,867
25403	1,867
26513	1,866
28128	1,866
33166	1,866
25187	1,865
33046	1,865
26494	1,865
28197	1,865
33843	1,865
34670	1,865
34043	1,865
33667	1,865
32788	1,864
26406	1,864
32803	1,864
26648	1,863
25854	1,863
34353	1,863
26847	1,863
30127	1,862
34397	1,862
33747	1,862
27674	1,862
25941	1,861
32258	1,861
30763	1,860
26467	1,860
33082	1,859
17994	1,859
33917	1,859
33884	1,859
34385	1,859
31953	1,858
33059	1,858
26988	1,858
31007	1,857
28432	1,857
29934	1,857

Sum of distance
broken down by
starttime Year
vs. bikeid.

Average distance in miles that a bike is ridden

bikeid	start.. 2018
26011	1,857
33689	1,856
32173	1,856
28150	1,856
32781	1,856
28773	1,856
26058	1,855
32619	1,855
27069	1,855
32853	1,854
25094	1,854
28736	1,854
31430	1,854
32389	1,854
32898	1,853
32208	1,853
30458	1,852
33881	1,852
30880	1,851
34270	1,851
29855	1,851
33251	1,850
32740	1,850
33859	1,850
33311	1,850
33953	1,850
29812	1,850
29784	1,850
34071	1,849
33019	1,849
32235	1,849
27993	1,849
33259	1,849
25406	1,849
26563	1,849
28357	1,848
33044	1,848
34289	1,848
34788	1,848

Sum of distance
broken down by
starttime Year
vs. bikeid.

Average distance in miles that a bike is ridden

bikeid	start.. 2018
34320	1,848
32437	1,848
26331	1,848
33867	1,847
34682	1,847
29743	1,847
33215	1,847
25787	1,847
28319	1,847
33908	1,846
33363	1,846
26487	1,846
32306	1,846
30497	1,846
32745	1,846
28239	1,846
29805	1,845
31397	1,845
28510	1,845
31195	1,845
29432	1,844
26378	1,844
29148	1,844
34356	1,844
34332	1,843
33853	1,843
34175	1,843
33655	1,843
33379	1,843
34125	1,842
30625	1,842
26486	1,842
33969	1,842
31789	1,841
34240	1,841
33782	1,841
25439	1,841
28742	1,841
25869	1,841

Sum of distance
broken down by
starttime Year
vs. bikeid.

Average distance in miles that a bike is ridden

bikeid	start.. 2018
29632	1,841
30381	1,841
34024	1,840
34209	1,840
33398	1,840
25481	1,840
28637	1,840
33601	1,840
31530	1,839
34119	1,838
28847	1,838
27697	1,838
28236	1,838
32901	1,838
25831	1,837
31780	1,837
28525	1,837
29112	1,836
25953	1,836
28202	1,835
32257	1,835
34087	1,835
34020	1,835
32826	1,835
28703	1,835
26057	1,835
27788	1,834
30114	1,834
28725	1,834
31634	1,833
33230	1,833
32905	1,833
26831	1,833
27748	1,833
34768	1,833
34090	1,833
31672	1,832
32825	1,832
32009	1,831

Sum of distance
broken down by
starttime Year
vs. bikeid.

Average distance in miles that a bike is ridden

bikeid	start.. 2018
33865	1,831
28292	1,831
27591	1,831
32526	1,831
34223	1,830
32879	1,830
32157	1,830
34145	1,829
25475	1,829
28130	1,829
33144	1,829
28341	1,828
26565	1,828
27347	1,827
27122	1,827
31950	1,827
33074	1,827
29724	1,827
27998	1,827
28267	1,827
26461	1,827
33837	1,825
33757	1,825
31468	1,824
29324	1,824
25591	1,824
31297	1,823
34229	1,823
32946	1,823
28872	1,822
25922	1,821
34100	1,821
29722	1,821
24884	1,821
31344	1,820
32831	1,820
29182	1,820
33768	1,820
33886	1,820

Sum of distance
broken down by
starttime Year
vs. bikeid.

Average distance in miles that a bike is ridden

bikeid	start.. 2018
29995	1,819
33958	1,819
34233	1,819
30454	1,819
31033	1,819
34102	1,819
31167	1,818
33818	1,818
31650	1,817
25151	1,817
28893	1,816
26606	1,816
33877	1,816
26026	1,816
32945	1,815
27677	1,815
34187	1,815
29804	1,815
25669	1,814
33020	1,814
33298	1,814
32072	1,814
32548	1,813
34226	1,813
34069	1,813
27367	1,813
26923	1,813
33967	1,813
27134	1,812
34068	1,812
29821	1,812
33171	1,812
30271	1,812
29884	1,811
32522	1,811
34296	1,811
28606	1,811
26034	1,811
30523	1,811

Sum of distance
broken down by
starttime Year
vs. bikeid.

Average distance in miles that a bike is ridden

bikeid	start.. 2018
30017	1,810
24953	1,810
29403	1,810
27943	1,810
14629	1,810
28145	1,810
25886	1,809
31330	1,809
34196	1,809
34103	1,809
32870	1,809
28298	1,808
27723	1,808
32515	1,808
34098	1,808
31458	1,807
33918	1,807
27208	1,806
34278	1,806
27741	1,806
24822	1,806
34190	1,805
30949	1,805
34363	1,805
31964	1,805
26364	1,804
26481	1,804
26875	1,804
29710	1,804
27716	1,804
32134	1,804
32941	1,804
28967	1,803
27915	1,803
34313	1,803
30715	1,803
25365	1,803
27425	1,802
34044	1,802

Sum of distance
broken down by
starttime Year
vs. bikeid.

Average distance in miles that a bike is ridden

bikeid	start.. 2018
34264	1,802
32755	1,801
29565	1,801
32348	1,801
27832	1,801
34329	1,801
27938	1,801
26906	1,800
27206	1,799
34094	1,799
28254	1,799
33182	1,799
33236	1,798
17106	1,798
26817	1,798
25280	1,798
32926	1,797
28630	1,797
29871	1,797
33799	1,797
31539	1,797
27861	1,797
28430	1,797
28456	1,797
30241	1,796
28127	1,796
28853	1,796
33786	1,796
28919	1,795
29407	1,795
29325	1,795
27473	1,795
26701	1,794
28979	1,794
32828	1,794
25295	1,794
27070	1,793
29400	1,793
34041	1,793

Sum of distance
broken down by
starttime Year
vs. bikeid.

Average distance in miles that a bike is ridden

bikeid	start.. 2018
28622	1,793
28018	1,793
25752	1,792
25627	1,791
29782	1,791
34042	1,791
34023	1,791
30172	1,791
33973	1,790
28745	1,790
26049	1,789
27195	1,789
18541	1,789
24803	1,789
27003	1,789
27917	1,789
30770	1,789
28826	1,789
26742	1,789
30637	1,788
26490	1,788
29955	1,788
28820	1,787
25531	1,787
33923	1,787
34135	1,787
30463	1,787
34146	1,787
27385	1,787
33320	1,786
24978	1,786
26394	1,786
34275	1,786
25732	1,786
31370	1,786
28842	1,786
34215	1,786
34287	1,785
30001	1,785

Sum of distance
broken down by
starttime Year
vs. bikeid.

Average distance in miles that a bike is ridden

bikeid	start.. 2018
27211	1,785
28304	1,785
33955	1,784
28890	1,784
28284	1,784
28966	1,784
25730	1,783
28668	1,783
34398	1,783
32829	1,783
26830	1,782
27740	1,782
28231	1,782
33847	1,781
25701	1,781
27417	1,781
32925	1,781
28772	1,780
28711	1,780
30179	1,780
33773	1,780
28012	1,780
18745	1,780
25708	1,780
31144	1,780
33798	1,779
29850	1,779
27398	1,779
33003	1,779
34407	1,779
33909	1,779
34228	1,779
25447	1,778
29358	1,778
26937	1,778
28096	1,778
27132	1,778
27907	1,778
27878	1,778

Sum of distance
broken down by
starttime Year
vs. bikeid.

Average
distance
in miles
that a
bike is
ridden

bikeid	start.. 2018
26528	1,778
29076	1,778
27960	1,777
33910	1,777
33978	1,777
31624	1,777
31891	1,777
26569	1,777
29006	1,777
29353	1,776
25972	1,776
28286	1,776
33872	1,776
25800	1,775
26780	1,775
29730	1,775
27920	1,775
27067	1,775
25579	1,775
27804	1,775
27663	1,775
34120	1,775
33974	1,775
34205	1,774
30679	1,774
27361	1,774
30211	1,774
27632	1,773
28561	1,773
26713	1,773
25991	1,773
34260	1,773
32035	1,772
27253	1,772
33795	1,772
27712	1,772
34117	1,772
27865	1,772
29167	1,771

Sum of distance
broken down by
starttime Year
vs. bikeid.

Average distance in miles that a bike is ridden

bikeid	start.. 2018
33891	1,771
27376	1,771
25358	1,771
28616	1,770
30150	1,770
33895	1,770
27502	1,770
28365	1,769
20592	1,769
26855	1,769
25602	1,769
34091	1,768
29310	1,768
33099	1,768
24915	1,768
27402	1,768
33766	1,768
29309	1,768
32897	1,768
29024	1,767
26776	1,767
33664	1,767
26071	1,767
27896	1,767
34361	1,767
26689	1,767
31613	1,767
26398	1,767
34318	1,766
28309	1,766
34291	1,766
27325	1,766
32457	1,766
27097	1,766
30583	1,766
34376	1,766
32464	1,766
25771	1,766
26359	1,765

Sum of distance
broken down by
starttime Year
vs. bikeid.

Average distance in miles that a bike is ridden

bikeid	start.. 2018
27025	1,765
33036	1,765
32308	1,765
24850	1,765
25727	1,764
25551	1,764
26435	1,764
32716	1,764
28194	1,763
26704	1,763
32747	1,763
25464	1,763
26690	1,762
28488	1,762
30838	1,762
18886	1,762
33779	1,762
34712	1,761
26843	1,761
28483	1,761
33739	1,761
26333	1,761
34048	1,761
34085	1,761
27780	1,761
34391	1,761
27834	1,760
34005	1,760
25795	1,760
26805	1,760
30122	1,760
28870	1,760
33807	1,760
28854	1,759
34268	1,759
26471	1,759
26650	1,759
27520	1,758
32022	1,758

Sum of distance
broken down by
starttime Year
vs. bikeid.

Average
distance
in miles
that a
bike is
ridden

bikeid	start.. 2018
28051	1,758
27569	1,758
26621	1,758
27649	1,757
31546	1,757
26639	1,757
33885	1,757
33900	1,757
14673	1,757
28532	1,757
30893	1,756
28986	1,756
33947	1,756
25041	1,755
27895	1,755
27250	1,755
33902	1,755
25461	1,755
25954	1,755
34263	1,754
26390	1,754
31206	1,754
33916	1,754
34868	1,754
32347	1,753
34346	1,753
32579	1,753
29872	1,753
32934	1,753
29718	1,752
33892	1,752
28804	1,752
31061	1,752
34161	1,752
32752	1,752
28196	1,751
33925	1,751
28338	1,751
27063	1,751

Sum of distance
broken down by
starttime Year
vs. bikeid.

Average distance in miles that a bike is ridden

bikeid	start.. 2018
28129	1,751
32183	1,751
31581	1,750
28671	1,750
28771	1,750
25618	1,750
25516	1,750
26644	1,749
25253	1,749
34007	1,749
27541	1,749
27106	1,749
27406	1,749
28911	1,748
33833	1,747
27247	1,747
27560	1,747
33758	1,747
27379	1,747
26027	1,746
25396	1,746
28256	1,746
34295	1,746
28152	1,746
29359	1,746
34017	1,745
28081	1,744
17006	1,744
29326	1,744
30205	1,744
34307	1,744
17282	1,744
33901	1,744
34335	1,744
32728	1,743
34184	1,743
27020	1,743
27611	1,743
30873	1,743

Sum of distance
broken down by
starttime Year
vs. bikeid.

Average
distance
in miles
that a
bike is
ridden

bikeid	start.. 2018
34111	1,743
34412	1,742
26669	1,742
32563	1,742
28838	1,742
33819	1,742
28844	1,742
28948	1,742
27813	1,742
26909	1,742
34066	1,742
34037	1,742
33834	1,742
28518	1,741
29389	1,741
29936	1,741
25955	1,741
29752	1,741
34055	1,740
29320	1,740
28881	1,740
34214	1,739
34308	1,738
32903	1,738
27817	1,738
25006	1,738
28104	1,738
24823	1,738
32573	1,737
18443	1,737
27353	1,736
25576	1,736
33817	1,736
27668	1,736
26681	1,736
34210	1,736
33927	1,736
17351	1,736
31796	1,735

Sum of distance
broken down by
starttime Year
vs. bikeid.

Average distance in miles that a bike is ridden

bikeid	start.. 2018
34347	1,735
26120	1,735
34137	1,735
25442	1,735
33777	1,734
25635	1,734
32653	1,734
34099	1,734
33849	1,734
28247	1,734
33995	1,734
14736	1,733
34386	1,733
28876	1,733
25961	1,733
18594	1,733
27249	1,733
33875	1,733
33140	1,733
34225	1,732
34245	1,732
25285	1,732
25091	1,732
33919	1,731
25712	1,730
34322	1,730
28928	1,730
30701	1,730
27634	1,729
25653	1,729
29921	1,729
34070	1,729
30561	1,729
30993	1,728
34312	1,728
27607	1,728
34222	1,728
33960	1,728
33980	1,728

Sum of distance
broken down by
starttime Year
vs. bikeid.

Average
distance
in miles
that a
bike is
ridden

bikeid	start.. 2018
34261	1,727
25876	1,727
30120	1,727
33783	1,726
33803	1,726
28796	1,726
27889	1,726
28056	1,726
33825	1,726
28768	1,726
27618	1,725
25734	1,725
24957	1,725
33241	1,725
31511	1,725
34680	1,724
33744	1,724
32624	1,724
34156	1,724
26964	1,724
30419	1,724
31362	1,724
25685	1,724
34301	1,723
18447	1,723
25725	1,723
32775	1,723
34021	1,723
28179	1,723
29707	1,723
34106	1,723
34344	1,722
26510	1,722
33897	1,722
27722	1,721
33990	1,720
33765	1,720
34130	1,720
34058	1,720

Sum of distance
broken down by
starttime Year
vs. bikeid.

Average
distance
in miles
that a
bike is
ridden

bikeid	start.. 2018
31797	1,720
33961	1,720
25711	1,719
34217	1,719
31115	1,719
28797	1,719
27121	1,719
28963	1,719
32067	1,718
32484	1,718
34134	1,718
26525	1,718
34395	1,717
25943	1,717
28383	1,717
33816	1,717
32249	1,717
30611	1,717
32475	1,717
28766	1,716
32590	1,715
28210	1,715
29376	1,715
28158	1,715
34393	1,715
33835	1,714
27765	1,714
27909	1,714
27174	1,714
29317	1,714
27959	1,714
34338	1,714
34116	1,714
30152	1,714
26037	1,713
32790	1,713
25147	1,713
32830	1,713
26592	1,713

Sum of distance
broken down by
starttime Year
vs. bikeid.

Average
distance
in miles
that a
bike is
ridden

bikeid	start.. 2018
27142	1,713
27596	1,713
27819	1,713
34402	1,713
28553	1,713
17011	1,713
26594	1,713
27284	1,713
25603	1,712
26747	1,712
28658	1,712
25604	1,712
29055	1,712
24852	1,711
27587	1,711
28297	1,710
26735	1,710
31423	1,710
33810	1,710
26372	1,710
26630	1,710
34081	1,709
25207	1,709
27471	1,709
28078	1,709
25572	1,709
27450	1,708
26991	1,708
29164	1,708
25437	1,708
28839	1,708
29015	1,708
34247	1,707
28643	1,707
28270	1,707
33149	1,707
27749	1,707
29101	1,707
34405	1,707

Sum of distance
broken down by
starttime Year
vs. bikeid.

Average distance in miles that a bike is ridden

bikeid	start.. 2018
25090	1,707
34232	1,706
17255	1,706
34140	1,706
29378	1,706
27786	1,706
34311	1,705
33811	1,705
34089	1,705
28393	1,705
34373	1,705
27194	1,705
27446	1,704
28376	1,704
34163	1,704
26061	1,704
26460	1,704
25697	1,703
24809	1,703
28833	1,702
28227	1,702
30182	1,702
33763	1,702
28061	1,702
33822	1,702
27604	1,702
27433	1,702
27635	1,701
21300	1,701
24856	1,701
28089	1,701
25174	1,701
31352	1,700
27186	1,700
33017	1,699
31390	1,699
33924	1,699
25271	1,699
34112	1,699

Sum of distance
broken down by
starttime Year
vs. bikeid.

Average distance in miles that a bike is ridden

bikeid	start.. 2018
27693	1,699
33752	1,699
28310	1,699
27400	1,698
17559	1,698
27203	1,698
33756	1,698
28908	1,698
33261	1,698
26479	1,698
33989	1,698
27355	1,698
33893	1,698
27577	1,698
29338	1,697
25596	1,697
26415	1,697
28216	1,697
28783	1,697
34379	1,697
29079	1,697
28132	1,697
32729	1,696
29568	1,696
29196	1,695
27703	1,695
29028	1,695
26118	1,695
34302	1,695
29426	1,695
28655	1,695
34047	1,694
34008	1,694
33869	1,694
20618	1,694
14839	1,694
26046	1,694
27230	1,694
28504	1,694

Sum of distance
broken down by
starttime Year
vs. bikeid.

Average distance in miles that a bike is ridden

bikeid	start.. 2018
28582	1,694
34182	1,694
20861	1,694
27440	1,694
32634	1,694
25503	1,693
31617	1,693
28220	1,693
27807	1,693
16232	1,692
28547	1,692
27871	1,692
34290	1,692
33274	1,692
18914	1,692
20335	1,691
34059	1,691
28845	1,691
32058	1,691
32123	1,691
31305	1,691
28855	1,690
27489	1,690
25728	1,690
30330	1,690
30261	1,690
29696	1,690
29022	1,690
25104	1,689
25089	1,689
26462	1,689
34262	1,689
28367	1,689
27369	1,689
25914	1,689
30697	1,689
33966	1,689
32655	1,689
27224	1,688

Sum of distance
broken down by
starttime Year
vs. bikeid.

Average distance in miles that a bike is ridden

bikeid	start.. 2018
30508	1,688
34153	1,688
26582	1,688
34138	1,688
34416	1,688
30210	1,687
29814	1,687
33871	1,686
25646	1,686
28748	1,686
19922	1,685
14627	1,685
34783	1,685
27048	1,685
34001	1,685
30943	1,684
34357	1,684
26497	1,684
26767	1,684
34314	1,684
25846	1,683
34025	1,683
25521	1,683
33824	1,683
28584	1,683
34390	1,683
31017	1,683
33850	1,682
26437	1,682
28454	1,682
34039	1,682
28252	1,682
27374	1,682
27090	1,682
27629	1,682
27912	1,682
33759	1,682
25811	1,682
27657	1,682

Sum of distance
broken down by
starttime Year
vs. bikeid.

Average distance in miles that a bike is ridden

bikeid	start.. 2018
26667	1,681
27927	1,681
34341	1,681
25918	1,681
32671	1,681
28377	1,681
33793	1,680
25784	1,680
28709	1,680
30021	1,680
27139	1,680
25998	1,680
29165	1,679
34401	1,679
25895	1,679
34241	1,679
31141	1,679
32593	1,678
29422	1,678
34750	1,678
34011	1,678
15076	1,678
33445	1,678
25807	1,677
34160	1,677
15286	1,677
31302	1,677
26785	1,677
34286	1,677
25821	1,677
34053	1,677
34028	1,677
26765	1,677
21279	1,676
25010	1,676
29858	1,676
32598	1,676
27273	1,676
26698	1,676

Sum of distance
broken down by
starttime Year
vs. bikeid.

Average distance in miles that a bike is ridden

bikeid	start.. 2018
34283	1,676
27683	1,676
25756	1,676
34018	1,676
27412	1,676
31160	1,675
33264	1,675
34336	1,675
18674	1,674
14886	1,674
32312	1,674
15104	1,674
32203	1,674
33963	1,673
26006	1,672
17914	1,672
32333	1,672
34194	1,672
28161	1,672
33954	1,672
28186	1,672
27225	1,671
25568	1,671
30794	1,671
28273	1,671
32681	1,671
27704	1,671
27637	1,670
34299	1,670
28032	1,670
33771	1,670
17233	1,670
28039	1,669
34178	1,669
33033	1,669
27375	1,669
29695	1,668
34652	1,668
33828	1,668

Sum of distance
broken down by
starttime Year
vs. bikeid.

Average
distance
in miles
that a
bike is
ridden

bikeid	start.. 2018
33945	1,668
34193	1,668
25707	1,668
28758	1,668
33941	1,668
18210	1,668
32093	1,667
28275	1,667
33857	1,667
28580	1,667
34191	1,667
33551	1,667
27407	1,666
30961	1,666
28484	1,666
28899	1,666
20519	1,666
18093	1,666
28067	1,666
27373	1,665
33981	1,665
33006	1,665
34709	1,665
32307	1,665
27521	1,664
28779	1,664
26535	1,664
28182	1,664
29150	1,664
26405	1,664
28490	1,663
25580	1,663
32122	1,663
29070	1,663
34751	1,663
30682	1,662
34033	1,662
33983	1,662
32618	1,662

Sum of distance
broken down by
starttime Year
vs. bikeid.

Average distance in miles that a bike is ridden

bikeid	start.. 2018
34045	1,662
30220	1,662
29067	1,662
34305	1,661
25977	1,661
25261	1,661
32513	1,661
28892	1,661
34086	1,661
34132	1,661
34143	1,661
25570	1,660
27434	1,660
32708	1,660
16665	1,660
25205	1,660
28050	1,660
26763	1,660
26673	1,659
27042	1,659
30749	1,659
31782	1,659
26593	1,659
28941	1,659
34349	1,659
28322	1,659
33968	1,659
15614	1,659
29088	1,659
31002	1,658
25226	1,658
26076	1,658
30129	1,657
34144	1,657
34076	1,657
16781	1,657
33882	1,657
27759	1,657
32722	1,657

Sum of distance
broken down by
starttime Year
vs. bikeid.

Average distance in miles that a bike is ridden

bikeid	start.. 2018
33899	1,657
28110	1,657
27055	1,657
34012	1,656
30626	1,656
34054	1,656
28915	1,656
33998	1,656
26946	1,656
26466	1,656
28155	1,656
34136	1,656
27775	1,656
34074	1,656
25823	1,656
32401	1,656
33774	1,655
32963	1,655
27570	1,655
26709	1,655
32483	1,655
27193	1,655
30737	1,655
25480	1,655
34253	1,655
28075	1,655
33751	1,654
34654	1,654
27901	1,654
25055	1,654
20224	1,654
32545	1,653
29786	1,653
34365	1,653
29425	1,653
27728	1,653
25504	1,653
30094	1,653
28715	1,652

Sum of distance
broken down by
starttime Year
vs. bikeid.

Average distance in miles that a bike is ridden

bikeid	start.. 2018
26476	1,652
33970	1,652
29377	1,652
28989	1,652
27439	1,652
29141	1,652
28099	1,652
32720	1,651
33898	1,651
29110	1,651
25722	1,651
29739	1,651
26063	1,651
25822	1,651
28279	1,651
34109	1,650
27543	1,650
29409	1,650
18143	1,650
32417	1,650
25912	1,649
30296	1,649
30231	1,649
31561	1,649
25760	1,649
28602	1,649
27221	1,649
29420	1,648
28070	1,648
27276	1,648
16174	1,648
27769	1,648
27099	1,648
34165	1,648
30166	1,647
21592	1,647
31243	1,647
28755	1,647
29736	1,647

Sum of distance
broken down by
starttime Year
vs. bikeid.

Average
distance
in miles
that a
bike is
ridden

bikeid	start.. 2018
27266	1,647
18648	1,647
33791	1,647
28493	1,647
28208	1,647
26502	1,646
28102	1,646
33887	1,646
15797	1,645
28019	1,645
34079	1,645
33000	1,645
28405	1,645
28851	1,645
27172	1,645
18631	1,645
28294	1,645
29316	1,645
34337	1,645
32685	1,644
26137	1,644
25879	1,644
27572	1,644
20582	1,644
27414	1,644
33972	1,643
34159	1,643
27617	1,643
33915	1,643
32992	1,643
32190	1,643
31315	1,643
26545	1,643
25391	1,643
27161	1,643
34197	1,642
27158	1,642
15130	1,642
30099	1,642

Sum of distance
broken down by
starttime Year
vs. bikeid.

Average distance in miles that a bike is ridden

bikeid	start.. 2018
32071	1,642
28055	1,642
28788	1,641
26129	1,641
27982	1,641
20331	1,641
28527	1,641
28351	1,641
28537	1,641
31575	1,641
33812	1,640
34009	1,640
33903	1,640
16723	1,640
34695	1,640
27578	1,639
34394	1,639
34083	1,639
27571	1,639
19860	1,639
26446	1,639
34326	1,639
28174	1,638
18063	1,638
29144	1,637
29189	1,637
25385	1,637
34380	1,637
32161	1,637
21547	1,637
25549	1,637
26966	1,637
25619	1,637
33761	1,636
28462	1,636
30482	1,636
34142	1,636
25492	1,636
28339	1,636

Sum of distance
broken down by
starttime Year
vs. bikeid.

Average distance in miles that a bike is ridden

bikeid	start.. 2018
25842	1,636
27487	1,635
34212	1,635
33842	1,635
28765	1,635
29424	1,635
30581	1,635
26428	1,635
31212	1,634
26001	1,634
32395	1,634
32486	1,634
34367	1,634
28366	1,634
26608	1,634
31542	1,634
26662	1,634
26360	1,633
29404	1,633
25159	1,633
27149	1,633
16517	1,633
25370	1,633
28534	1,633
31514	1,633
25493	1,632
33254	1,632
34218	1,631
34651	1,631
31565	1,631
25405	1,631
19470	1,631
19063	1,631
34128	1,631
27721	1,631
28747	1,631
27490	1,631
34154	1,631
34273	1,630

Sum of distance
broken down by
starttime Year
vs. bikeid.

Average
distance
in miles
that a
bike is
ridden

bikeid	start.. 2018
26054	1,630
16474	1,630
17934	1,629
34266	1,629
34766	1,629
32659	1,629
28243	1,629
31338	1,629
33952	1,629
33854	1,628
32833	1,628
22575	1,628
34016	1,628
33785	1,628
27455	1,628
28634	1,628
26620	1,628
32630	1,628
28809	1,627
25165	1,627
28621	1,627
34067	1,627
27037	1,627
15941	1,626
33905	1,626
29411	1,626
34243	1,626
34755	1,626
20753	1,626
34730	1,626
18783	1,626
33406	1,626
24878	1,625
25373	1,625
33929	1,625
28529	1,625
21564	1,625
28140	1,624
32039	1,624

Sum of distance
broken down by
starttime Year
vs. bikeid.

Average distance in miles that a bike is ridden

bikeid	start.. 2018
26079	1,624
27848	1,624
27496	1,624
26999	1,624
24883	1,624
17054	1,624
34052	1,624
25268	1,623
26136	1,623
15485	1,623
24832	1,623
33889	1,622
24892	1,622
34219	1,622
27078	1,622
33813	1,622
31238	1,622
34752	1,621
32636	1,621
27458	1,621
32265	1,621
34129	1,621
32038	1,621
27286	1,621
32086	1,621
28314	1,620
27923	1,620
26107	1,620
29372	1,620
30954	1,620
26879	1,620
29398	1,619
32554	1,619
28663	1,619
25203	1,619
34051	1,619
28293	1,618
29117	1,618
34200	1,618

Sum of distance
broken down by
starttime Year
vs. bikeid.

Average distance in miles that a bike is ridden

bikeid	start.. 2018
32499	1,617
29375	1,617
29410	1,617
28554	1,617
34396	1,617
31438	1,617
27504	1,617
27757	1,616
26811	1,616
28739	1,616
32156	1,616
27949	1,616
25930	1,616
28353	1,616
26886	1,615
20085	1,615
16670	1,615
27776	1,615
24958	1,614
16935	1,614
26570	1,614
34171	1,614
17149	1,613
25768	1,613
25444	1,613
33913	1,613
18720	1,613
26083	1,613
26100	1,613
34035	1,612
27781	1,612
32237	1,612
25793	1,612
28587	1,612
33864	1,612
32768	1,612
26601	1,612
28746	1,612
28066	1,612

Sum of distance
broken down by
starttime Year
vs. bikeid.

Average distance in miles that a bike is ridden

bikeid	start.. 2018
34234	1,611
18824	1,611
34274	1,611
29767	1,611
29081	1,611
27219	1,611
25928	1,611
29816	1,610
27539	1,610
34029	1,610
18065	1,610
19847	1,610
32538	1,610
25867	1,610
33796	1,609
34764	1,609
29133	1,609
17580	1,609
26547	1,609
34269	1,609
33473	1,609
25245	1,609
20724	1,608
30117	1,608
27043	1,608
32109	1,608
33784	1,608
25593	1,608
34139	1,607
20796	1,607
25229	1,607
25449	1,607
29709	1,607
29190	1,607
33934	1,607
26069	1,607
27706	1,607
14650	1,606
18146	1,606

Sum of distance
broken down by
starttime Year
vs. bikeid.

Average distance in miles that a bike is ridden

bikeid	start.. 2018
32231	1,606
26414	1,606
20232	1,606
28968	1,606
27656	1,605
28776	1,605
33252	1,605
28295	1,605
32627	1,605
28000	1,605
28878	1,605
28759	1,605
33976	1,605
33155	1,605
17366	1,605
27165	1,605
33234	1,605
16697	1,605
30479	1,605
15678	1,605
27593	1,604
25164	1,604
25715	1,604
28064	1,604
28644	1,604
20307	1,604
29026	1,604
34656	1,604
30984	1,604
25864	1,603
27411	1,603
26921	1,603
27486	1,603
30890	1,603
28429	1,603
34327	1,603
32707	1,603
32551	1,602
32365	1,602

Sum of distance
broken down by
starttime Year
vs. bikeid.

Average distance in miles that a bike is ridden

bikeid	start.. 2018
26036	1,602
34406	1,602
30507	1,602
19531	1,602
31639	1,602
27095	1,602
33346	1,602
27185	1,602
33838	1,602
28528	1,601
19906	1,601
30622	1,601
17384	1,601
17825	1,601
26358	1,601
30820	1,601
14529	1,601
34166	1,601
26930	1,601
34072	1,601
24818	1,600
28654	1,600
28272	1,600
34127	1,600
18174	1,600
27672	1,600
30093	1,600
29406	1,600
18563	1,600
25758	1,599
28568	1,599
34026	1,599
16078	1,599
25023	1,599
28281	1,599
26983	1,599
25816	1,599
26007	1,599
20904	1,599

Sum of distance
broken down by
starttime Year
vs. bikeid.

Average distance in miles that a bike is ridden

bikeid	start.. 2018
29385	1,599
31932	1,599
34384	1,599
34304	1,599
26635	1,599
31974	1,598
28496	1,598
28433	1,598
20055	1,598
28859	1,598
28013	1,598
27737	1,598
25049	1,598
33764	1,597
25700	1,597
34414	1,597
25584	1,597
31290	1,596
26665	1,596
31273	1,596
18040	1,596
32284	1,596
24942	1,596
33802	1,595
27770	1,595
25541	1,595
28169	1,595
28982	1,595
27803	1,594
34667	1,594
19164	1,594
34206	1,594
34126	1,594
34292	1,594
18175	1,594
28687	1,594
32686	1,594
26077	1,594
26859	1,594

Sum of distance
broken down by
starttime Year
vs. bikeid.

Average distance in miles that a bike is ridden

bikeid	start.. 2018
32633	1,594
34030	1,593
28147	1,593
27187	1,593
27996	1,593
29054	1,593
29693	1,593
28945	1,593
26878	1,592
34032	1,592
17394	1,592
25136	1,592
18498	1,592
29062	1,592
26043	1,591
19127	1,591
29053	1,591
28665	1,591
25194	1,591
25246	1,591
34189	1,591
26441	1,591
28028	1,591
18951	1,591
33755	1,590
26016	1,590
28074	1,589
33914	1,589
27463	1,589
17034	1,589
15943	1,589
20260	1,589
29107	1,589
26443	1,589
15951	1,589
26356	1,589
26950	1,589
25993	1,589
25582	1,589

Sum of distance
broken down by
starttime Year
vs. bikeid.

Average
distance
in miles
that a
bike is
ridden

bikeid	start.. 2018
19088	1,589
25654	1,589
25642	1,589
29704	1,588
28370	1,588
32171	1,588
26782	1,588
32893	1,588
25887	1,588
33618	1,588
33787	1,588
25704	1,588
33938	1,588
28395	1,588
27026	1,587
29102	1,587
26821	1,587
34063	1,587
28249	1,587
27454	1,587
27200	1,587
34031	1,587
21380	1,587
29762	1,586
27436	1,586
28917	1,586
14579	1,586
18411	1,586
32559	1,586
18763	1,586
33846	1,585
28071	1,585
27399	1,585
32110	1,585
26361	1,585
26737	1,585
32100	1,585
34851	1,585
24799	1,585

Sum of distance
broken down by
starttime Year
vs. bikeid.

Average distance in miles that a bike is ridden

bikeid	start.. 2018
28714	1,585
29393	1,585
30757	1,585
21378	1,585
30651	1,584
29723	1,584
28574	1,584
33896	1,584
16126	1,584
26645	1,584
28800	1,584
25680	1,584
28576	1,584
32020	1,583
32102	1,583
25631	1,583
25232	1,583
29870	1,583
21417	1,583
34183	1,583
18249	1,583
25122	1,583
21694	1,583
20325	1,583
25564	1,583
34256	1,583
29720	1,582
25283	1,582
26402	1,582
27898	1,582
28201	1,582
17803	1,582
25208	1,582
17137	1,582
26902	1,582
17411	1,582
25018	1,581
15617	1,581
15656	1,581

Sum of distance
broken down by
starttime Year
vs. bikeid.

Average distance in miles that a bike is ridden

bikeid	start.. 2018
28506	1,581
26064	1,581
19819	1,581
32959	1,580
27645	1,580
27937	1,580
28226	1,580
26440	1,580
32021	1,580
34404	1,579
31896	1,578
27115	1,578
19559	1,578
31022	1,578
15675	1,578
27840	1,578
32460	1,577
20158	1,577
26743	1,577
34078	1,577
26517	1,577
18363	1,577
19998	1,577
27383	1,577
27689	1,577
26055	1,577
24826	1,576
34822	1,576
26619	1,576
17621	1,576
20220	1,576
27426	1,576
33852	1,575
27309	1,575
26948	1,575
33890	1,575
21340	1,575
29118	1,575
31426	1,575

Sum of distance
broken down by
starttime Year
vs. bikeid.

Average distance in miles that a bike is ridden

bikeid	start.. 2018
33805	1,575
25487	1,574
34027	1,574
33767	1,574
18650	1,574
25791	1,574
28692	1,574
31443	1,574
26031	1,574
31899	1,574
21561	1,574
15692	1,573
28326	1,573
25875	1,573
16473	1,573
19785	1,573
29180	1,572
30833	1,572
18771	1,572
33862	1,572
29861	1,572
21464	1,572
28761	1,572
25514	1,572
26612	1,572
34388	1,572
25600	1,572
31387	1,572
14876	1,572
14586	1,572
34387	1,572
33982	1,571
34733	1,571
26850	1,571
30534	1,571
34019	1,571
26760	1,571
33737	1,571
34280	1,571

Sum of distance
broken down by
starttime Year
vs. bikeid.

Average distance in miles that a bike is ridden

bikeid	start.. 2018
28437	1,571
27467	1,570
33870	1,570
24988	1,570
33874	1,570
27017	1,570
18687	1,570
29962	1,570
34176	1,570
33904	1,570
33922	1,569
27727	1,569
28782	1,569
29072	1,569
26761	1,569
27191	1,569
17297	1,569
28884	1,569
33937	1,569
17052	1,569
34698	1,569
26860	1,568
34724	1,568
27469	1,568
26072	1,568
31555	1,568
27262	1,568
34743	1,568
34765	1,567
34097	1,567
34186	1,567
29041	1,567
32617	1,567
27131	1,567
32506	1,566
34655	1,566
25609	1,566
18360	1,566
26670	1,566

Sum of distance
broken down by
starttime Year
vs. bikeid.

Average distance in miles that a bike is ridden

bikeid	start.. 2018
28732	1,566
26438	1,566
26695	1,566
26965	1,565
26791	1,565
28684	1,565
32095	1,565
29146	1,564
26584	1,564
26789	1,564
27829	1,564
34236	1,564
28300	1,564
24965	1,564
27739	1,564
29322	1,564
32623	1,564
25436	1,564
20215	1,564
28971	1,563
33935	1,563
28036	1,563
25171	1,563
15047	1,563
20793	1,563
32585	1,563
30475	1,563
19177	1,563
32481	1,563
27192	1,563
31809	1,562
21666	1,562
28010	1,562
34267	1,562
20235	1,562
16213	1,562
25042	1,562
27394	1,562
33894	1,562

Sum of distance
broken down by
starttime Year
vs. bikeid.

Average distance in miles that a bike is ridden

bikeid	start.. 2018
31612	1,561
26631	1,561
32612	1,561
33070	1,561
18121	1,561
32149	1,561
26796	1,561
34122	1,561
31286	1,561
26384	1,561
34323	1,561
20334	1,560
27428	1,560
27978	1,560
34328	1,560
14884	1,560
26023	1,560
28198	1,560
30299	1,560
29009	1,560
33697	1,560
14798	1,560
25866	1,559
34107	1,559
32327	1,559
26557	1,559
25901	1,559
17409	1,559
34239	1,559
32340	1,559
17651	1,558
34002	1,558
20518	1,557
15491	1,557
26320	1,557
31901	1,557
27866	1,557
34760	1,557
27378	1,557

Sum of distance
broken down by
starttime Year
vs. bikeid.

Average distance in miles that a bike is ridden

bikeid	start.. 2018
25966	1,557
27022	1,556
31393	1,556
17020	1,556
28192	1,556
20012	1,556
20096	1,556
25533	1,556
27679	1,556
34157	1,556
25970	1,555
33308	1,555
34722	1,555
32654	1,555
18574	1,555
34369	1,555
27973	1,555
28727	1,555
30188	1,555
25735	1,555
33832	1,555
18534	1,554
16748	1,554
27111	1,554
19484	1,554
14898	1,554
16435	1,554
29327	1,554
32012	1,554
27555	1,554
29332	1,553
32254	1,553
25797	1,553
21470	1,553
28821	1,553
33794	1,553
34368	1,553
25221	1,553
19655	1,552

Sum of distance
broken down by
starttime Year
vs. bikeid.

Average distance in miles that a bike is ridden

bikeid	start.. 2018
25713	1,552
26835	1,552
34265	1,552
24980	1,552
24943	1,552
29191	1,552
25428	1,552
30519	1,551
33753	1,551
18181	1,551
29416	1,551
33930	1,551
25132	1,551
28491	1,551
15162	1,551
25065	1,551
27828	1,550
18501	1,550
34409	1,550
28085	1,550
32594	1,550
28385	1,550
16927	1,550
28123	1,550
27761	1,549
29413	1,549
27945	1,549
33649	1,549
25960	1,549
34671	1,549
26898	1,549
27941	1,549
28808	1,549
26094	1,548
28803	1,548
19471	1,548
27851	1,548
25305	1,548
28306	1,548

Sum of distance
broken down by
starttime Year
vs. bikeid.

Average distance in miles that a bike is ridden

bikeid	start.. 2018
20082	1,548
25110	1,548
17465	1,548
27777	1,548
28624	1,548
26482	1,548
32255	1,548
18409	1,548
28373	1,547
31170	1,547
28396	1,547
16136	1,547
27064	1,546
28589	1,546
25269	1,546
21458	1,546
17999	1,546
28977	1,546
18345	1,546
26411	1,546
26888	1,546
32678	1,546
33762	1,546
32376	1,546
14778	1,545
34802	1,545
20731	1,545
30666	1,545
34174	1,545
33993	1,545
28229	1,545
28485	1,545
27837	1,544
25076	1,544
29370	1,544
19200	1,544
24867	1,543
34374	1,543
34350	1,543

Sum of distance
broken down by
starttime Year
vs. bikeid.

Average distance in miles that a bike is ridden

bikeid	start.. 2018
15258	1,543
27900	1,542
29791	1,542
29397	1,542
34279	1,542
32366	1,542
17497	1,542
33809	1,542
27686	1,542
26904	1,542
21479	1,542
28079	1,542
16686	1,541
32965	1,541
32469	1,541
30977	1,541
28843	1,541
27882	1,541
30744	1,541
16137	1,541
26822	1,541
33746	1,541
34192	1,541
18977	1,541
25581	1,541
19550	1,540
29046	1,540
34707	1,540
16320	1,540
26638	1,540
28394	1,540
25345	1,540
28677	1,540
25605	1,539
26093	1,539
32495	1,539
32028	1,539
31464	1,539
34351	1,539

Sum of distance
broken down by
starttime Year
vs. bikeid.

Average
distance
in miles
that a
bike is
ridden

bikeid	start.. 2018
28417	1,538
32529	1,538
26715	1,538
28720	1,538
17478	1,538
25844	1,538
27910	1,538
30842	1,537
31962	1,537
27523	1,537
31215	1,537
24846	1,536
24902	1,536
33911	1,536
18314	1,536
33304	1,536
28763	1,536
27423	1,535
19186	1,535
21675	1,535
25201	1,535
20877	1,535
29331	1,535
26032	1,535
31317	1,535
25036	1,535
25834	1,535
32534	1,535
19247	1,535
16742	1,534
26104	1,534
34221	1,534
33977	1,534
27826	1,534
14900	1,534
16900	1,534
33964	1,534
27904	1,534
28107	1,534

Sum of distance
broken down by
starttime Year
vs. bikeid.

Average
distance
in miles
that a
bike is
ridden

bikeid	start.. 2018
32536	1,533
25425	1,533
34756	1,533
16204	1,533
34084	1,533
21130	1,533
28513	1,533
27103	1,533
27821	1,533
28176	1,533
16030	1,533
26716	1,532
19539	1,532
16595	1,532
17229	1,532
27495	1,532
33615	1,532
32661	1,531
20537	1,531
25260	1,531
24956	1,531
20131	1,531
26004	1,531
33124	1,530
26736	1,530
25753	1,530
17904	1,530
15082	1,529
32664	1,529
28575	1,529
28425	1,529
33957	1,529
27708	1,529
19209	1,529
17402	1,528
16851	1,528
27066	1,528
19556	1,528
25312	1,528

Sum of distance
broken down by
starttime Year
vs. bikeid.

Average
distance
in miles
that a
bike is
ridden

bikeid	start.. 2018
15570	1,528
27303	1,528
25662	1,528
24790	1,528
26933	1,528
32531	1,528
33203	1,527
25978	1,527
28807	1,527
33197	1,527
25737	1,527
24985	1,527
25520	1,527
34791	1,526
29381	1,526
32397	1,526
27382	1,526
25466	1,526
30881	1,526
25416	1,526
17991	1,526
24873	1,526
14626	1,525
16788	1,525
25061	1,525
26498	1,525
25421	1,525
21339	1,525
27213	1,524
33561	1,524
27984	1,524
15263	1,524
15931	1,524
27566	1,524
15743	1,523
27752	1,523
25359	1,523
16310	1,523
28080	1,523

Sum of distance
broken down by
starttime Year
vs. bikeid.

Average
distance
in miles
that a
bike is
ridden

bikeid	start.. 2018
28347	1,523
31505	1,522
25558	1,522
28060	1,522
28901	1,522
26885	1,522
25929	1,522
27880	1,522
25298	1,522
25408	1,522
26576	1,521
32518	1,521
25130	1,521
27301	1,521
27852	1,521
17776	1,521
26387	1,521
20190	1,521
27844	1,521
19775	1,520
26021	1,520
26842	1,520
28188	1,520
18628	1,519
28037	1,519
29558	1,519
31516	1,519
34776	1,519
28183	1,519
29043	1,519
25209	1,519
19542	1,518
25455	1,518
19016	1,518
27371	1,518
20542	1,518
30564	1,518
14541	1,518
20602	1,517

Sum of distance
broken down by
starttime Year
vs. bikeid.

Average
distance
in miles
that a
bike is
ridden

bikeid	start.. 2018
32702	1,517
32164	1,517
20123	1,517
26577	1,517
25569	1,517
20557	1,517
25578	1,516
25720	1,516
28694	1,516
15405	1,516
25794	1,516
16924	1,516
15634	1,516
28120	1,516
28885	1,516
25621	1,516
24862	1,516
26556	1,515
31276	1,515
28222	1,515
25430	1,515
27814	1,515
26340	1,515
20648	1,515
16201	1,515
25626	1,515
24853	1,514
25860	1,514
29683	1,514
34303	1,514
25981	1,514
20329	1,514
16119	1,514
28313	1,514
34713	1,513
18775	1,513
21504	1,513
17947	1,513
29895	1,513

Sum of distance
broken down by
starttime Year
vs. bikeid.

Average
distance
in miles
that a
bike is
ridden

bikeid	start.. 2018
28076	1,513
28414	1,513
16405	1,513
17323	1,513
29961	1,513
25736	1,513
33770	1,513
25532	1,513
25683	1,513
19157	1,512
26515	1,512
31164	1,512
28392	1,512
27971	1,512
34418	1,512
28219	1,512
21654	1,512
34375	1,512
18292	1,512
29143	1,511
32851	1,511
34006	1,511
33856	1,511
17362	1,511
29335	1,511
31990	1,511
15529	1,511
26421	1,510
27936	1,510
33372	1,510
16456	1,510
27874	1,510
16091	1,510
25508	1,510
33790	1,510
32419	1,509
28262	1,509
33558	1,509
14710	1,509

Sum of distance
broken down by
starttime Year
vs. bikeid.

Average
distance
in miles
that a
bike is
ridden

bikeid	start.. 2018
17718	1,509
27153	1,509
25608	1,509
26575	1,509
32177	1,509
15747	1,509
27493	1,509
26581	1,509
18035	1,509
17969	1,509
33985	1,508
16033	1,508
32200	1,508
26684	1,508
26807	1,508
27778	1,508
20783	1,508
24825	1,507
34415	1,507
20140	1,507
31377	1,507
33205	1,507
27661	1,507
34118	1,507
16444	1,507
30669	1,507
26101	1,507
34281	1,507
29954	1,507
28792	1,507
17867	1,506
27713	1,506
21259	1,506
28406	1,506
19013	1,506
16716	1,506
26696	1,505
33748	1,505
18700	1,505

Sum of distance
broken down by
starttime Year
vs. bikeid.

Average
distance
in miles
that a
bike is
ridden

bikeid	start.. 2018
17729	1,505
34696	1,505
27109	1,505
18369	1,505
14878	1,505
28224	1,505
30041	1,505
32083	1,505
33979	1,505
25710	1,504
20802	1,504
28087	1,504
26851	1,504
26585	1,504
34093	1,503
21529	1,503
21412	1,503
31489	1,503
20662	1,503
26642	1,503
28093	1,503
25789	1,503
16318	1,502
18836	1,502
28640	1,502
25005	1,502
33868	1,502
28947	1,502
20174	1,502
19602	1,502
26957	1,502
21158	1,502
14737	1,502
26973	1,501
28287	1,501
34077	1,501
21015	1,501
26839	1,501
32000	1,501

Sum of distance
broken down by
starttime Year
vs. bikeid.

Average distance in miles that a bike is ridden

bikeid	start.. 2018
26901	1,501
17439	1,501
15648	1,501
31517	1,501
31786	1,501
27954	1,501
32229	1,501
26496	1,500
19369	1,500
29086	1,500
34177	1,500
19954	1,500
18328	1,500
30076	1,500
31623	1,500
26810	1,499
18882	1,499
16378	1,499
17831	1,499
34167	1,499
19562	1,499
28389	1,499
25413	1,499
30832	1,499
20206	1,499
21419	1,498
29159	1,498
17214	1,498
31619	1,498
27442	1,498
16813	1,498
28178	1,498
15172	1,498
31040	1,497
21568	1,497
26370	1,497
33283	1,497
28364	1,497
15965	1,497

Sum of distance
broken down by
starttime Year
vs. bikeid.

Average distance in miles that a bike is ridden

bikeid	start.. 2018
31231	1,497
27074	1,497
20816	1,497
27729	1,497
24950	1,497
18129	1,497
16074	1,496
26319	1,496
24933	1,496
25515	1,496
26932	1,496
28625	1,496
31626	1,495
21523	1,495
21440	1,495
18530	1,495
33338	1,495
24357	1,495
27461	1,495
26643	1,495
15293	1,495
27167	1,495
32117	1,495
33775	1,495
25543	1,495
25741	1,494
28700	1,494
32459	1,494
16957	1,494
20827	1,494
17844	1,494
25664	1,493
31442	1,493
20695	1,493
26511	1,493
17795	1,493
16882	1,493
16149	1,493
18905	1,493

Sum of distance
broken down by
starttime Year
vs. bikeid.

Average distance in miles that a bike is ridden

bikeid	start.. 2018
29981	1,493
18688	1,493
31958	1,492
24813	1,492
15441	1,492
14808	1,492
26393	1,492
18660	1,492
26108	1,492
34377	1,492
20065	1,492
31951	1,492
16755	1,492
26925	1,492
31895	1,491
27956	1,491
30652	1,491
28743	1,491
34180	1,491
25478	1,491
19726	1,491
34049	1,491
25088	1,491
20882	1,491
27969	1,491
31355	1,491
20915	1,491
33926	1,491
24793	1,491
24847	1,490
26518	1,490
29192	1,490
32334	1,490
27179	1,490
25739	1,490
34294	1,490
19716	1,490
32693	1,490
34095	1,490

Sum of distance
broken down by
starttime Year
vs. bikeid.

Average distance in miles that a bike is ridden

bikeid	start.. 2018
18325	1,490
26706	1,489
16839	1,489
32425	1,489
33022	1,489
34372	1,489
19124	1,489
27299	1,488
25983	1,488
26722	1,488
27223	1,488
27847	1,488
29717	1,488
27867	1,488
27612	1,488
25472	1,488
14740	1,488
15145	1,487
26917	1,487
16442	1,487
30643	1,487
26732	1,487
27808	1,487
30452	1,487
25813	1,487
25325	1,487
28024	1,486
19945	1,486
31102	1,486
24911	1,486
31039	1,486
17975	1,486
16355	1,486
19358	1,486
28114	1,486
18190	1,486
28321	1,485
31656	1,485
18021	1,485

Sum of distance
broken down by
starttime Year
vs. bikeid.

Average distance in miles that a bike is ridden

bikeid	start.. 2018
26433	1,485
18375	1,485
29181	1,485
27836	1,484
31851	1,484
27564	1,484
17088	1,484
15138	1,484
17493	1,484
28266	1,484
33962	1,484
18558	1,483
14553	1,483
21205	1,483
25583	1,483
27583	1,483
27447	1,483
19368	1,482
31176	1,482
25997	1,482
18188	1,482
29714	1,482
32386	1,482
31100	1,482
33829	1,482
25949	1,482
18488	1,482
25327	1,481
19905	1,481
25040	1,481
15083	1,481
16046	1,481
20330	1,481
19653	1,481
14873	1,481
25661	1,480
25982	1,480
16382	1,480
19138	1,480

Sum of distance
broken down by
starttime Year
vs. bikeid.

Average distance in miles that a bike is ridden

bikeid	start.. 2018
27720	1,480
19040	1,480
26427	1,480
21177	1,480
24876	1,480
17597	1,480
21215	1,480
31083	1,479
25019	1,479
27212	1,479
21157	1,479
16403	1,479
21268	1,479
17068	1,478
15097	1,478
27140	1,478
27199	1,478
20355	1,478
32326	1,478
18566	1,478
28596	1,478
21149	1,478
29911	1,478
19508	1,478
27738	1,478
28073	1,477
14768	1,477
25552	1,477
28352	1,477
18026	1,477
27846	1,477
20878	1,477
34679	1,477
28985	1,477
34022	1,477
26944	1,477
27218	1,477
25775	1,476
20080	1,476

Sum of distance
broken down by
starttime Year
vs. bikeid.

Average
distance
in miles
that a
bike is
ridden

bikeid	start.. 2018
28563	1,476
20848	1,476
32528	1,476
33412	1,476
26602	1,476
25105	1,476
34181	1,476
21281	1,476
19678	1,476
25037	1,475
28159	1,475
25134	1,475
21689	1,475
17000	1,475
15872	1,475
34188	1,475
17912	1,475
27441	1,475
27647	1,475
27462	1,475
26042	1,475
18772	1,475
24997	1,475
21301	1,474
15487	1,474
25840	1,474
27719	1,474
26993	1,474
16130	1,474
33851	1,474
20710	1,474
31299	1,474
34381	1,474
21269	1,474
16515	1,474
17306	1,474
28356	1,473
33661	1,473
15549	1,473

Sum of distance
broken down by
starttime Year
vs. bikeid.

Average
distance
in miles
that a
bike is
ridden

bikeid	start.. 2018
25324	1,473
27582	1,473
21809	1,473
21278	1,473
34249	1,473
21698	1,473
28550	1,472
25230	1,472
21426	1,472
33749	1,472
20756	1,472
17265	1,472
25001	1,471
28695	1,471
25820	1,471
32328	1,471
30336	1,471
25693	1,471
28375	1,470
28165	1,470
20570	1,470
18609	1,470
17218	1,470
16576	1,470
19535	1,470
15690	1,470
19117	1,470
15304	1,470
18260	1,469
20113	1,469
16569	1,469
25763	1,469
28200	1,469
33738	1,469
26084	1,469
31578	1,468
25098	1,468
18606	1,468
21303	1,468

Sum of distance
broken down by
starttime Year
vs. bikeid.

Average distance in miles that a bike is ridden

bikeid	start.. 2018
27602	1,468
31084	1,468
29097	1,468
29563	1,468
34155	1,468
28125	1,468
26784	1,468
34681	1,468
27137	1,468
25160	1,468
17666	1,467
21179	1,467
21713	1,467
18702	1,467
27267	1,467
21091	1,467
20533	1,467
21124	1,467
28980	1,467
25546	1,467
28512	1,467
18433	1,467
20324	1,467
29187	1,467
15457	1,466
32270	1,466
17736	1,466
29171	1,466
15873	1,466
15460	1,466
32421	1,466
17363	1,466
28111	1,466
29178	1,466
32600	1,466
21574	1,466
25020	1,466
28886	1,466
24982	1,465

Sum of distance
broken down by
starttime Year
vs. bikeid.

Average distance in miles that a bike is ridden

bikeid	start.. 2018
34080	1,465
19759	1,465
14705	1,465
29364	1,465
31031	1,465
29023	1,465
26941	1,465
25975	1,465
16871	1,465
28673	1,465
28479	1,465
21640	1,465
25764	1,465
26373	1,464
34660	1,464
26130	1,464
20869	1,464
15839	1,464
25825	1,464
16619	1,463
19445	1,463
25064	1,463
19749	1,463
29185	1,463
29057	1,463
21510	1,463
33194	1,463
32525	1,463
27669	1,463
16535	1,463
34330	1,463
15224	1,463
15390	1,462
34114	1,462
20305	1,462
31574	1,462
27553	1,462
17293	1,462
28834	1,462

Sum of distance
broken down by
starttime Year
vs. bikeid.

Average distance in miles that a bike is ridden

bikeid	start.. 2018
29337	1,462
27519	1,462
18723	1,461
18697	1,461
28819	1,461
19440	1,461
25565	1,461
18126	1,461
20598	1,461
16842	1,461
20828	1,461
19993	1,461
31202	1,461
27497	1,461
31395	1,460
28559	1,460
26082	1,460
21632	1,460
31156	1,460
28126	1,460
17916	1,460
33545	1,460
29156	1,460
26477	1,460
26018	1,460
26989	1,460
19426	1,460
16993	1,459
20698	1,459
25980	1,459
15432	1,459
28199	1,459
15269	1,459
15718	1,459
29399	1,459
18956	1,459
28959	1,459
28212	1,459
31199	1,459

Sum of distance
broken down by
starttime Year
vs. bikeid.

Average distance in miles that a bike is ridden

bikeid	start.. 2018
33933	1,459
16340	1,459
28552	1,458
20966	1,458
25424	1,458
20645	1,458
27652	1,458
29384	1,458
28265	1,458
33949	1,458
21467	1,458
19944	1,458
17114	1,458
32131	1,458
21414	1,458
21671	1,458
31292	1,458
28675	1,458
33839	1,457
28697	1,457
33827	1,457
16998	1,457
27890	1,457
19910	1,457
19804	1,457
34734	1,457
25179	1,457
27075	1,457
29092	1,457
25113	1,456
27226	1,456
26773	1,456
18553	1,456
27919	1,456
17847	1,456
34255	1,456
21252	1,455
27554	1,455
16287	1,455

Sum of distance
broken down by
starttime Year
vs. bikeid.

Average distance in miles that a bike is ridden

bikeid	start.. 2018
27201	1,455
15462	1,455
27364	1,455
26740	1,455
28014	1,455
31856	1,455
34800	1,455
31038	1,455
27891	1,455
21227	1,455
19579	1,455
28006	1,455
15970	1,455
21193	1,455
14582	1,455
27630	1,455
27305	1,455
25031	1,455
27968	1,455
17476	1,455
29155	1,455
28995	1,455
18496	1,455
20660	1,454
15489	1,454
33883	1,454
28350	1,454
31080	1,454
21410	1,454
18811	1,454
16992	1,454
21644	1,454
30281	1,454
34285	1,454
28112	1,454
34789	1,454
26376	1,454
32015	1,453
25139	1,453

Sum of distance
broken down by
starttime Year
vs. bikeid.

Average distance in miles that a bike is ridden

bikeid	start.. 2018
20316	1,453
18875	1,453
34096	1,453
27643	1,453
21257	1,453
14807	1,453
27359	1,453
28046	1,453
17958	1,453
15983	1,453
21221	1,452
29137	1,452
19017	1,452
34315	1,452
34038	1,452
14838	1,452
17421	1,452
34355	1,451
18266	1,451
18273	1,451
26056	1,451
27015	1,451
27357	1,451
26366	1,451
18624	1,451
15777	1,451
32178	1,451
28991	1,450
28391	1,450
25855	1,450
21486	1,450
27806	1,450
19069	1,450
25804	1,450
15000	1,449
26003	1,449
28722	1,449
32952	1,449
29128	1,449

Sum of distance
broken down by
starttime Year
vs. bikeid.

Average distance in miles that a bike is ridden

bikeid	start.. 2018
34272	1,449
27313	1,449
21280	1,449
28913	1,449
29003	1,449
15312	1,448
28961	1,448
28008	1,448
33936	1,448
15802	1,448
26786	1,448
32886	1,448
15749	1,447
27102	1,447
34259	1,447
20189	1,447
26968	1,447
28215	1,447
19615	1,447
19242	1,447
29901	1,446
15249	1,446
25911	1,446
17024	1,446
33750	1,446
18299	1,446
26707	1,446
26074	1,446
19715	1,446
21013	1,446
29056	1,446
15066	1,446
26723	1,446
15847	1,446
31500	1,446
16051	1,445
27527	1,445
17395	1,445
32005	1,445

Sum of distance
broken down by
starttime Year
vs. bikeid.

Average distance in miles that a bike is ridden

bikeid	start.. 2018
29360	1,445
28837	1,445
18490	1,445
30437	1,445
16578	1,445
19325	1,445
27163	1,445
28005	1,444
19496	1,444
32287	1,444
31016	1,444
27280	1,444
21709	1,444
15853	1,444
31429	1,444
24865	1,444
29890	1,444
19417	1,444
25675	1,444
33666	1,444
28865	1,443
18695	1,443
34073	1,443
16237	1,443
25917	1,443
25190	1,443
15167	1,443
28701	1,443
16488	1,443
25534	1,443
14926	1,443
27590	1,442
26781	1,442
31070	1,442
34224	1,442
30938	1,442
20765	1,442
14714	1,442
31838	1,442

Sum of distance
broken down by
starttime Year
vs. bikeid.

Average distance in miles that a bike is ridden

bikeid	start.. 2018
15859	1,442
31554	1,442
17675	1,442
30628	1,442
19698	1,442
33946	1,442
21693	1,442
25623	1,442
24992	1,442
20587	1,441
20216	1,441
26343	1,441
26719	1,441
20233	1,441
18253	1,441
25963	1,441
31701	1,441
26926	1,441
25477	1,441
26374	1,441
28648	1,441
15691	1,441
25362	1,441
16808	1,441
24919	1,441
19725	1,440
16540	1,440
19263	1,440
26774	1,440
31419	1,440
28670	1,440
28564	1,440
16545	1,440
32605	1,440
19290	1,440
28007	1,440
32213	1,439
32480	1,439
15499	1,439

Sum of distance
broken down by
starttime Year
vs. bikeid.

Average distance in miles that a bike is ridden

bikeid	start.. 2018
16761	1,439
20764	1,439
27269	1,439
31463	1,439
27006	1,439
15846	1,439
27615	1,439
26691	1,439
17768	1,439
28549	1,439
31794	1,438
16934	1,438
31382	1,438
33069	1,438
34169	1,438
31431	1,438
25559	1,438
25204	1,438
24841	1,438
20005	1,438
18357	1,438
21298	1,438
15385	1,437
25947	1,437
27005	1,437
21160	1,437
19699	1,437
28143	1,437
25470	1,437
27279	1,437
28238	1,437
16848	1,437
27298	1,437
25360	1,436
18907	1,436
15554	1,436
20888	1,436
17723	1,436
17957	1,436

Sum of distance
broken down by
starttime Year
vs. bikeid.

Average
distance
in miles
that a
bike is
ridden

bikeid	start.. 2018
30862	1,436
28072	1,436
15079	1,436
26349	1,436
34410	1,436
34151	1,436
28213	1,436
29922	1,436
34358	1,435
19624	1,435
19020	1,435
20196	1,435
14641	1,435
17389	1,435
30644	1,435
15190	1,435
27685	1,435
27197	1,434
25573	1,434
16571	1,434
21409	1,434
17746	1,434
21679	1,434
30987	1,434
27698	1,434
31153	1,434
28953	1,434
25223	1,434
27032	1,433
15025	1,433
27263	1,433
28635	1,433
25227	1,433
28990	1,433
16901	1,433
25909	1,433
20240	1,433
19648	1,433
27464	1,433

Sum of distance
broken down by
starttime Year
vs. bikeid.

Average
distance
in miles
that a
bike is
ridden

bikeid	start.. 2018
18899	1,432
32542	1,432
25663	1,432
15896	1,432
21399	1,432
21173	1,432
18283	1,432
25924	1,432
19135	1,432
28683	1,432
29029	1,432
19675	1,432
26400	1,432
21287	1,432
20953	1,431
28632	1,431
15976	1,431
25111	1,431
19979	1,431
17745	1,431
27190	1,431
26905	1,431
30602	1,431
25402	1,431
26703	1,431
28706	1,431
27231	1,430
16246	1,430
31444	1,430
18165	1,430
29348	1,430
16613	1,430
26809	1,430
28280	1,430
17902	1,430
31132	1,430
28022	1,430
15821	1,429
29014	1,429

Sum of distance
broken down by
starttime Year
vs. bikeid.

Average distance in miles that a bike is ridden

bikeid	start.. 2018
25168	1,429
31479	1,429
21710	1,429
29357	1,429
19233	1,429
27795	1,429
26961	1,428
24940	1,428
29078	1,428
20531	1,428
19598	1,428
15486	1,428
28680	1,428
15064	1,427
18218	1,427
25919	1,427
28142	1,427
19220	1,427
26407	1,427
14628	1,427
30845	1,427
28944	1,427
17573	1,426
27120	1,426
28374	1,426
28981	1,426
17164	1,426
26724	1,426
32733	1,426
34147	1,426
27168	1,426
32923	1,426
33631	1,426
18404	1,426
28026	1,425
27297	1,425
15334	1,425
17936	1,425
25585	1,425

Sum of distance
broken down by
starttime Year
vs. bikeid.

Average
distance
in miles
that a
bike is
ridden

bikeid	start.. 2018
34235	1,425
18250	1,425
17929	1,425
27699	1,425
27692	1,425
20862	1,424
21342	1,424
26092	1,424
34317	1,424
26970	1,424
18668	1,424
18365	1,424
15990	1,424
28912	1,424
32378	1,424
27452	1,423
25395	1,423
26787	1,423
33530	1,423
28487	1,423
21757	1,423
18200	1,423
25733	1,423
16440	1,422
27292	1,422
18405	1,422
26105	1,422
16942	1,422
15392	1,422
30530	1,422
34362	1,422
26900	1,422
28464	1,422
17955	1,422
34848	1,421
16389	1,421
26952	1,421
18957	1,421
25996	1,421

Sum of distance
broken down by
starttime Year
vs. bikeid.

Average distance in miles that a bike is ridden

bikeid	start.. 2018
25554	1,421
26506	1,421
25243	1,421
16529	1,421
17224	1,421
18429	1,421
17145	1,421
20126	1,421
16537	1,421
18140	1,421
20652	1,420
18995	1,420
27746	1,420
27242	1,420
28996	1,420
33808	1,420
14683	1,420
18740	1,420
29684	1,420
21334	1,420
26686	1,420
29822	1,419
27415	1,419
21256	1,419
18867	1,419
21439	1,419
33821	1,419
29085	1,419
15014	1,419
19494	1,419
20978	1,419
15212	1,419
17026	1,418
28240	1,418
31644	1,418
27824	1,418
27390	1,418
28503	1,418
15158	1,418

Sum of distance
broken down by
starttime Year
vs. bikeid.

Average distance in miles that a bike is ridden

bikeid	start.. 2018
15251	1,418
15533	1,418
15899	1,418
29001	1,418
15734	1,418
14782	1,417
19958	1,417
28784	1,417
19450	1,417
27573	1,417
27358	1,417
24800	1,417
34057	1,417
16485	1,417
34354	1,417
29334	1,417
28873	1,417
25645	1,417
28090	1,417
16471	1,417
29013	1,417
18311	1,416
28137	1,416
31270	1,416
15566	1,416
25490	1,416
27916	1,416
18658	1,416
32240	1,416
26861	1,416
15889	1,416
33912	1,415
30499	1,415
21065	1,415
28303	1,415
25926	1,415
21135	1,415
18326	1,415
28408	1,414

Sum of distance
broken down by
starttime Year
vs. bikeid.

Average distance in miles that a bike is ridden

bikeid	start.. 2018
29794	1,414
14943	1,414
17553	1,414
25874	1,414
15321	1,414
28498	1,414
25248	1,414
29339	1,414
17320	1,414
32250	1,413
34010	1,413
29799	1,413
30196	1,413
27991	1,413
28702	1,413
34366	1,413
16351	1,413
25382	1,413
18670	1,413
26342	1,413
21152	1,413
32656	1,413
28033	1,413
27278	1,413
25691	1,413
17380	1,412
26871	1,412
29010	1,412
20197	1,412
21362	1,412
27869	1,412
30774	1,412
27951	1,412
18901	1,412
27987	1,412
27585	1,412
17212	1,411
28685	1,411
16060	1,411

Sum of distance
broken down by
starttime Year
vs. bikeid.

Average distance in miles that a bike is ridden

bikeid	start.. 2018
27603	1,411
26605	1,411
17804	1,411
31082	1,411
27870	1,411
30238	1,411
21121	1,411
26869	1,411
20636	1,411
18636	1,411
27432	1,411
27300	1,410
29183	1,410
18312	1,410
14766	1,410
16436	1,410
28106	1,410
28413	1,410
14665	1,410
25351	1,410
30741	1,409
29095	1,409
28094	1,409
30865	1,409
19418	1,409
18854	1,409
21563	1,409
30965	1,409
25315	1,409
19096	1,409
18364	1,409
19915	1,409
16370	1,408
20792	1,408
28517	1,408
31638	1,408
21228	1,408
21950	1,408
29175	1,408

Sum of distance
broken down by
starttime Year
vs. bikeid.

Average distance in miles that a bike is ridden

bikeid	start.. 2018
20940	1,408
19773	1,408
27970	1,408
25357	1,408
26145	1,407
26752	1,407
28399	1,407
34582	1,407
18385	1,407
27533	1,407
28836	1,407
25095	1,407
16505	1,407
25925	1,407
21216	1,407
20242	1,407
21043	1,407
21402	1,407
26804	1,407
26984	1,406
19223	1,406
19534	1,406
20583	1,406
14877	1,406
18458	1,406
26819	1,406
25414	1,406
27524	1,406
15087	1,405
26552	1,405
25956	1,405
27210	1,405
27997	1,405
19196	1,405
18394	1,405
28333	1,405
20308	1,405
15770	1,405
15890	1,404

Sum of distance
broken down by
starttime Year
vs. bikeid.

Average distance in miles that a bike is ridden

bikeid	start.. 2018
25233	1,404
24914	1,404
17009	1,404
19059	1,404
19347	1,404
27118	1,404
33390	1,404
27418	1,404
34014	1,404
17703	1,404
27753	1,404
27678	1,403
26864	1,403
27235	1,403
31402	1,403
30560	1,403
21310	1,403
28230	1,403
29402	1,403
31564	1,403
15618	1,402
28639	1,402
25060	1,402
17444	1,402
29000	1,402
28689	1,402
20564	1,402
14988	1,402
15236	1,402
28774	1,402
28938	1,402
14537	1,402
27035	1,402
29698	1,401
28100	1,401
29323	1,401
33999	1,401
27792	1,401
20037	1,401

Sum of distance
broken down by
starttime Year
vs. bikeid.

Average distance in miles that a bike is ridden

bikeid	start.. 2018
25540	1,401
34746	1,401
28042	1,401
15557	1,401
26956	1,400
29166	1,400
19052	1,400
28217	1,400
24989	1,400
25317	1,400
17456	1,400
18598	1,400
18949	1,400
21366	1,400
26841	1,400
28049	1,400
26099	1,400
26353	1,400
26914	1,400
27188	1,400
24986	1,399
16489	1,399
33855	1,399
32566	1,399
29313	1,399
34149	1,399
24967	1,399
33991	1,399
27536	1,398
16021	1,398
28361	1,398
15782	1,398
18543	1,398
28349	1,398
19342	1,398
25652	1,398
28548	1,398
17083	1,398
28255	1,398

Sum of distance
broken down by
starttime Year
vs. bikeid.

Average
distance
in miles
that a
bike is
ridden

bikeid	start.. 2018
16307	1,398
19568	1,398
17859	1,398
29142	1,398
28153	1,398
18160	1,398
31857	1,397
34158	1,397
27178	1,397
27767	1,397
28412	1,397
26087	1,397
26409	1,397
14979	1,397
19635	1,397
21067	1,397
29033	1,397
14587	1,397
17606	1,397
18088	1,397
19050	1,397
17315	1,397
18390	1,397
32073	1,397
29428	1,396
20704	1,396
27295	1,396
25034	1,396
18996	1,396
18502	1,396
24829	1,396
16394	1,396
27480	1,395
19650	1,395
18384	1,395
28330	1,395
17720	1,395
15170	1,395
32403	1,395

Sum of distance
broken down by
starttime Year
vs. bikeid.

Average distance in miles that a bike is ridden

bikeid	start.. 2018
31283	1,395
33574	1,395
34321	1,395
16329	1,395
15348	1,395
33358	1,395
19691	1,395
19891	1,394
17601	1,394
27624	1,394
26048	1,394
26893	1,394
26062	1,394
28500	1,394
19573	1,394
29343	1,394
14804	1,394
19787	1,394
20988	1,394
30332	1,394
29065	1,394
16769	1,394
26977	1,393
26122	1,393
19095	1,393
30544	1,393
20601	1,393
28866	1,393
28916	1,393
16125	1,393
18796	1,393
28832	1,393
33354	1,393
16466	1,393
25162	1,393
19281	1,393
21370	1,393
29162	1,393
27021	1,393

Sum of distance
broken down by
starttime Year
vs. bikeid.

Average
distance
in miles
that a
bike is
ridden

bikeid	start.. 2018
21008	1,392
17961	1,392
27802	1,392
34417	1,392
33815	1,392
25499	1,392
15267	1,392
27052	1,392
28388	1,392
25291	1,392
28507	1,392
19341	1,392
20225	1,392
30903	1,392
29365	1,391
28450	1,391
34334	1,391
25841	1,391
30448	1,391
27868	1,391
17510	1,391
20040	1,391
28034	1,390
27366	1,390
25445	1,390
18842	1,390
21876	1,390
27921	1,390
27623	1,390
19840	1,390
27236	1,389
30639	1,389
28718	1,389
18520	1,389
28017	1,389
29129	1,389
27000	1,389
25643	1,389
29726	1,389

Sum of distance
broken down by
starttime Year
vs. bikeid.

Average distance in miles that a bike is ridden

bikeid	start.. 2018
29084	1,389
18214	1,389
28631	1,389
19326	1,389
21543	1,389
16258	1,388
20986	1,388
15197	1,388
28920	1,388
17535	1,388
28324	1,388
21199	1,388
27875	1,388
25607	1,388
25754	1,388
15318	1,387
32932	1,387
24961	1,387
17470	1,387
27370	1,387
27530	1,387
28175	1,387
32761	1,387
31193	1,387
28993	1,386
15475	1,386
33741	1,386
27028	1,386
32079	1,386
20770	1,386
30705	1,386
16764	1,386
25384	1,386
19709	1,386
21622	1,386
26408	1,386
27449	1,385
27113	1,385
28882	1,385

Sum of distance
broken down by
starttime Year
vs. bikeid.

Average
distance
in miles
that a
bike is
ridden

bikeid	start.. 2018
26611	1,385
28653	1,385
20741	1,385
28905	1,385
25195	1,385
31560	1,385
26352	1,385
25427	1,385
18938	1,385
15900	1,385
27155	1,384
34720	1,384
19990	1,384
33231	1,384
26341	1,384
18586	1,384
16590	1,384
27150	1,384
21262	1,384
18823	1,383
26922	1,383
25750	1,383
18066	1,383
31531	1,383
20991	1,383
26524	1,383
19656	1,383
27839	1,383
15466	1,383
25590	1,383
31139	1,383
30772	1,383
20543	1,382
15313	1,382
31252	1,382
25628	1,382
25462	1,382
27639	1,382
26629	1,382

Sum of distance
broken down by
starttime Year
vs. bikeid.

Average distance in miles that a bike is ridden

bikeid	start.. 2018
29091	1,382
25657	1,382
27164	1,382
19169	1,382
28645	1,381
24844	1,381
16113	1,381
29760	1,381
16915	1,381
33183	1,381
29315	1,381
21000	1,381
26801	1,381
18950	1,380
14817	1,380
26531	1,380
29036	1,380
28441	1,380
15927	1,380
21546	1,380
27316	1,380
27638	1,380
27762	1,380
16980	1,380
31066	1,380
32439	1,380
29380	1,379
19145	1,379
28676	1,379
16846	1,379
28108	1,379
24936	1,379
32914	1,379
28113	1,379
30970	1,379
17680	1,379
31282	1,378
29080	1,378
25465	1,378

Sum of distance
broken down by
starttime Year
vs. bikeid.

Average
distance
in miles
that a
bike is
ridden

bikeid	start.. 2018
21251	1,378
20728	1,378
18826	1,378
26828	1,378
26484	1,377
25287	1,377
27849	1,377
18523	1,377
27522	1,377
18178	1,377
28781	1,377
25072	1,377
27516	1,377
29753	1,376
24974	1,376
25488	1,376
34845	1,376
17174	1,376
25328	1,376
19238	1,376
27953	1,376
16651	1,376
33841	1,376
25636	1,376
20508	1,376
21258	1,376
27068	1,375
17925	1,375
19438	1,375
31558	1,375
24845	1,375
18758	1,375
27872	1,375
28811	1,375
20642	1,375
19336	1,375
16774	1,374
19770	1,374
17242	1,374

Sum of distance
broken down by
starttime Year
vs. bikeid.

Average
distance
in miles
that a
bike is
ridden

bikeid	start.. 2018
26045	1,374
27714	1,374
25506	1,374
19565	1,374
25776	1,374
32760	1,374
14654	1,374
21416	1,374
19366	1,373
31118	1,373
17136	1,373
27542	1,373
21245	1,373
16068	1,373
27468	1,373
29363	1,373
28359	1,373
17381	1,373
28733	1,372
31440	1,372
19211	1,372
31459	1,372
17018	1,372
29018	1,372
28545	1,372
24973	1,372
34230	1,372
15628	1,372
34034	1,371
25785	1,371
34801	1,371
21601	1,371
25400	1,371
21514	1,371
31579	1,371
27764	1,371
18104	1,370
34383	1,370
25817	1,370

Sum of distance
broken down by
starttime Year
vs. bikeid.

Average distance in miles that a bike is ridden

bikeid	start.. 2018
28031	1,370
28499	1,370
19179	1,370
27377	1,370
19125	1,370
24996	1,370
29417	1,370
15948	1,370
18362	1,370
20994	1,369
34015	1,369
16867	1,369
33686	1,369
29161	1,369
18234	1,369
20226	1,369
15997	1,369
16202	1,369
32577	1,369
19278	1,369
28002	1,369
17415	1,369
27801	1,368
16700	1,368
34343	1,368
20535	1,368
19000	1,368
19647	1,368
27691	1,368
26974	1,368
31323	1,368
18076	1,368
34662	1,368
18023	1,368
25790	1,368
19972	1,368
19455	1,368
25575	1,368
26425	1,367

Sum of distance
broken down by
starttime Year
vs. bikeid.

Average
distance
in miles
that a
bike is
ridden

bikeid	start.. 2018
28289	1,367
20313	1,367
33745	1,367
17108	1,367
25007	1,367
27730	1,367
28599	1,367
28379	1,367
25967	1,367
31196	1,367
16144	1,367
26714	1,367
20091	1,366
27422	1,366
34710	1,366
27277	1,366
15822	1,366
34650	1,366
19690	1,366
20887	1,366
27743	1,366
34672	1,366
28121	1,366
20014	1,366
17424	1,365
20298	1,365
29096	1,365
17147	1,365
19133	1,365
20363	1,365
27356	1,365
26523	1,365
17537	1,365
28144	1,365
19104	1,365
26711	1,365
17501	1,365
26844	1,365
26121	1,365

Sum of distance
broken down by
starttime Year
vs. bikeid.

Average
distance
in miles
that a
bike is
ridden

bikeid	start.. 2018
25323	1,365
34141	1,365
32205	1,365
27485	1,365
17013	1,365
15663	1,364
26403	1,364
21610	1,364
25632	1,364
18041	1,364
34753	1,364
18962	1,364
21661	1,364
18813	1,364
16293	1,364
30981	1,364
17583	1,364
27562	1,363
31994	1,363
18432	1,363
26044	1,363
33567	1,363
16400	1,363
34378	1,363
33572	1,363
18164	1,363
24797	1,363
25085	1,363
21668	1,363
28672	1,363
20107	1,363
34738	1,363
21557	1,362
30421	1,362
26508	1,362
32047	1,362
26555	1,362
31620	1,362
21069	1,362

Sum of distance
broken down by
starttime Year
vs. bikeid.

Average distance in miles that a bike is ridden

bikeid	start.. 2018
16890	1,362
21388	1,362
31410	1,362
25684	1,362
20641	1,362
25893	1,362
27574	1,362
20032	1,361
31194	1,361
32837	1,361
27484	1,361
15250	1,361
28612	1,361
19904	1,361
31629	1,361
20699	1,361
19009	1,361
15186	1,360
17801	1,360
18442	1,360
20644	1,360
14986	1,360
19862	1,360
29179	1,360
34741	1,360
28526	1,360
18011	1,360
28752	1,360
18689	1,360
15636	1,360
18002	1,360
16542	1,359
15793	1,359
15476	1,359
18064	1,359
16112	1,359
28789	1,359
26744	1,359
28438	1,359

Sum of distance
broken down by
starttime Year
vs. bikeid.

Average distance in miles that a bike is ridden

bikeid	start.. 2018
28661	1,359
18647	1,359
29356	1,359
21500	1,359
18699	1,359
30592	1,359
14580	1,358
16286	1,358
34852	1,358
28282	1,358
28770	1,358
25897	1,358
27774	1,358
19415	1,358
27057	1,357
33860	1,357
19897	1,357
18508	1,357
24976	1,357
16838	1,357
32642	1,357
28346	1,357
34202	1,357
21349	1,357
20122	1,357
15376	1,357
25748	1,357
27747	1,357
34790	1,356
33836	1,356
15552	1,356
20643	1,356
21621	1,356
32146	1,356
20337	1,356
25029	1,356
19576	1,356
27395	1,356
21375	1,356

Sum of distance
broken down by
starttime Year
vs. bikeid.

Average distance in miles that a bike is ridden

bikeid	start.. 2018
25393	1,356
27641	1,356
25861	1,356
19596	1,355
34173	1,355
17102	1,355
27626	1,355
18761	1,355
19837	1,355
16105	1,355
21707	1,355
28057	1,355
20336	1,355
15584	1,355
19940	1,355
27525	1,355
31998	1,355
15907	1,355
28627	1,355
31321	1,354
28835	1,354
21150	1,354
17180	1,354
19955	1,354
20562	1,354
20989	1,354
28922	1,354
20106	1,354
14562	1,354
26775	1,354
34352	1,354
34284	1,354
26832	1,354
17704	1,354
16500	1,353
25259	1,353
18684	1,353
29379	1,353
31421	1,353

Sum of distance
broken down by
starttime Year
vs. bikeid.

Average distance in miles that a bike is ridden

bikeid	start.. 2018
25463	1,353
18097	1,353
15974	1,353
29035	1,353
25156	1,353
21507	1,353
31504	1,353
19933	1,353
19049	1,353
27999	1,352
26733	1,352
20373	1,352
21586	1,352
26616	1,352
26347	1,352
16684	1,352
15261	1,352
29330	1,352
28904	1,352
19825	1,352
17589	1,352
25311	1,352
30790	1,351
25161	1,351
14660	1,351
25087	1,351
15558	1,351
26540	1,351
16399	1,351
27994	1,351
18217	1,351
14726	1,351
27107	1,351
16850	1,350
20962	1,350
18007	1,350
27658	1,350
33223	1,350
28952	1,350

Sum of distance
broken down by
starttime Year
vs. bikeid.

Average distance in miles that a bike is ridden

bikeid	start.. 2018
25258	1,350
19606	1,350
18030	1,350
19680	1,350
25610	1,349
24838	1,349
17019	1,349
25077	1,349
27822	1,349
27816	1,349
19185	1,349
26327	1,349
26448	1,349
28874	1,349
19984	1,349
34869	1,349
27228	1,349
17167	1,349
18802	1,349
27125	1,348
26683	1,348
26731	1,348
24906	1,348
19045	1,348
18241	1,348
18389	1,348
18682	1,348
25777	1,348
19685	1,348
20822	1,347
31104	1,347
28045	1,347
20365	1,347
15694	1,347
18711	1,347
28769	1,347
34282	1,347
31177	1,347
19140	1,347

Sum of distance
broken down by
starttime Year
vs. bikeid.

Average distance in miles that a bike is ridden

bikeid	start.. 2018
21650	1,347
18703	1,346
31488	1,346
16726	1,346
30549	1,346
17127	1,346
26483	1,346
30719	1,346
31032	1,346
18806	1,346
21346	1,346
15244	1,346
26823	1,346
27500	1,346
31632	1,346
26749	1,346
28148	1,345
30591	1,345
18290	1,345
17541	1,345
34846	1,345
19907	1,345
28191	1,345
19570	1,345
21134	1,345
26750	1,345
28799	1,345
14922	1,345
17010	1,345
19801	1,345
21353	1,344
15350	1,344
31477	1,344
26549	1,344
25112	1,344
26529	1,344
17177	1,344
19217	1,344
28750	1,344

Sum of distance
broken down by
starttime Year
vs. bikeid.

Average distance in miles that a bike is ridden

bikeid	start.. 2018
25655	1,343
25363	1,343
34856	1,343
19628	1,343
28841	1,343
27130	1,342
17604	1,342
28682	1,342
30907	1,342
24840	1,342
27093	1,342
34812	1,342
31090	1,342
15939	1,342
25865	1,342
17325	1,342
31647	1,342
20513	1,342
16484	1,342
18987	1,342
16854	1,342
28164	1,342
26777	1,341
26798	1,341
28814	1,341
19536	1,341
28426	1,341
17314	1,341
31412	1,341
21348	1,341
26649	1,341
20778	1,341
29789	1,341
28708	1,340
18612	1,340
33932	1,340
26754	1,340
25891	1,340
27518	1,340

Sum of distance
broken down by
starttime Year
vs. bikeid.

Average distance in miles that a bike is ridden

bikeid	start.. 2018
18690	1,340
14913	1,340
21240	1,340
25647	1,340
25103	1,340
26578	1,340
33624	1,340
30594	1,340
17175	1,340
28494	1,339
20858	1,339
20282	1,339
25670	1,339
28730	1,339
20883	1,339
25913	1,339
27701	1,339
20351	1,339
21425	1,339
16248	1,339
20717	1,339
20970	1,339
31985	1,339
21039	1,339
15787	1,339
18721	1,339
16539	1,339
26931	1,338
17864	1,338
28455	1,338
15320	1,338
28539	1,338
26534	1,338
21078	1,338
15302	1,338
21112	1,338
15205	1,338
29051	1,338
19271	1,337

Sum of distance
broken down by
starttime Year
vs. bikeid.

Average
distance
in miles
that a
bike is
ridden

bikeid	start.. 2018
15011	1,337
21217	1,337
34004	1,337
17391	1,337
32698	1,337
20565	1,337
20897	1,337
25958	1,336
30892	1,336
18176	1,336
27481	1,336
25940	1,336
21180	1,336
25765	1,336
17445	1,336
29012	1,336
15081	1,336
32581	1,335
27077	1,335
19033	1,335
25337	1,335
20821	1,335
19390	1,335
21074	1,335
17012	1,335
28850	1,335
26109	1,335
20659	1,335
27392	1,335
20087	1,335
18844	1,335
19314	1,335
31524	1,335
16339	1,334
18614	1,334
24869	1,334
15696	1,334
16691	1,334
25990	1,334

Sum of distance
broken down by
starttime Year
vs. bikeid.

Average
distance
in miles
that a
bike is
ridden

bikeid	start.. 2018
18946	1,334
25747	1,334
20838	1,334
28221	1,334
19362	1,334
27700	1,334
25783	1,334
16096	1,333
28895	1,333
26522	1,333
30913	1,333
19316	1,333
15387	1,333
16369	1,333
30249	1,333
28168	1,333
34799	1,333
29894	1,333
26766	1,333
18997	1,333
29564	1,333
15594	1,333
33723	1,332
18223	1,332
26126	1,332
26640	1,332
28424	1,332
16546	1,332
14921	1,332
31422	1,332
19245	1,332
27684	1,332
21516	1,332
28092	1,332
28987	1,332
16827	1,332
25494	1,332
18082	1,332
27962	1,332

Sum of distance
broken down by
starttime Year
vs. bikeid.

Average distance in miles that a bike is ridden

bikeid	start.. 2018
28883	1,332
25078	1,332
25881	1,331
16920	1,331
16059	1,331
24920	1,331
20006	1,331
18976	1,331
24861	1,331
25749	1,331
15419	1,331
19894	1,331
34719	1,331
18238	1,331
14648	1,331
18570	1,330
17171	1,330
15289	1,330
27013	1,330
31232	1,330
29066	1,330
18387	1,330
21714	1,330
26468	1,330
20790	1,330
28798	1,330
24735	1,330
34238	1,330
19402	1,329
20159	1,329
34199	1,329
29344	1,329
15447	1,329
14915	1,329
17930	1,329
28044	1,329
15876	1,329
29008	1,329
28166	1,328

Sum of distance
broken down by
starttime Year
vs. bikeid.

Average distance in miles that a bike is ridden

bikeid	start.. 2018
26587	1,328
26354	1,328
26873	1,328
15647	1,328
15929	1,328
27460	1,328
30543	1,328
25167	1,328
21080	1,328
28387	1,328
33740	1,328
25202	1,327
33038	1,327
27841	1,327
19670	1,327
21146	1,327
25714	1,327
17249	1,327
16970	1,327
19736	1,327
24879	1,327
20854	1,327
31234	1,327
18870	1,327
19405	1,327
27990	1,327
25169	1,327
30056	1,327
33104	1,327
19086	1,327
17064	1,327
25729	1,326
20843	1,326
21208	1,326
31326	1,326
30589	1,326
21608	1,326
28801	1,326
16097	1,326

Sum of distance
broken down by
starttime Year
vs. bikeid.

Average distance in miles that a bike is ridden

bikeid	start.. 2018
29047	1,326
25457	1,326
16536	1,326
28416	1,326
15191	1,326
27510	1,326
25418	1,325
17802	1,325
18412	1,325
28536	1,325
28721	1,325
33681	1,325
28978	1,325
25143	1,325
28514	1,325
26772	1,325
33371	1,325
18189	1,325
30359	1,325
33880	1,325
31643	1,324
33876	1,324
26336	1,324
34784	1,324
17061	1,324
27884	1,324
17629	1,324
27254	1,324
16971	1,324
27950	1,324
25548	1,324
16996	1,324
17043	1,324
16050	1,324
26096	1,324
18778	1,324
24998	1,324
25452	1,324
15324	1,324

Sum of distance
broken down by
starttime Year
vs. bikeid.

Average
distance
in miles
that a
bike is
ridden

bikeid	start.. 2018
20318	1,323
17881	1,323
16464	1,323
15027	1,323
19229	1,323
16316	1,323
28122	1,323
24897	1,323
20847	1,322
26599	1,322
16218	1,322
15020	1,322
28726	1,322
25266	1,322
32032	1,322
30814	1,322
15146	1,322
26721	1,322
32924	1,322
24912	1,321
18730	1,321
20135	1,321
32647	1,321
24801	1,321
20244	1,321
19492	1,321
14734	1,321
18755	1,321
26688	1,321
28439	1,321
16163	1,321
33863	1,321
26447	1,321
25212	1,321
26150	1,321
16433	1,321
26416	1,320
17792	1,320
17376	1,320

Sum of distance
broken down by
starttime Year
vs. bikeid.

Average distance in miles that a bike is ridden

bikeid	start.. 2018
25054	1,320
14935	1,320
21344	1,320
28544	1,320
25326	1,320
17426	1,320
34703	1,320
28691	1,320
28419	1,320
28329	1,320
18981	1,320
15222	1,320
29355	1,320
21028	1,320
14602	1,319
25512	1,319
24977	1,319
33906	1,319
28699	1,319
28900	1,319
15674	1,319
18958	1,319
19931	1,319
17442	1,319
26755	1,319
25292	1,319
33344	1,318
34061	1,318
20798	1,318
16486	1,318
29319	1,318
20239	1,318
31846	1,318
16951	1,318
14939	1,318
25723	1,318
15534	1,318
17062	1,318
15958	1,318

Sum of distance
broken down by
starttime Year
vs. bikeid.

Average distance in miles that a bike is ridden

bikeid	start.. 2018
16250	1,318
28608	1,318
20078	1,318
19076	1,318
25666	1,317
27568	1,317
32398	1,317
34121	1,317
14675	1,317
21555	1,317
25497	1,317
27148	1,317
19753	1,317
16531	1,317
25032	1,317
20830	1,317
28442	1,317
18516	1,316
25086	1,316
20619	1,316
27622	1,316
16604	1,316
27501	1,316
21323	1,316
20134	1,316
26521	1,316
15169	1,316
19589	1,315
18568	1,315
21645	1,315
29373	1,315
14647	1,315
18358	1,315
21352	1,315
16026	1,315
30776	1,315
21873	1,315
18244	1,315
21289	1,315

Sum of distance
broken down by
starttime Year
vs. bikeid.

Average
distance
in miles
that a
bike is
ridden

bikeid	start.. 2018
21265	1,314
19900	1,314
30105	1,314
20379	1,314
27222	1,314
16581	1,314
17190	1,314
20371	1,314
18335	1,314
25149	1,314
15658	1,314
18982	1,314
25045	1,313
17708	1,313
25815	1,313
20306	1,313
25096	1,313
17246	1,313
34013	1,313
19611	1,313
30902	1,313
26671	1,313
15905	1,313
17073	1,313
25092	1,313
28505	1,313
31311	1,313
17810	1,313
19080	1,312
25483	1,312
20315	1,312
29138	1,312
17345	1,312
33940	1,312
26882	1,312
19378	1,312
15218	1,312
29819	1,312
30876	1,312

Sum of distance
broken down by
starttime Year
vs. bikeid.

Average
distance
in miles
that a
bike is
ridden

bikeid	start.. 2018
16254	1,312
19738	1,312
25062	1,312
17408	1,311
15187	1,311
28628	1,311
19507	1,311
34668	1,311
34382	1,311
28688	1,311
15347	1,311
16675	1,311
15624	1,311
15791	1,311
26543	1,311
26492	1,311
34853	1,311
18998	1,311
16326	1,311
20774	1,311
15644	1,311
20381	1,311
28371	1,310
28497	1,310
17970	1,310
20844	1,310
18941	1,310
30138	1,310
14889	1,310
17038	1,310
28502	1,310
15920	1,310
21089	1,310
29694	1,310
21551	1,310
26456	1,310
26536	1,310
31416	1,310
20015	1,310

Sum of distance
broken down by
starttime Year
vs. bikeid.

Average distance in miles that a bike is ridden

bikeid	start.. 2018
25247	1,310
15451	1,310
14655	1,310
15708	1,310
19232	1,310
17354	1,310
28109	1,310
27268	1,310
34413	1,309
27310	1,309
17131	1,309
30920	1,309
14555	1,309
18072	1,309
17879	1,308
31655	1,308
19722	1,308
19760	1,308
21242	1,308
25053	1,308
16648	1,308
28626	1,308
15964	1,308
16260	1,308
24908	1,308
17765	1,308
32070	1,308
26757	1,308
21541	1,307
16802	1,307
17133	1,307
32224	1,307
17286	1,307
19994	1,307
17755	1,307
32138	1,307
19419	1,307
17946	1,307
18117	1,307

Sum of distance
broken down by
starttime Year
vs. bikeid.

Average distance in miles that a bike is ridden

bikeid	start.. 2018
33716	1,307
30199	1,307
16127	1,307
31473	1,307
16936	1,307
28358	1,306
25346	1,306
17202	1,306
29005	1,306
26778	1,306
16724	1,306
16710	1,306
15363	1,306
15296	1,306
30791	1,306
19965	1,306
32304	1,306
27980	1,306
34164	1,306
25024	1,306
25486	1,306
18805	1,305
18397	1,305
19464	1,305
24913	1,305
29342	1,305
21117	1,305
31669	1,305
28785	1,305
18391	1,305
28651	1,305
14927	1,305
18344	1,305
19525	1,305
34231	1,305
20124	1,305
20145	1,305
16584	1,305
18943	1,305

Sum of distance
broken down by
starttime Year
vs. bikeid.

Average distance in miles that a bike is ridden

bikeid	start.. 2018
21653	1,305
28757	1,305
25491	1,305
27859	1,305
26779	1,305
30595	1,305
20501	1,305
16233	1,305
32076	1,305
25119	1,304
30213	1,304
27012	1,304
19962	1,304
29732	1,304
31971	1,304
17256	1,304
15396	1,304
20569	1,304
27248	1,304
20004	1,304
24964	1,304
27085	1,303
25354	1,303
15509	1,303
17809	1,303
18827	1,303
25257	1,303
21578	1,303
25757	1,303
25334	1,303
25689	1,303
15438	1,302
17572	1,302
25109	1,302
20532	1,302
19434	1,302
29050	1,302
19548	1,302
15283	1,302

Sum of distance
broken down by
starttime Year
vs. bikeid.

Average
distance
in miles
that a
bike is
ridden

bikeid	start.. 2018
19901	1,302
27818	1,302
21699	1,302
34700	1,302
17657	1,302
14590	1,302
19065	1,302
19002	1,302
28242	1,302
21248	1,301
25938	1,301
17882	1,301
31664	1,301
25127	1,301
16860	1,301
17322	1,301
19620	1,301
34850	1,301
24931	1,301
20052	1,301
30827	1,301
27261	1,300
32040	1,300
19654	1,300
27498	1,300
34170	1,300
21387	1,300
28390	1,300
15157	1,300
19543	1,300
19404	1,300
27416	1,300
27831	1,300
17231	1,300
18602	1,300
25423	1,300
16454	1,299
16878	1,299
21642	1,299

Sum of distance
broken down by
starttime Year
vs. bikeid.

Average distance in miles that a bike is ridden

bikeid	start.. 2018
18746	1,299
20563	1,299
28398	1,299
25839	1,299
19692	1,299
14694	1,299
28540	1,299
24937	1,299
18595	1,299
31077	1,299
27782	1,299
28646	1,299
27144	1,299
30968	1,298
19210	1,298
33994	1,298
28157	1,298
14970	1,298
19216	1,298
14686	1,298
27080	1,298
30285	1,298
17911	1,298
27957	1,297
15763	1,297
15638	1,297
25234	1,297
17886	1,297
17816	1,297
20359	1,297
29423	1,297
26002	1,297
16760	1,297
14551	1,297
26951	1,297
16300	1,297
16167	1,297
16554	1,296
31056	1,296

Sum of distance
broken down by
starttime Year
vs. bikeid.

Average distance in miles that a bike is ridden

bikeid	start.. 2018
28565	1,296
21128	1,296
19499	1,296
19717	1,296
18256	1,296
21090	1,296
26586	1,296
17288	1,296
25538	1,296
26139	1,296
27681	1,296
30924	1,295
27862	1,295
18968	1,295
28331	1,295
30005	1,295
20283	1,295
29169	1,295
16975	1,295
19071	1,295
32955	1,295
15049	1,295
17806	1,295
25678	1,295
27465	1,295
17109	1,295
27670	1,295
21338	1,294
25937	1,294
24885	1,294
25252	1,294
31405	1,294
18155	1,294
21325	1,294
29907	1,294
25850	1,294
30532	1,294
34036	1,294
26078	1,294

Sum of distance
broken down by
starttime Year
vs. bikeid.

Average distance in miles that a bike is ridden

bikeid	start.. 2018
15056	1,294
18797	1,294
16988	1,294
19537	1,294
30783	1,294
20238	1,293
17966	1,293
28974	1,293
26053	1,293
31648	1,293
19846	1,293
14957	1,293
14774	1,293
19307	1,293
29157	1,293
21481	1,293
27362	1,293
19354	1,293
15136	1,293
15848	1,293
16217	1,293
20001	1,293
14763	1,292
28951	1,292
21006	1,292
24899	1,292
18921	1,292
19160	1,292
34092	1,292
15924	1,292
28601	1,291
34242	1,291
26417	1,291
25510	1,291
18473	1,291
20166	1,291
26091	1,291
28278	1,291
33600	1,291

Sum of distance
broken down by
starttime Year
vs. bikeid.

Average distance in miles that a bike is ridden

bikeid	start.. 2018
28489	1,291
18147	1,291
17780	1,290
15598	1,290
14815	1,290
21406	1,290
15255	1,290
26028	1,290
24927	1,290
17181	1,290
31449	1,290
18309	1,290
27985	1,290
27243	1,290
28335	1,290
25030	1,290
17526	1,290
15906	1,290
19486	1,289
15717	1,289
28572	1,289
20117	1,289
18560	1,289
27631	1,289
25386	1,289
16791	1,289
26351	1,289
29347	1,289
18194	1,289
17758	1,289
25484	1,288
15996	1,288
28146	1,288
34389	1,288
21612	1,288
21288	1,288
19258	1,288
31436	1,288
28119	1,288

Sum of distance
broken down by
starttime Year
vs. bikeid.

Average
distance
in miles
that a
bike is
ridden

bikeid	start.. 2018
16106	1,288
27283	1,288
33258	1,288
21386	1,288
28378	1,288
15410	1,288
20590	1,288
15607	1,288
31247	1,288
14593	1,287
26149	1,287
18866	1,287
32450	1,287
30045	1,287
27091	1,287
17030	1,287
30410	1,287
26874	1,287
26546	1,287
28463	1,287
27667	1,286
26473	1,286
28636	1,286
25818	1,286
30517	1,286
14912	1,286
21527	1,286
15586	1,286
20074	1,286
33789	1,286
17571	1,286
26849	1,286
29093	1,286
25404	1,286
20943	1,285
26912	1,285
30917	1,285
26025	1,285
31523	1,285

Sum of distance
broken down by
starttime Year
vs. bikeid.

Average distance in miles that a bike is ridden

bikeid	start.. 2018
26934	1,285
17624	1,285
18608	1,285
17658	1,285
19799	1,285
27946	1,285
19870	1,284
31076	1,284
28877	1,284
25399	1,284
18406	1,284
17832	1,284
15018	1,284
16100	1,284
21781	1,284
30055	1,284
15968	1,284
15605	1,284
21147	1,284
14700	1,284
25742	1,284
14596	1,284
20361	1,284
24843	1,284
20246	1,284
25957	1,283
16219	1,283
25379	1,283
16067	1,283
15599	1,283
25906	1,283
17625	1,283
14612	1,283
28972	1,283
29002	1,283
18497	1,283
27086	1,282
28560	1,282
16104	1,282

Sum of distance
broken down by
starttime Year
vs. bikeid.

Average distance in miles that a bike is ridden

bikeid	start.. 2018
28577	1,282
24872	1,282
19215	1,282
25356	1,282
16371	1,281
30175	1,281
28898	1,281
27911	1,281
20891	1,281
34771	1,281
19395	1,281
21623	1,281
28679	1,281
31492	1,280
25505	1,280
18136	1,280
26119	1,280
33319	1,280
25773	1,280
16731	1,280
19361	1,280
15721	1,280
20799	1,280
34293	1,280
28476	1,280
34717	1,280
18582	1,279
18583	1,279
17616	1,279
25539	1,279
32918	1,279
17775	1,279
16029	1,279
30247	1,279
19740	1,279
14792	1,278
16165	1,278
16864	1,278
18142	1,278

Sum of distance
broken down by
starttime Year
vs. bikeid.

Average
distance
in miles
that a
bike is
ridden

bikeid	start.. 2018
16561	1,278
24984	1,278
17225	1,278
25624	1,278
20314	1,278
25952	1,278
14545	1,278
16123	1,278
30197	1,278
14707	1,277
17954	1,277
28083	1,277
34686	1,277
27058	1,277
14671	1,277
27147	1,277
26728	1,277
28741	1,277
16983	1,277
15826	1,277
26889	1,277
28943	1,277
28368	1,277
16296	1,276
25166	1,276
29971	1,276
29052	1,276
19488	1,276
32524	1,276
16751	1,276
27291	1,276
20839	1,276
19873	1,276
25330	1,276
19077	1,276
14639	1,276
32771	1,276
20881	1,276
29699	1,276

Sum of distance
broken down by
starttime Year
vs. bikeid.

Average distance in miles that a bike is ridden

bikeid	start.. 2018
18809	1,275
25496	1,275
33060	1,275
28570	1,275
34195	1,275
14814	1,275
16597	1,275
25905	1,275
14862	1,275
17760	1,275
20905	1,275
25183	1,274
21086	1,274
31074	1,274
26321	1,274
25814	1,274
20708	1,274
19385	1,274
17542	1,274
26127	1,274
17260	1,274
17689	1,274
27651	1,273
15921	1,273
17702	1,273
29567	1,273
19658	1,273
33788	1,273
27563	1,273
26865	1,273
34411	1,273
25321	1,273
26375	1,273
27419	1,273
20637	1,273
28372	1,273
17507	1,272
32088	1,272
24880	1,272

Sum of distance
broken down by
starttime Year
vs. bikeid.

Average
distance
in miles
that a
bike is
ridden

bikeid	start.. 2018
27251	1,272
15210	1,272
28172	1,272
24854	1,272
27650	1,272
30536	1,272
27636	1,272
28846	1,272
14828	1,272
19913	1,272
21672	1,272
27051	1,272
27405	1,272
20706	1,272
24890	1,272
21626	1,271
19481	1,271
29349	1,271
17005	1,271
25177	1,271
30060	1,271
20090	1,271
16614	1,271
18708	1,271
21539	1,271
21239	1,271
16985	1,271
16257	1,271
15328	1,271
32002	1,271
29176	1,271
15133	1,270
19042	1,270
27688	1,270
27445	1,270
25892	1,270
28566	1,270
16353	1,270
15707	1,270

Sum of distance
broken down by
starttime Year
vs. bikeid.

Average distance in miles that a bike is ridden

bikeid	start.. 2018
17234	1,270
19344	1,270
14620	1,270
16309	1,270
14723	1,270
34046	1,270
18937	1,270
15068	1,269
25211	1,269
27810	1,269
25067	1,269
31254	1,269
19048	1,269
15816	1,269
17609	1,269
21113	1,269
27815	1,269
16211	1,269
20530	1,269
18079	1,269
19853	1,268
17417	1,268
16815	1,268
19381	1,268
18216	1,268
17777	1,268
32449	1,268
21249	1,268
18587	1,268
15439	1,268
16114	1,268
26589	1,268
27430	1,268
27940	1,268
19733	1,268
21447	1,267
34364	1,267
18055	1,267
27470	1,267

Sum of distance
broken down by
starttime Year
vs. bikeid.

Average
distance
in miles
that a
bike is
ridden

bikeid	start.. 2018
17630	1,267
19673	1,267
15795	1,267
28245	1,267
15440	1,267
16787	1,267
19425	1,267
21549	1,267
19911	1,267
15331	1,266
34859	1,266
20979	1,266
27975	1,266
15603	1,266
19822	1,266
30143	1,266
28611	1,266
17200	1,266
21946	1,266
19522	1,266
27124	1,266
18590	1,266
25665	1,266
17466	1,266
15109	1,266
14633	1,265
14790	1,265
16087	1,265
20588	1,265
15071	1,265
34213	1,265
20075	1,265
30800	1,265
30235	1,265
29132	1,265
16923	1,265
33063	1,265
18159	1,265
28038	1,265

Sum of distance
broken down by
starttime Year
vs. bikeid.

Average
distance
in miles
that a
bike is
ridden

bikeid	start.. 2018
31340	1,265
29139	1,265
15832	1,265
19288	1,264
28924	1,264
25099	1,264
29985	1,264
25302	1,264
26833	1,264
24830	1,264
24999	1,264
14625	1,264
27526	1,264
28585	1,264
28794	1,264
18401	1,264
25288	1,263
21605	1,263
28088	1,263
31982	1,263
26758	1,263
26825	1,263
19890	1,263
27503	1,263
20955	1,263
16692	1,263
32639	1,263
34246	1,263
17857	1,263
25046	1,263
20624	1,263
25594	1,262
30677	1,262
25659	1,262
20058	1,262
18366	1,262
16632	1,262
26826	1,262
19909	1,262

Sum of distance
broken down by
starttime Year
vs. bikeid.

Average distance in miles that a bike is ridden

bikeid	start.. 2018
26982	1,261
24923	1,261
15772	1,261
17240	1,261
25178	1,261
28681	1,261
17429	1,261
27512	1,261
19057	1,261
28815	1,261
20837	1,261
15685	1,261
28054	1,260
17721	1,260
27579	1,260
20121	1,260
28707	1,260
18765	1,260
28558	1,260
29314	1,260
34820	1,260
29032	1,260
15290	1,260
21708	1,260
33424	1,260
25273	1,260
28205	1,259
20930	1,259
26014	1,259
16722	1,259
18663	1,259
27108	1,259
27892	1,259
15882	1,259
27552	1,259
27036	1,259
21275	1,258
17853	1,258
18515	1,258

Sum of distance
broken down by
starttime Year
vs. bikeid.

Average distance in miles that a bike is ridden

bikeid	start.. 2018
19735	1,258
15268	1,258
19091	1,258
14875	1,258
21024	1,257
16780	1,257
28829	1,257
17885	1,257
31257	1,257
20364	1,257
28604	1,257
16410	1,257
25434	1,257
14576	1,257
28519	1,257
25782	1,257
31125	1,257
24905	1,257
31045	1,257
30769	1,256
27799	1,256
25744	1,256
16156	1,256
21040	1,256
16869	1,256
34359	1,256
24891	1,256
30796	1,256
31970	1,256
27860	1,256
14561	1,256
25902	1,256
25145	1,256
19682	1,256
14827	1,256
15629	1,256
24753	1,255
27545	1,255
18439	1,255

Sum of distance
broken down by
starttime Year
vs. bikeid.

Average distance in miles that a bike is ridden

bikeid	start.. 2018
25899	1,255
20609	1,255
33325	1,255
14742	1,255
14983	1,255
26881	1,255
34198	1,255
19327	1,255
28927	1,255
16720	1,255
21469	1,255
14911	1,254
16626	1,254
21474	1,254
20831	1,254
19728	1,254
18526	1,254
19273	1,254
24881	1,254
30080	1,253
17253	1,253
18693	1,253
17548	1,253
18645	1,253
19581	1,253
17398	1,253
16543	1,253
19259	1,252
16714	1,252
28964	1,252
25498	1,252
19118	1,252
17988	1,252
19632	1,252
33127	1,252
14841	1,252
15436	1,252
16556	1,252
34669	1,251

Sum of distance
broken down by
starttime Year
vs. bikeid.

Average distance in miles that a bike is ridden

bikeid	start.. 2018
28016	1,251
17716	1,251
15731	1,251
16840	1,251
24904	1,251
18579	1,251
19207	1,251
16013	1,251
29390	1,251
16380	1,250
18610	1,250
15307	1,250
25137	1,250
28618	1,250
27427	1,250
32313	1,250
19971	1,250
18792	1,250
24831	1,250
18295	1,250
25152	1,250
25056	1,249
15142	1,249
14991	1,249
16179	1,249
17945	1,249
16058	1,249
17316	1,249
20181	1,249
34815	1,249
15807	1,249
25163	1,249
17116	1,249
33858	1,249
31602	1,248
27964	1,248
14860	1,248
19591	1,248
20013	1,248

Sum of distance
broken down by
starttime Year
vs. bikeid.

Average distance in miles that a bike is ridden

bikeid	start.. 2018
33820	1,248
15761	1,248
29561	1,248
18264	1,248
31052	1,248
27745	1,247
28190	1,247
19789	1,247
21021	1,247
28940	1,247
27581	1,247
16682	1,247
31075	1,247
20333	1,247
18529	1,247
24916	1,246
19041	1,246
21436	1,246
16782	1,246
30712	1,246
17275	1,246
18780	1,246
31427	1,246
21098	1,246
16048	1,246
19711	1,246
30518	1,246
19739	1,246
34277	1,246
28717	1,246
15660	1,245
16373	1,245
27287	1,245
25235	1,245
15819	1,245
21029	1,245
21337	1,245
25228	1,245
15726	1,245

Sum of distance
broken down by
starttime Year
vs. bikeid.

Average distance in miles that a bike is ridden

bikeid	start.. 2018
18552	1,245
30812	1,245
20051	1,245
28211	1,245
25819	1,245
27791	1,244
20969	1,244
30631	1,244
15727	1,244
15374	1,244
32929	1,244
16133	1,244
33168	1,244
20626	1,244
34694	1,244
25872	1,244
31486	1,243
29173	1,243
28840	1,243
21471	1,243
29429	1,243
15202	1,243
28641	1,243
17069	1,243
28193	1,242
20584	1,242
26568	1,242
26958	1,242
19154	1,242
15590	1,242
15945	1,242
28650	1,241
17888	1,241
20172	1,241
32259	1,241
16876	1,241
21769	1,241
27606	1,241
17152	1,241

Sum of distance
broken down by
starttime Year
vs. bikeid.

Average distance in miles that a bike is ridden

bikeid	start.. 2018
16666	1,241
20300	1,241
34847	1,241
26748	1,241
29412	1,241
29073	1,241
15829	1,241
19792	1,240
17104	1,240
21220	1,240
25316	1,240
16681	1,240
33975	1,240
30988	1,240
30446	1,240
20922	1,240
25567	1,240
14651	1,240
27177	1,239
30983	1,239
18425	1,239
31398	1,239
21711	1,239
26992	1,239
21641	1,239
14831	1,239
25451	1,239
19943	1,239
17543	1,239
19788	1,238
19495	1,238
27018	1,238
19099	1,238
25279	1,238
21566	1,238
21236	1,238
17577	1,238
18257	1,238
28533	1,238

Sum of distance
broken down by
starttime Year
vs. bikeid.

Average
distance
in miles
that a
bike is
ridden

bikeid	start.. 2018
16324	1,238
25606	1,237
16577	1,237
32248	1,237
20116	1,237
17901	1,237
18297	1,237
24971	1,237
30424	1,237
19153	1,237
30688	1,237
17118	1,237
19506	1,237
18275	1,237
21070	1,236
30491	1,236
15107	1,236
25150	1,236
26141	1,236
19989	1,236
15381	1,236
28542	1,236
26834	1,236
15946	1,236
30149	1,236
27717	1,236
21095	1,236
25172	1,236
17168	1,235
17628	1,235
28667	1,235
19024	1,235
25528	1,235
15380	1,235
15323	1,235
29765	1,235
21674	1,235
29405	1,235
14901	1,235

Sum of distance
broken down by
starttime Year
vs. bikeid.

Average
distance
in miles
that a
bike is
ridden

bikeid	start.. 2018
14977	1,235
30855	1,234
18821	1,234
14994	1,234
25454	1,234
19322	1,234
26385	1,234
20738	1,234
27030	1,234
16662	1,234
14947	1,234
28921	1,234
15493	1,234
17437	1,234
26504	1,234
15108	1,234
15409	1,234
20517	1,234
17334	1,234
30656	1,233
19603	1,233
20345	1,233
16073	1,233
15801	1,233
19283	1,233
26324	1,233
20139	1,233
16904	1,233
15359	1,233
30731	1,233
21047	1,232
20964	1,232
18213	1,232
26500	1,232
15960	1,232
19249	1,232
19193	1,232
24930	1,232
15804	1,232

Sum of distance
broken down by
starttime Year
vs. bikeid.

Average
distance
in miles
that a
bike is
ridden

bikeid	start.. 2018
18929	1,232
18850	1,232
20193	1,232
17111	1,232
17622	1,232
30540	1,232
19172	1,232
16025	1,232
25706	1,232
14780	1,232
21703	1,232
27117	1,231
33045	1,231
16514	1,231
14946	1,231
15736	1,231
19343	1,231
20813	1,231
16275	1,231
17273	1,231
14919	1,231
15561	1,231
19896	1,231
15969	1,231
17907	1,231
26727	1,230
19442	1,230
20607	1,230
27881	1,230
18978	1,230
20214	1,230
27389	1,230
28588	1,230
29391	1,230
19797	1,230
15446	1,230
26472	1,230
17261	1,230
15652	1,230

Sum of distance
broken down by
starttime Year
vs. bikeid.

Average
distance
in miles
that a
bike is
ridden

bikeid	start.. 2018
16636	1,229
16628	1,229
18662	1,229
17513	1,229
16285	1,229
31146	1,229
31071	1,229
17742	1,229
28452	1,229
20280	1,229
27535	1,229
34838	1,229
15933	1,228
14958	1,228
20368	1,228
25719	1,228
34649	1,228
16972	1,228
16443	1,228
25526	1,228
20751	1,228
31366	1,227
18675	1,227
19504	1,227
18868	1,227
20069	1,227
20963	1,227
20687	1,227
16750	1,227
19681	1,227
28660	1,226
24945	1,226
19270	1,226
25409	1,226
18511	1,226
31062	1,226
20682	1,226
17678	1,226
18596	1,226

Sum of distance
broken down by
starttime Year
vs. bikeid.

Average
distance
in miles
that a
bike is
ridden

bikeid	start.. 2018
18108	1,226
18460	1,226
33222	1,226
28354	1,225
33417	1,225
21407	1,225
24747	1,225
16280	1,225
20749	1,225
15101	1,225
16094	1,225
24903	1,225
24918	1,224
19143	1,224
16620	1,224
31197	1,224
17183	1,224
19028	1,224
19187	1,224
27403	1,224
27682	1,224
15148	1,224
16270	1,224
31312	1,224
18585	1,224
16362	1,224
18495	1,224
25759	1,223
20634	1,223
16702	1,223
19123	1,223
18615	1,223
17029	1,223
21403	1,223
17787	1,223
25696	1,222
17135	1,222
27141	1,222
32404	1,222

Sum of distance
broken down by
starttime Year
vs. bikeid.

Average distance in miles that a bike is ridden

bikeid	start.. 2018
31048	1,222
21194	1,222
15759	1,222
17086	1,222
16445	1,222
33318	1,222
20842	1,222
25374	1,222
21347	1,222
31044	1,222
24909	1,221
17107	1,221
26551	1,221
18089	1,221
25726	1,221
25314	1,221
26802	1,221
21164	1,221
28336	1,221
29044	1,221
15582	1,221
20909	1,221
14974	1,220
14857	1,220
28348	1,220
15796	1,220
21058	1,220
19266	1,220
21097	1,220
32245	1,220
15452	1,220
16759	1,220
19999	1,220
16437	1,220
32291	1,220
15753	1,220
17085	1,219
27827	1,219
26694	1,219

Sum of distance
broken down by
starttime Year
vs. bikeid.

Average distance in miles that a bike is ridden

bikeid	start.. 2018
30183	1,219
17407	1,219
26824	1,219
14811	1,219
34179	1,219
31138	1,219
25218	1,219
18431	1,219
15680	1,219
25474	1,219
21223	1,219
19644	1,219
28889	1,219
27843	1,219
16388	1,219
26942	1,219
30933	1,219
19912	1,218
15009	1,218
20613	1,218
34216	1,218
14570	1,218
18296	1,218
16939	1,218
20049	1,218
15799	1,217
19719	1,217
24924	1,217
30173	1,217
17894	1,217
14843	1,217
15785	1,217
32582	1,217
33730	1,217
25630	1,217
28097	1,217
30456	1,216
18671	1,216
19379	1,216

Sum of distance
broken down by
starttime Year
vs. bikeid.

Average
distance
in miles
that a
bike is
ridden

bikeid	start.. 2018
31228	1,216
16243	1,216
18789	1,216
26052	1,216
16273	1,216
28962	1,216
31633	1,216
14795	1,216
14849	1,216
19113	1,216
25530	1,216
24820	1,215
25290	1,215
15119	1,215
21034	1,215
17353	1,215
27718	1,215
19856	1,215
18493	1,215
18896	1,215
16331	1,215
14775	1,215
16425	1,214
19383	1,214
21583	1,214
18890	1,214
16824	1,214
24907	1,214
19515	1,214
20901	1,214
17172	1,214
18919	1,214
28615	1,214
27354	1,213
19038	1,213
16792	1,213
16314	1,213
26142	1,213
28852	1,213

Sum of distance
broken down by
starttime Year
vs. bikeid.

Average
distance
in miles
that a
bike is
ridden

bikeid	start.. 2018
21140	1,213
20985	1,212
20227	1,212
28946	1,212
19879	1,212
19756	1,212
21181	1,212
21385	1,212
30955	1,212
18735	1,212
28988	1,212
27513	1,212
20805	1,211
26883	1,211
31278	1,211
19605	1,211
20775	1,211
27044	1,211
25284	1,211
15754	1,211
28629	1,211
20846	1,211
17694	1,211
28666	1,211
31209	1,211
30655	1,211
16111	1,210
27680	1,210
27659	1,210
32108	1,210
34056	1,210
28678	1,210
25336	1,210
19132	1,210
25772	1,210
19545	1,210
34678	1,210
17078	1,210
17633	1,209

Sum of distance
broken down by
starttime Year
vs. bikeid.

Average
distance
in miles
that a
bike is
ridden

bikeid	start.. 2018
15384	1,209
29392	1,209
21567	1,209
30195	1,209
25778	1,209
34863	1,209
24979	1,209
26572	1,209
26710	1,209
28103	1,209
27793	1,209
25238	1,208
19859	1,208
16959	1,208
15308	1,208
33690	1,208
15632	1,208
25341	1,208
25282	1,208
33001	1,208
15757	1,207
21660	1,207
14573	1,207
15535	1,207
14881	1,207
33360	1,207
25429	1,207
19521	1,207
34818	1,207
14887	1,207
20204	1,207
17280	1,207
31136	1,207
25206	1,207
19255	1,207
15866	1,207
15355	1,207
25468	1,207
18835	1,206

Sum of distance
broken down by
starttime Year
vs. bikeid.

Average distance in miles that a bike is ridden

bikeid	start.. 2018
15982	1,206
17400	1,206
31910	1,206
26615	1,206
26596	1,206
17963	1,206
17460	1,206
29075	1,206
21191	1,206
28535	1,205
27049	1,205
16226	1,205
18849	1,205
25294	1,205
28521	1,205
20205	1,205
29177	1,205
28516	1,205
28753	1,205
26562	1,205
25419	1,205
16081	1,204
27241	1,204
17817	1,204
30974	1,204
16585	1,204
18187	1,204
16699	1,204
18630	1,204
15737	1,204
19406	1,204
20617	1,204
18638	1,203
16773	1,203
15556	1,203
21584	1,203
16586	1,203
30514	1,203
33728	1,203

Sum of distance
broken down by
starttime Year
vs. bikeid.

Average distance in miles that a bike is ridden

bikeid	start.. 2018
30850	1,203
21647	1,203
21609	1,202
34861	1,202
25853	1,202
33804	1,202
25225	1,202
15019	1,202
17772	1,202
16132	1,202
33943	1,202
20769	1,202
27004	1,202
28795	1,202
28403	1,202
18613	1,202
24855	1,202
20980	1,202
17438	1,202
19115	1,202
16701	1,202
20188	1,201
19747	1,201
28907	1,201
17523	1,201
30709	1,201
33177	1,201
27899	1,201
28009	1,201
25705	1,201
25489	1,201
15178	1,200
16360	1,200
17640	1,200
21182	1,200
30807	1,200
26597	1,200
20899	1,200
16763	1,200

Sum of distance
broken down by
starttime Year
vs. bikeid.

Average
distance
in miles
that a
bike is
ridden

bikeid	start.. 2018
15400	1,199
30885	1,199
25629	1,199
21304	1,199
19087	1,199
26451	1,199
31307	1,199
17928	1,199
17344	1,199
27537	1,199
19148	1,199
20254	1,199
17346	1,199
29111	1,198
15536	1,198
28501	1,198
30046	1,198
30821	1,198
25806	1,198
20523	1,198
28857	1,198
15337	1,198
30623	1,198
30409	1,198
25637	1,197
15879	1,197
25213	1,197
18204	1,197
25240	1,197
17939	1,197
19108	1,197
15530	1,197
24859	1,197
15332	1,197
15232	1,197
15637	1,197
28543	1,197
25289	1,197
30831	1,197

Sum of distance
broken down by
starttime Year
vs. bikeid.

Average
distance
in miles
that a
bike is
ridden

bikeid	start.. 2018
18024	1,196
20322	1,196
34870	1,196
15578	1,196
17791	1,196
32394	1,196
18019	1,196
17045	1,196
28693	1,196
14959	1,196
19007	1,195
16685	1,195
21684	1,195
18618	1,195
30847	1,195
30420	1,195
31324	1,194
26538	1,194
26382	1,194
17707	1,194
16592	1,194
25216	1,194
21273	1,194
17051	1,194
33007	1,194
16477	1,194
19886	1,194
20340	1,193
15703	1,193
30817	1,193
18686	1,193
17359	1,193
14967	1,193
20832	1,193
15310	1,193
15084	1,193
14962	1,193
16222	1,193
16379	1,192

Sum of distance
broken down by
starttime Year
vs. bikeid.

Average
distance
in miles
that a
bike is
ridden

bikeid	start.. 2018
30441	1,192
26029	1,192
28167	1,192
29690	1,192
20975	1,192
15812	1,192
19665	1,192
17517	1,192
27928	1,192
19102	1,191
18127	1,191
15367	1,191
25799	1,191
17070	1,191
14721	1,191
18664	1,191
16510	1,191
17284	1,191
30113	1,190
19960	1,190
31543	1,190
28062	1,190
17811	1,190
29188	1,190
25411	1,190
34777	1,190
29371	1,190
27351	1,190
17341	1,189
20600	1,189
20931	1,189
28581	1,189
21306	1,189
18984	1,189
30064	1,189
29415	1,189
14697	1,189
30505	1,189
19752	1,189

Sum of distance
broken down by
starttime Year
vs. bikeid.

Average
distance
in miles
that a
bike is
ridden

bikeid	start.. 2018
27863	1,188
29433	1,188
28469	1,188
28380	1,188
14772	1,188
21505	1,188
34684	1,188
17257	1,188
18877	1,188
24895	1,188
25615	1,188
25525	1,187
30382	1,187
20859	1,187
21320	1,187
27189	1,187
17155	1,187
30141	1,187
18707	1,187
32802	1,187
20937	1,187
21343	1,187
15294	1,187
14865	1,187
20726	1,187
15661	1,186
17898	1,186
25256	1,186
19068	1,186
15681	1,186
20992	1,186
17239	1,186
15153	1,186
16947	1,186
16676	1,186
18045	1,186
16659	1,186
19109	1,186
19782	1,186

Sum of distance
broken down by
starttime Year
vs. bikeid.

Average distance in miles that a bike is ridden

bikeid	start.. 2018
21260	1,186
18533	1,185
17189	1,185
21290	1,185
19701	1,185
28696	1,185
25882	1,185
27034	1,185
18053	1,185
21649	1,185
34133	1,185
27856	1,184
17317	1,184
25923	1,184
24896	1,184
20700	1,184
19465	1,184
20211	1,184
25002	1,184
18634	1,184
19946	1,184
20944	1,184
19732	1,184
19253	1,184
15015	1,184
20248	1,183
28871	1,183
16032	1,183
30908	1,183
17201	1,183
32804	1,183
15399	1,183
20553	1,183
25293	1,183
16719	1,183
19718	1,182
20143	1,182
32153	1,182
17076	1,182

Sum of distance
broken down by
starttime Year
vs. bikeid.

Average distance in miles that a bike is ridden

bikeid	start.. 2018
16940	1,182
14674	1,182
30229	1,182
16611	1,182
18402	1,182
14934	1,182
14680	1,182
19389	1,182
16891	1,182
30131	1,182
19986	1,181
27879	1,181
21565	1,181
14732	1,181
15963	1,181
17388	1,181
16004	1,181
30945	1,180
17198	1,180
16897	1,180
33948	1,180
34775	1,180
25070	1,180
30485	1,180
18924	1,180
17824	1,180
18282	1,180
15339	1,179
27546	1,179
17154	1,179
17908	1,179
17872	1,179
18776	1,179
30151	1,179
34403	1,179
17370	1,179
34742	1,179
19748	1,178
16411	1,178

Sum of distance
broken down by
starttime Year
vs. bikeid.

Average distance in miles that a bike is ridden

bikeid	start.. 2018
20817	1,178
14591	1,178
18452	1,178
20271	1,178
17237	1,178
28235	1,178
21286	1,178
27614	1,178
17917	1,178
26913	1,177
28003	1,177
19411	1,177
30432	1,177
16247	1,177
30082	1,177
14973	1,177
24975	1,176
27886	1,176
30298	1,176
31035	1,176
28965	1,176
14920	1,176
14663	1,176
15786	1,176
20510	1,176
19703	1,176
30164	1,176
26981	1,176
19244	1,175
21634	1,175
16344	1,175
25613	1,175
30900	1,175
19970	1,175
15259	1,175
28716	1,174
19396	1,174
17433	1,174
27783	1,174

Sum of distance
broken down by
starttime Year
vs. bikeid.

Average distance in miles that a bike is ridden

bikeid	start.. 2018
30828	1,174
30971	1,174
15063	1,174
21255	1,174
27939	1,174
21042	1,174
18372	1,174
25847	1,174
32193	1,174
32950	1,174
16862	1,174
17143	1,173
26430	1,173
15932	1,173
33826	1,173
18985	1,173
16521	1,173
28520	1,172
21432	1,172
32497	1,172
25309	1,172
17563	1,172
19855	1,172
19176	1,172
27772	1,172
27983	1,172
24935	1,171
30318	1,171
18748	1,171
27967	1,171
30716	1,171
20784	1,171
28098	1,171
15898	1,171
19054	1,171
26771	1,171
19951	1,171
24991	1,171
19727	1,171

Sum of distance
broken down by
starttime Year
vs. bikeid.

Average
distance
in miles
that a
bike is
ridden

bikeid	start.. 2018
27047	1,171
17979	1,171
27709	1,171
16395	1,171
34761	1,170
30948	1,170
29421	1,170
20961	1,170
25004	1,170
20129	1,170
18828	1,170
15701	1,170
16553	1,169
16142	1,169
18939	1,169
19621	1,169
16747	1,169
20028	1,169
27974	1,169
19895	1,169
16365	1,168
24922	1,168
18991	1,168
25272	1,168
19130	1,168
21531	1,168
21030	1,168
31548	1,167
20309	1,167
30559	1,167
33992	1,167
17336	1,167
34664	1,167
27561	1,167
18876	1,167
17920	1,167
17833	1,167
15490	1,167
20034	1,167

Sum of distance
broken down by
starttime Year
vs. bikeid.

Average distance in miles that a bike is ridden

bikeid	start.. 2018
21225	1,166
31000	1,166
16679	1,166
15756	1,166
17170	1,166
28973	1,166
21415	1,166
15978	1,166
18161	1,166
29186	1,166
33238	1,166
19639	1,166
16797	1,166
28260	1,166
25022	1,165
17348	1,165
20212	1,165
30700	1,165
14788	1,165
17974	1,165
15335	1,165
20366	1,165
26527	1,165
14868	1,165
16347	1,165
21488	1,165
27995	1,165
25188	1,164
30580	1,164
20095	1,164
20867	1,164
25352	1,164
17769	1,164
19299	1,164
18665	1,164
15276	1,164
20936	1,164
24874	1,164
17748	1,164

Sum of distance
broken down by
starttime Year
vs. bikeid.

Average distance in miles that a bike is ridden

bikeid	start.. 2018
30398	1,164
21007	1,164
19808	1,163
24802	1,163
19388	1,163
19256	1,163
15870	1,163
18964	1,163
21295	1,163
16229	1,163
30798	1,163
16982	1,163
33831	1,162
17612	1,162
21480	1,162
20317	1,162
17984	1,162
21263	1,162
19374	1,162
16102	1,162
17668	1,162
27660	1,162
19066	1,162
29721	1,162
14540	1,161
18927	1,161
15174	1,161
31072	1,161
17248	1,161
20178	1,161
17195	1,161
15085	1,161
25308	1,161
26550	1,160
15264	1,160
15751	1,160
14715	1,160
15425	1,160
15448	1,160

Sum of distance
broken down by
starttime Year
vs. bikeid.

Average distance in miles that a bike is ridden

bikeid	start.. 2018
30804	1,160
25080	1,160
15863	1,160
30366	1,160
17396	1,159
20285	1,159
21056	1,159
33148	1,159
26634	1,159
15344	1,159
20041	1,159
27087	1,159
17489	1,159
21022	1,159
27935	1,159
19261	1,159
26047	1,158
28030	1,158
24954	1,158
14861	1,158
14773	1,158
20348	1,158
26990	1,157
15567	1,157
17664	1,157
18810	1,157
21771	1,157
18564	1,157
15666	1,157
14809	1,157
16336	1,156
31854	1,156
17258	1,156
32601	1,156
16519	1,156
19814	1,156
30593	1,156
15580	1,156
27854	1,156

Sum of distance
broken down by
starttime Year
vs. bikeid.

Average
distance
in miles
that a
bike is
ridden

bikeid	start.. 2018
26907	1,156
15824	1,156
19205	1,155
15724	1,155
16325	1,155
16457	1,155
27431	1,155
15176	1,155
30067	1,155
20809	1,154
15327	1,154
34309	1,154
25304	1,154
14842	1,154
18096	1,154
16341	1,154
20210	1,154
24875	1,154
18928	1,154
19084	1,154
17453	1,153
15298	1,153
25523	1,153
25992	1,153
14982	1,153
18592	1,153
24824	1,153
28404	1,153
21025	1,153
29025	1,153
26098	1,153
19235	1,153
18549	1,153
31081	1,153
30851	1,153
18903	1,152
14769	1,152
17710	1,152
30351	1,152

Sum of distance
broken down by
starttime Year
vs. bikeid.

Average distance in miles that a bike is ridden

bikeid	start.. 2018
34844	1,152
15794	1,152
33593	1,152
19590	1,152
27071	1,152
15325	1,152
26996	1,152
20977	1,152
21012	1,152
21575	1,152
30510	1,151
20276	1,151
17342	1,151
25438	1,151
14597	1,151
29060	1,151
18788	1,151
14767	1,151
18094	1,151
28407	1,151
17540	1,151
25781	1,151
15346	1,151
16877	1,150
16393	1,150
16512	1,150
28887	1,150
31490	1,150
18837	1,150
21538	1,150
31304	1,150
27285	1,150
15024	1,149
32587	1,149
21361	1,149
26392	1,149
16530	1,149
16383	1,149
16793	1,149

Sum of distance
broken down by
starttime Year
vs. bikeid.

Average distance in miles that a bike is ridden

bikeid	start.. 2018
14975	1,149
20686	1,149
19372	1,149
16919	1,149
17269	1,149
32748	1,149
20152	1,148
14578	1,148
15252	1,148
30422	1,148
15495	1,148
20781	1,148
25985	1,148
17042	1,148
21536	1,148
25157	1,148
33462	1,148
26960	1,148
32256	1,148
33079	1,148
20773	1,148
16623	1,147
17889	1,147
28131	1,147
14910	1,147
28825	1,147
18974	1,147
28170	1,147
28735	1,147
25718	1,147
16974	1,147
32888	1,147
18655	1,147
15596	1,146
15131	1,146
30184	1,146
25348	1,146
19821	1,146
16638	1,146

Sum of distance
broken down by
starttime Year
vs. bikeid.

Average distance in miles that a bike is ridden

bikeid	start.. 2018
30358	1,146
25770	1,146
27082	1,146
15012	1,146
27152	1,145
34693	1,145
19090	1,145
15998	1,145
19240	1,145
24808	1,145
30110	1,145
21624	1,145
28749	1,145
15706	1,145
30061	1,145
21329	1,144
25047	1,144
17924	1,144
18793	1,144
30989	1,144
18934	1,144
20293	1,144
19633	1,144
30557	1,144
15687	1,144
31060	1,144
31006	1,144
17610	1,143
17771	1,143
19328	1,143
15161	1,143
16804	1,143
19881	1,143
16364	1,142
18768	1,142
24995	1,142
19784	1,142
19991	1,142
15855	1,142

Sum of distance
broken down by
starttime Year
vs. bikeid.

Average
distance
in miles
that a
bike is
ridden

bikeid	start.. 2018
27031	1,142
28472	1,142
19561	1,141
17827	1,141
33053	1,141
27918	1,141
20130	1,141
20719	1,141
18603	1,141
19295	1,141
30273	1,141
15057	1,141
21360	1,141
16476	1,140
16017	1,140
28778	1,140
16239	1,140
18191	1,140
20111	1,140
24968	1,140
21052	1,140
32704	1,140
30181	1,140
27675	1,140
25622	1,140
19482	1,139
20599	1,139
20207	1,139
16574	1,139
24760	1,139
15220	1,139
18271	1,139
17096	1,139
21572	1,139
19995	1,138
15865	1,138
17100	1,138
16462	1,138
19257	1,138

Sum of distance
broken down by
starttime Year
vs. bikeid.

Average
distance
in miles
that a
bike is
ridden

bikeid	start.. 2018
15695	1,138
25066	1,138
28760	1,138
18156	1,138
19074	1,138
30062	1,138
26884	1,137
18071	1,137
18800	1,137
28508	1,137
14863	1,137
19809	1,137
34673	1,137
21587	1,136
28955	1,136
14598	1,136
17263	1,136
19528	1,136
26095	1,136
18343	1,136
15733	1,136
20826	1,135
16582	1,135
14987	1,135
17759	1,135
21509	1,135
19348	1,135
20326	1,135
17714	1,135
27232	1,135
24966	1,135
16958	1,135
32409	1,134
26739	1,134
31014	1,134
27605	1,134
21267	1,134
32936	1,134
17948	1,134

Sum of distance
broken down by
starttime Year
vs. bikeid.

Average distance in miles that a bike is ridden

bikeid	start.. 2018
26891	1,134
30577	1,133
17605	1,133
34683	1,133
15032	1,133
16950	1,133
20900	1,133
25597	1,133
20083	1,133
25155	1,133
15433	1,133
28149	1,133
16856	1,132
28863	1,132
15007	1,132
19355	1,132
31233	1,132
17558	1,132
19509	1,132
15888	1,132
21489	1,132
18116	1,132
31267	1,131
20945	1,131
18420	1,131
17337	1,131
19917	1,131
20589	1,131
26730	1,131
30755	1,131
21506	1,131
19279	1,130
27557	1,130
17878	1,130
17092	1,130
18220	1,130
15193	1,130
32029	1,130
30356	1,129

Sum of distance
broken down by
starttime Year
vs. bikeid.

Average distance in miles that a bike is ridden

bikeid	start.. 2018
20221	1,129
20772	1,129
30852	1,129
32168	1,129
17971	1,129
15194	1,129
15740	1,129
20230	1,129
25547	1,129
16164	1,129
14936	1,129
30252	1,128
26112	1,128
30395	1,128
25015	1,128
30785	1,128
15808	1,128
33191	1,128
27514	1,128
17223	1,128
30024	1,127
28449	1,127
21398	1,127
25148	1,127
28932	1,127
25755	1,127
15897	1,127
31229	1,127
28930	1,127
18457	1,126
20374	1,126
26794	1,126
30455	1,126
18449	1,126
30253	1,126
17496	1,126
34794	1,126
20269	1,126
21454	1,126

Sum of distance
broken down by
starttime Year
vs. bikeid.

Average
distance
in miles
that a
bike is
ridden

bikeid	start.. 2018
27112	1,126
28263	1,126
18087	1,125
18459	1,125
26377	1,125
26010	1,125
21142	1,125
17095	1,125
19454	1,125
14938	1,125
19100	1,125
20967	1,124
16709	1,124
26894	1,124
26491	1,124
19423	1,124
20836	1,124
15042	1,124
20171	1,124
15938	1,124
21133	1,124
20511	1,124
28259	1,124
29957	1,124
20294	1,124
15369	1,124
20541	1,124
17436	1,124
18031	1,124
17977	1,123
21209	1,123
16242	1,123
31605	1,123
19580	1,123
14760	1,123
26590	1,123
27794	1,123
18197	1,123
18182	1,123

Sum of distance
broken down by
starttime Year
vs. bikeid.

Average
distance
in miles
that a
bike is
ridden

bikeid	start.. 2018
19352	1,123
21085	1,123
16909	1,123
21116	1,123
34115	1,122
28902	1,122
15135	1,122
18659	1,122
20023	1,122
21055	1,122
17869	1,122
26012	1,122
19129	1,122
21518	1,121
15512	1,121
29374	1,121
28764	1,121
34814	1,121
16821	1,121
15125	1,121
19297	1,121
19432	1,121
19331	1,120
20603	1,120
18992	1,120
18673	1,120
30758	1,120
28669	1,120
16103	1,119
16798	1,119
16779	1,119
25367	1,119
26857	1,119
25153	1,119
14603	1,118
34849	1,118
21283	1,118
16905	1,118
15428	1,118

Sum of distance
broken down by
starttime Year
vs. bikeid.

Average
distance
in miles
that a
bike is
ridden

bikeid	start.. 2018
16185	1,118
29979	1,118
17187	1,118
33362	1,118
30871	1,117
15354	1,117
33138	1,117
26666	1,117
20035	1,117
16945	1,117
19397	1,117
16107	1,117
17552	1,117
20638	1,117
27126	1,117
25650	1,116
19363	1,116
16757	1,116
14883	1,116
18379	1,116
31855	1,116
19146	1,116
21635	1,116
26102	1,115
21393	1,115
19567	1,115
21274	1,115
21077	1,115
29007	1,115
14829	1,115
24815	1,115
19584	1,115
15541	1,115
19206	1,114
21664	1,114
21374	1,114
20895	1,114
14761	1,114
15609	1,114

Sum of distance
broken down by
starttime Year
vs. bikeid.

Average
distance
in miles
that a
bike is
ridden

bikeid	start.. 2018
33956	1,114
15117	1,114
15836	1,114
24836	1,114
28958	1,114
29396	1,113
16441	1,113
16507	1,113
19018	1,113
25033	1,113
15657	1,113
15240	1,113
25350	1,113
28523	1,112
32727	1,112
20712	1,112
30877	1,112
30555	1,112
17599	1,112
15188	1,112
15602	1,112
18701	1,112
19574	1,112
20573	1,112
16018	1,111
16424	1,111
19027	1,111
20245	1,111
28923	1,111
18013	1,111
26088	1,110
19345	1,110
16955	1,110
25116	1,110
19883	1,110
15181	1,110
28480	1,110
28777	1,110
20815	1,110

Sum of distance
broken down by
starttime Year
vs. bikeid.

Average
distance
in miles
that a
bike is
ridden

bikeid	start.. 2018
19114	1,110
21525	1,110
16155	1,109
20154	1,109
25989	1,109
21159	1,109
14904	1,109
30255	1,109
18528	1,109
21443	1,109
14833	1,109
15008	1,108
19530	1,108
27160	1,108
27903	1,108
25397	1,108
19526	1,108
20990	1,108
20957	1,107
18500	1,107
29318	1,107
18683	1,107
15790	1,107
17956	1,107
25513	1,107
20538	1,106
18004	1,106
20102	1,106
25563	1,106
17056	1,106
17434	1,106
17372	1,106
26607	1,106
25306	1,106
16627	1,106
17482	1,105
31451	1,105
19519	1,105
26954	1,105

Sum of distance
broken down by
starttime Year
vs. bikeid.

Average distance in miles that a bike is ridden

bikeid	start.. 2018
28787	1,105
14567	1,105
19302	1,105
21444	1,105
14634	1,105
18621	1,104
18440	1,104
27296	1,104
18841	1,104
21114	1,104
30472	1,104
19734	1,104
19292	1,104
18859	1,104
17450	1,104
20356	1,104
21435	1,104
18519	1,104
15854	1,103
25215	1,103
15016	1,103
18766	1,103
16345	1,103
34345	1,103
26541	1,103
19469	1,103
30615	1,103
21460	1,103
15520	1,103
17186	1,103
27255	1,103
17048	1,103
25595	1,102
14835	1,102
19225	1,102
17392	1,101
14992	1,101
34348	1,101
16615	1,101

Sum of distance
broken down by
starttime Year
vs. bikeid.

Average
distance
in miles
that a
bike is
ridden

bikeid	start.. 2018
18277	1,101
18874	1,101
30953	1,101
17677	1,101
25251	1,101
18954	1,101
30023	1,101
15208	1,101
17767	1,101
18698	1,101
34774	1,101
27271	1,100
19491	1,100
19171	1,100
16038	1,100
16820	1,100
30461	1,100
18989	1,100
15431	1,100
26918	1,100
17636	1,100
15357	1,100
15922	1,100
20760	1,100
30911	1,099
25249	1,099
32172	1,099
17191	1,099
15719	1,099
28960	1,099
17300	1,099
26674	1,099
18482	1,099
29382	1,099
25667	1,099
21241	1,098
14955	1,098
19476	1,098
21211	1,098

Sum of distance
broken down by
starttime Year
vs. bikeid.

Average distance in miles that a bike is ridden

bikeid	start.. 2018
15593	1,098
16348	1,098
25255	1,097
17331	1,097
24962	1,097
27170	1,097
20201	1,097
17058	1,096
25968	1,096
16949	1,096
18633	1,096
19078	1,095
25407	1,095
21207	1,095
15055	1,095
30406	1,095
14924	1,095
25051	1,095
18479	1,095
15574	1,095
30200	1,095
25824	1,094
25129	1,094
27002	1,094
16272	1,094
21046	1,094
34697	1,094
18625	1,094
20257	1,094
21354	1,094
34276	1,094
27833	1,094
17227	1,094
17279	1,093
16976	1,093
30140	1,093
28465	1,093
25649	1,093
17751	1,093

Sum of distance
broken down by
starttime Year
vs. bikeid.

Average distance in miles that a bike is ridden

bikeid	start.. 2018
17778	1,093
21452	1,093
27029	1,093
26429	1,093
19502	1,093
17217	1,093
21143	1,093
21466	1,093
17557	1,093
33988	1,093
25199	1,093
21389	1,092
21247	1,092
16906	1,092
29813	1,092
17079	1,092
20046	1,092
26628	1,092
22572	1,092
25133	1,092
20743	1,092
21282	1,092
17645	1,092
18521	1,092
34787	1,091
17823	1,091
14601	1,091
29748	1,091
30169	1,091
26117	1,091
15114	1,091
15349	1,091
26987	1,091
25849	1,091
19480	1,091
24889	1,091
20768	1,090
17690	1,090
16160	1,090

Sum of distance
broken down by
starttime Year
vs. bikeid.

Average distance in miles that a bike is ridden

bikeid	start.. 2018
15040	1,090
17503	1,090
21271	1,090
20253	1,090
33305	1,089
25353	1,089
21521	1,089
26609	1,089
19386	1,089
18003	1,089
30882	1,089
34727	1,088
17350	1,088
25446	1,088
16168	1,088
19684	1,088
34688	1,088
26896	1,088
15091	1,088
28567	1,088
15391	1,087
15463	1,087
16241	1,087
15479	1,087
16330	1,087
18118	1,087
16511	1,087
18128	1,087
21638	1,086
26526	1,086
16015	1,086
19416	1,086
21214	1,086
18575	1,086
21231	1,086
17305	1,086
17440	1,085
25634	1,085
15809	1,085

Sum of distance
broken down by
starttime Year
vs. bikeid.

Average distance in miles that a bike is ridden

bikeid	start.. 2018
30724	1,085
16809	1,085
18581	1,085
16238	1,085
17161	1,085
16069	1,085
16881	1,085
19646	1,085
30886	1,085
19572	1,085
17292	1,085
21308	1,085
16743	1,085
33463	1,085
25239	1,084
34858	1,084
21132	1,084
16567	1,084
21620	1,084
17268	1,084
15722	1,084
26848	1,084
28909	1,084
15612	1,083
14600	1,083
15043	1,083
26328	1,083
21494	1,083
15953	1,083
18012	1,083
18965	1,083
19293	1,082
17347	1,082
24336	1,082
16277	1,082
34252	1,082
27597	1,082
18169	1,081
20323	1,081

Sum of distance
broken down by
starttime Year
vs. bikeid.

Average distance in miles that a bike is ridden

bikeid	start.. 2018
20208	1,081
26838	1,081
30160	1,081
30442	1,081
21322	1,081
15216	1,081
15449	1,080
15597	1,080
16176	1,080
21390	1,080
15424	1,080
25275	1,080
15868	1,080
16305	1,080
20545	1,080
26947	1,079
21005	1,079
27732	1,079
25805	1,079
18839	1,079
21026	1,079
26146	1,079
30478	1,079
21195	1,079
16961	1,079
17747	1,079
15030	1,079
18374	1,078
14972	1,078
18840	1,078
14907	1,078
14722	1,078
17075	1,077
15828	1,077
15140	1,077
20347	1,077
21108	1,077
26065	1,077
20540	1,077

Sum of distance
broken down by
starttime Year
vs. bikeid.

Average
distance
in miles
that a
bike is
ridden

bikeid	start.. 2018
21619	1,077
20688	1,076
26539	1,076
25058	1,075
28409	1,075
17910	1,075
28133	1,075
19294	1,075
28562	1,075
20256	1,075
15894	1,075
16480	1,074
32983	1,074
29882	1,074
18915	1,074
19472	1,074
15984	1,074
21045	1,074
16830	1,074
20017	1,073
20586	1,073
20147	1,073
16043	1,073
17125	1,073
16855	1,073
15827	1,072
26935	1,072
19806	1,072
32141	1,072
33292	1,072
15480	1,072
20621	1,072
29994	1,072
17303	1,072
17649	1,072
19683	1,072
30896	1,072
15713	1,071
17800	1,071

Sum of distance
broken down by
starttime Year
vs. bikeid.

Average distance in miles that a bike is ridden

bikeid	start.. 2018
15886	1,071
27234	1,071
28954	1,071
16311	1,071
16728	1,071
29354	1,071
18518	1,071
25128	1,071
18818	1,071
33907	1,071
21591	1,070
18356	1,070
15869	1,070
30054	1,070
25986	1,070
15209	1,070
28633	1,070
16090	1,070
29194	1,070
18151	1,070
28704	1,070
33781	1,070
20284	1,070
19356	1,070
24819	1,069
20114	1,069
21253	1,069
16580	1,069
20109	1,069
17276	1,069
18794	1,069
33950	1,069
19834	1,068
14630	1,068
15962	1,068
16884	1,068
15360	1,068
18060	1,068
18386	1,068

Sum of distance
broken down by
starttime Year
vs. bikeid.

Average distance in miles that a bike is ridden

bikeid	start.. 2018
30137	1,068
25173	1,068
14966	1,068
28619	1,067
18694	1,067
27494	1,067
19430	1,067
30773	1,067
25812	1,067
34400	1,067
20759	1,067
16739	1,066
21044	1,066
27073	1,066
33610	1,066
14743	1,066
19213	1,066
18531	1,066
17040	1,066
17585	1,066
18221	1,066
18070	1,066
26332	1,066
26967	1,066
14532	1,066
17431	1,066
15513	1,065
32345	1,065
16421	1,065
20791	1,065
21577	1,065
17594	1,065
16520	1,065
16414	1,065
26808	1,065
15342	1,065
20108	1,065
21235	1,065
19473	1,065

Sum of distance
broken down by
starttime Year
vs. bikeid.

Average distance in miles that a bike is ridden

bikeid	start.. 2018
21129	1,065
17266	1,064
34855	1,064
16066	1,064
21639	1,064
27272	1,064
21459	1,064
30887	1,064
20959	1,064
28025	1,064
15540	1,063
19586	1,063
21475	1,063
15956	1,063
18144	1,063
19178	1,063
27589	1,063
25677	1,063
14823	1,063
18102	1,063
20560	1,063
21331	1,062
31172	1,062
20231	1,062
33193	1,062
27088	1,062
29034	1,062
16637	1,062
14945	1,062
17474	1,062
25011	1,062
14720	1,061
30918	1,061
21170	1,061
28856	1,061
14592	1,061
19500	1,061
15940	1,061
19659	1,061

Sum of distance
broken down by
starttime Year
vs. bikeid.

Average distance in miles that a bike is ridden

bikeid	start.. 2018
17706	1,061
19888	1,061
18922	1,060
33965	1,060
25485	1,060
30408	1,060
20766	1,060
14691	1,060
27046	1,060
21456	1,060
18787	1,060
31522	1,060
34399	1,059
18370	1,059
30180	1,059
16753	1,059
26322	1,059
16606	1,059
15949	1,059
17590	1,059
34932	1,059
21084	1,059
25638	1,059
17855	1,058
17289	1,058
30678	1,058
14656	1,058
16199	1,058
25000	1,058
15031	1,058
30011	1,058
32603	1,058
27182	1,058
16973	1,057
26759	1,057
14599	1,057
15775	1,057
24835	1,057
19046	1,057

Sum of distance
broken down by
starttime Year
vs. bikeid.

Average distance in miles that a bike is ridden

bikeid	start.. 2018
24952	1,057
19136	1,057
17467	1,057
29071	1,057
21576	1,056
17508	1,056
21297	1,056
18427	1,056
28638	1,056
31446	1,056
15022	1,056
17856	1,056
15203	1,056
28457	1,055
27499	1,055
17789	1,055
21166	1,055
19085	1,055
15698	1,055
34288	1,055
21106	1,055
34040	1,055
20935	1,055
16259	1,055
18853	1,055
16887	1,055
14771	1,054
19340	1,054
16406	1,054
26725	1,054
30782	1,054
24959	1,054
19614	1,054
15904	1,054
31637	1,053
18310	1,053
17298	1,053
30187	1,053
16538	1,053

Sum of distance
broken down by
starttime Year
vs. bikeid.

Average distance in miles that a bike is ridden

bikeid	start.. 2018
26571	1,053
17826	1,053
33331	1,052
26453	1,052
17502	1,052
17157	1,052
27529	1,052
29328	1,052
18133	1,052
21695	1,052
19150	1,052
25146	1,052
27992	1,051
16452	1,051
24864	1,051
16811	1,051
31882	1,051
26945	1,051
20503	1,051
21396	1,050
33866	1,050
19043	1,050
21010	1,050
30215	1,050
28686	1,050
20010	1,050
25703	1,050
14916	1,050
20797	1,050
19477	1,049
18641	1,049
15021	1,049
15149	1,049
28053	1,049
17422	1,049
24969	1,049
26753	1,049
33295	1,049
30319	1,049

Sum of distance
broken down by
starttime Year
vs. bikeid.

Average distance in miles that a bike is ridden

bikeid	start.. 2018
26363	1,049
20880	1,049
29846	1,048
15667	1,048
18784	1,048
18562	1,048
21628	1,048
26617	1,048
15877	1,048
15937	1,048
16833	1,048
26086	1,047
16863	1,047
20974	1,047
26040	1,047
14738	1,047
18860	1,047
30582	1,047
21590	1,046
25810	1,046
30766	1,046
18856	1,046
15559	1,046
21061	1,046
24763	1,046
16397	1,046
21571	1,046
21328	1,046
31328	1,046
14706	1,046
27855	1,046
30707	1,046
16278	1,046
25277	1,046
20162	1,046
18323	1,045
25798	1,045
29116	1,045
25135	1,045

Sum of distance
broken down by
starttime Year
vs. bikeid.

Average distance in miles that a bike is ridden

bikeid	start.. 2018
20213	1,045
25115	1,045
15372	1,045
19705	1,044
19478	1,044
15465	1,044
26618	1,044
33401	1,044
25717	1,044
28276	1,044
17166	1,043
28451	1,043
34857	1,043
32445	1,043
17734	1,043
31103	1,043
30123	1,042
19330	1,042
15741	1,042
26972	1,042
32234	1,042
16649	1,042
33986	1,042
21250	1,042
15622	1,042
20730	1,041
16279	1,041
17684	1,041
16828	1,041
18226	1,041
28043	1,040
30155	1,040
29383	1,040
25495	1,040
34780	1,040
16835	1,040
19587	1,040
15060	1,040
16396	1,040

Sum of distance
broken down by
starttime Year
vs. bikeid.

Average distance in miles that a bike is ridden

bikeid	start.. 2018
16150	1,040
25237	1,039
28849	1,039
14530	1,039
19021	1,039
24833	1,038
15315	1,038
26478	1,038
19899	1,038
18315	1,038
18739	1,037
25121	1,037
18900	1,037
16575	1,037
16994	1,037
30292	1,037
14895	1,037
17611	1,037
32841	1,037
19871	1,037
34659	1,037
18692	1,037
27157	1,037
17562	1,036
17713	1,036
25433	1,036
16937	1,036
20806	1,036
18236	1,036
27397	1,036
28586	1,036
15677	1,036
21351	1,036
17788	1,036
16205	1,035
17631	1,035
28802	1,035
17868	1,035
30936	1,035

Sum of distance
broken down by
starttime Year
vs. bikeid.

Average distance in miles that a bike is ridden

bikeid	start.. 2018
17120	1,035
18408	1,035
19408	1,035
25401	1,034
20952	1,034
27053	1,034
20663	1,034
14882	1,034
14608	1,034
30573	1,034
33391	1,034
19407	1,034
21161	1,033
32342	1,033
20249	1,033
17960	1,033
21186	1,033
28401	1,033
17335	1,033
30916	1,033
21615	1,032
16706	1,032
21678	1,032
17697	1,032
21519	1,032
18894	1,031
26927	1,031
30793	1,031
26455	1,031
19072	1,031
34772	1,031
28848	1,031
20823	1,031
30305	1,030
20353	1,030
33214	1,030
30775	1,030
18524	1,030
30468	1,030

Sum of distance
broken down by
starttime Year
vs. bikeid.

Average distance in miles that a bike is ridden

bikeid	start.. 2018
29037	1,030
25186	1,030
15505	1,030
25916	1,030
25644	1,030
18762	1,029
17691	1,029
18969	1,029
19237	1,029
19333	1,029
20272	1,029
28737	1,028
16660	1,028
18111	1,028
17676	1,028
21155	1,028
19702	1,028
16208	1,028
15595	1,028
21169	1,027
20144	1,027
18051	1,027
14899	1,027
18573	1,027
20812	1,027
17688	1,027
17232	1,026
15856	1,026
15620	1,026
14937	1,026
20360	1,025
15711	1,025
17110	1,025
17586	1,025
16834	1,025
17579	1,025
28312	1,025
19083	1,025
20864	1,024

Sum of distance
broken down by
starttime Year
vs. bikeid.

Average distance in miles that a bike is ridden

bikeid	start.. 2018
30393	1,024
21198	1,024
28105	1,024
16566	1,024
20585	1,024
26846	1,024
17724	1,023
18199	1,023
20304	1,023
28791	1,023
27755	1,023
25038	1,023
15911	1,022
32120	1,022
20338	1,022
29401	1,022
25264	1,022
26641	1,022
18135	1,022
20187	1,022
17927	1,022
17074	1,022
17837	1,022
19610	1,021
21087	1,021
17812	1,021
34808	1,021
25050	1,021
25012	1,021
32468	1,021
18248	1,021
31621	1,020
15096	1,020
15395	1,020
21292	1,020
26959	1,020
21422	1,020
19677	1,020
35088	1,020

Sum of distance
broken down by
starttime Year
vs. bikeid.

Average distance in miles that a bike is ridden

bikeid	start.. 2018
18061	1,020
31069	1,019
18782	1,019
34113	1,019
17352	1,018
20149	1,018
16963	1,018
19803	1,018
21294	1,018
20736	1,018
15429	1,017
15412	1,017
30552	1,017
25939	1,017
29134	1,017
21545	1,016
28206	1,016
16120	1,016
15510	1,016
15382	1,016
25310	1,016
17699	1,016
15776	1,016
25502	1,016
18043	1,016
30537	1,015
26329	1,015
26734	1,015
26389	1,015
18605	1,015
32562	1,015
17071	1,014
18259	1,014
15314	1,014
14698	1,014
24816	1,014
27931	1,013
17236	1,013
32997	1,013

Sum of distance
broken down by
starttime Year
vs. bikeid.

Average
distance
in miles
that a
bike is
ridden

bikeid	start.. 2018
16733	1,013
19863	1,013
18727	1,013
19919	1,013
32477	1,013
19218	1,013
18990	1,013
16991	1,012
26325	1,012
20068	1,012
17695	1,012
21002	1,012
15762	1,012
20754	1,012
15504	1,012
17679	1,012
21201	1,012
21038	1,011
25688	1,011
21760	1,011
20996	1,011
15662	1,011
26493	1,011
20043	1,011
28001	1,011
17838	1,010
25656	1,010
14664	1,010
16667	1,010
31329	1,010
19199	1,010
16381	1,010
16669	1,009
27045	1,009
34723	1,009
21102	1,009
20262	1,009
27580	1,009
18206	1,009

Sum of distance
broken down by
starttime Year
vs. bikeid.

Average distance in miles that a bike is ridden

bikeid	start.. 2018
18355	1,008
17568	1,008
16172	1,008
17238	1,008
20973	1,008
16979	1,008
16925	1,008
28903	1,008
15254	1,008
20526	1,007
17057	1,007
20958	1,007
16183	1,007
20818	1,007
16880	1,007
34728	1,007
17499	1,007
16960	1,007
15623	1,006
18892	1,006
16061	1,006
30300	1,006
17858	1,006
17512	1,006
19830	1,006
16385	1,006
15023	1,006
20948	1,006
18620	1,006
19694	1,006
16703	1,006
28154	1,005
16298	1,005
25297	1,005
18632	1,005
14594	1,005
17066	1,005
27952	1,005
30921	1,005

Sum of distance
broken down by
starttime Year
vs. bikeid.

Average distance in miles that a bike is ridden

bikeid	start.. 2018
20720	1,004
20243	1,004
21363	1,004
20729	1,004
17416	1,004
26622	1,004
18781	1,004
14640	1,004
21051	1,004
15918	1,003
15326	1,003
25731	1,003
21307	1,003
20956	1,003
21083	1,002
17564	1,002
31011	1,002
17488	1,002
16948	1,002
20053	1,002
17696	1,002
16654	1,001
31005	1,001
20054	1,001
34658	1,001
28052	1,001
20521	1,001
21617	1,001
19022	1,000
34653	1,000
17458	1,000
14854	1,000
19489	1,000
19252	1,000
16426	1,000
20539	1,000
19672	999
16599	999
32611	999

Sum of distance
broken down by
starttime Year
vs. bikeid.

Average
distance
in miles
that a
bike is
ridden

bikeid	start.. 2018
18474	999
17446	999
18869	999
33623	999
16677	999
16009	998
29998	998
15555	998
19403	998
27955	998
19761	998
18403	998
17565	998
15005	998
26367	997
18539	997
14632	997
18492	997
19627	997
30976	997
34798	997
20136	997
25013	997
32435	997
18580	996
26368	996
17593	996
21405	996
16721	996
19527	996
17913	996
19864	996
34663	996
16042	996
16045	995
27014	995
16467	995
16596	995
15292	995

Sum of distance
broken down by
starttime Year
vs. bikeid.

Average distance in miles that a bike is ridden

bikeid	start.. 2018
31800	994
17953	994
19053	994
26035	994
14918	994
33111	994
18651	994
20694	994
25507	994
16673	994
25196	994
16402	994
16711	993
18503	993
19729	993
18893	993
17371	993
15768	993
18537	993
30048	993
14785	992
17245	992
19173	992
32046	992
20851	992
19392	992
34795	992
17132	992
15671	992
18261	992
19457	991
17650	991
19964	991
18522	991
15078	991
25557	991
30664	991
30394	991
25588	991

Sum of distance
broken down by
starttime Year
vs. bikeid.

Average
distance
in miles
that a
bike is
ridden

bikeid	start.. 2018
16502	991
19194	990
14824	990
16865	990
21264	990
18207	990
30101	990
34271	990
18399	990
14615	989
30856	989
20092	989
26929	989
14976	989
16158	989
15655	989
15126	989
18252	989
16879	989
27515	989
17321	989
16065	989
20059	988
16148	988
15223	988
15122	988
24983	988
20566	988
21556	987
34685	987
21511	987
18208	987
17003	987
16509	987
30377	987
26975	987
21358	987
18591	987
15514	987

Sum of distance
broken down by
starttime Year
vs. bikeid.

Average distance in miles that a bike is ridden

bikeid	start.. 2018
16978	987
30269	986
31965	986
34951	986
17401	986
34748	986
31147	986
14563	985
20814	985
28810	985
14607	985
14762	985
21210	984
17505	984
26903	984
25170	984
17454	984
29131	984
14820	983
14534	983
34806	983
16251	983
34745	983
20170	983
18722	983
32835	982
28983	982
24934	982
25176	982
18472	982
20375	982
20657	982
16487	982
15738	982
17661	981
18910	981
16873	981
16818	981
35132	981

Sum of distance
broken down by
starttime Year
vs. bikeid.

Average
distance
in miles
that a
bike is
ridden

bikeid	start.. 2018
14892	981
26636	981
16070	981
18293	981
21643	981
26397	980
18757	980
15333	980
16573	980
16803	980
16291	980
20097	980
26998	980
27665	980
15375	979
19306	979
18378	979
15725	978
25057	978
27600	978
34254	978
35099	978
19623	978
18851	978
25114	978
15336	977
28285	977
18313	977
20732	977
30600	977
17530	977
14948	977
16796	977
27089	977
21212	977
16376	976
29997	976
14806	976
18889	976

Sum of distance
broken down by
starttime Year
vs. bikeid.

Average
distance
in miles
that a
bike is
ridden

bikeid	start.. 2018
27024	976
18779	976
19745	976
20884	976
34810	976
20834	976
15065	976
31661	976
20350	976
31771	975
16889	975
30764	975
14944	975
18276	975
17387	975
16874	975
25368	975
34988	975
15029	974
26480	974
28261	974
30068	974
19370	974
15901	974
16663	973
25673	973
33430	973
26080	973
15919	973
27027	973
17550	973
25617	973
16386	972
34933	972
18008	972
27534	972
20003	972
14718	972
15074	972

Sum of distance
broken down by
starttime Year
vs. bikeid.

Average
distance
in miles
that a
bike is
ridden

bikeid	start.. 2018
20693	972
17490	972
17084	971
21548	971
16460	971
18527	971
30144	971
15356	970
24807	970
21392	970
16870	970
14890	970
34168	970
27162	970
31742	970
20209	970
21003	970
19553	969
29757	969
35037	969
34339	969
18347	969
35436	969
20086	969
16658	969
20138	969
33564	969
26911	969
17741	969
34306	969
15585	969
18157	969
17638	969
21233	968
24834	968
19070	968
25469	968
14797	968
15316	968

Sum of distance
broken down by
starttime Year
vs. bikeid.

Average
distance
in miles
that a
bike is
ridden

bikeid	start.. 2018
34758	967
30433	967
19878	967
16191	967
18599	967
19997	967
20237	967
18331	967
18629	967
18270	966
34211	966
14677	966
29098	966
18467	966
16129	965
26144	965
18878	965
17123	965
15430	965
17373	964
35435	964
14980	964
16236	964
21455	964
21607	964
18025	964
17511	964
19868	963
18716	963
19284	963
25769	963
25738	963
19769	963
32922	963
20845	963
21513	963
28421	962
14717	962
20261	962

Sum of distance
broken down by
starttime Year
vs. bikeid.

Average
distance
in miles
that a
bike is
ridden

bikeid	start.. 2018
27472	962
25888	962
26680	962
20175	962
18777	962
19147	962
19810	961
14759	961
27007	961
18774	961
17484	961
19780	961
15211	961
15095	961
35208	961
17567	961
30450	961
16276	961
19103	961
18728	960
19571	960
18006	960
19158	960
27039	960
17406	960
17141	960
17733	960
20939	960
19303	960
19357	960
20522	959
18489	959
17719	959
19783	959
18476	959
25837	959
18535	959
21345	959
18198	959

Sum of distance
broken down by
starttime Year
vs. bikeid.

Average distance in miles that a bike is ridden

bikeid	start.. 2018
17596	959
35021	959
20690	958
17287	958
32867	958
18567	958
25935	958
19771	958
17199	958
18280	958
21165	958
29559	958
20067	958
20137	958
18074	957
19882	957
28337	957
26015	957
18042	957
20577	957
16497	957
18209	956
17527	956
26030	956
29891	956
21230	956
35290	956
14851	956
17244	956
25296	956
26820	956
16708	956
25973	956
35367	955
18382	955
16099	955
19743	955
18872	954
15185	954

Sum of distance
broken down by
starttime Year
vs. bikeid.

Average
distance
in miles
that a
bike is
ridden

bikeid	start.. 2018
20718	954
20112	954
17324	954
31126	954
25587	954
33299	954
31288	954
17509	954
31587	954
14853	954
15388	954
31064	954
18466	954
15048	954
15398	953
29048	953
27838	953
17637	953
25976	953
30008	953
20142	953
24941	952
30342	952
15183	951
21234	951
25124	951
34927	951
32916	951
28592	951
19334	951
34937	951
16171	951
16875	950
19956	950
17050	950
35366	950
25059	950
34108	950
18861	950

Sum of distance
broken down by
starttime Year
vs. bikeid.

Average
distance
in miles
that a
bike is
ridden

bikeid	start.. 2018
18955	950
28595	949
16195	949
16292	949
19595	949
15105	948
18018	948
25633	948
19305	948
34919	948
17866	948
16225	948
16446	948
17285	948
16587	947
24814	947
16503	947
19629	947
24863	947
17277	947
30487	947
19908	946
21062	946
30524	946
18153	946
26420	946
20163	946
27050	946
20247	946
20721	946
15587	946
17521	946
20656	945
34819	945
30725	945
14613	945
21442	944
18336	944
15573	944

Sum of distance
broken down by
starttime Year
vs. bikeid.

Average
distance
in miles
that a
bike is
ridden

bikeid	start.. 2018
18100	944
19286	944
20745	944
19828	944
26017	944
21508	944
16653	944
27479	944
18215	943
16859	943
15195	943
26386	943
19323	943
25524	943
34984	943
26895	943
16594	943
29897	943
35364	942
21395	942
35115	942
15279	942
14793	942
27715	942
27845	942
26836	942
16570	942
21137	942
15115	941
15528	941
17845	941
34824	941
21382	941
20070	941
15207	941
20610	941
15472	940
30162	940
16826	940

Sum of distance
broken down by
starttime Year
vs. bikeid.

Average
distance
in miles
that a
bike is
ridden

bikeid	start.. 2018
24792	940
19811	939
35440	939
32595	939
15885	939
17208	939
15444	939
34705	939
16853	939
35035	939
21183	939
19234	939
29923	938
16040	938
19679	938
34823	938
17203	938
30267	938
24994	937
24810	937
15961	937
20556	937
21473	937
17122	937
16981	937
15352	937
27965	937
31280	937
15116	936
18545	936
15875	936
25432	936
20110	936
32553	936
30870	936
16895	936
16551	935
20160	935
19282	935

Sum of distance
broken down by
starttime Year
vs. bikeid.

Average
distance
in miles
that a
bike is
ridden

bikeid	start.. 2018
16744	935
16825	935
17968	935
15537	935
25108	935
15093	935
15045	935
16016	934
15699	934
19916	934
35033	934
14879	934
26442	934
19058	934
15709	934
25501	934
16253	934
18764	934
17369	934
17210	933
19439	933
21071	933
35063	933
21677	933
16612	933
14672	933
18353	933
17113	933
25039	932
16024	932
17992	932
31549	932
25948	932
19816	932
15645	932
17698	932
15004	932
21237	932
19829	932

Sum of distance
broken down by
starttime Year
vs. bikeid.

Average distance in miles that a bike is ridden

bikeid	start.. 2018
18831	931
19497	931
20118	931
16899	931
28296	931
32999	931
19975	930
25592	930
20685	930
35112	930
17821	930
35042	930
21218	930
34962	930
21533	930
30787	929
19613	929
19577	928
25779	928
15469	928
15864	928
17918	928
15844	927
15651	927
30942	927
19337	927
21326	927
15715	927
18050	927
35055	927
17761	927
21081	926
21540	926
18918	926
35214	926
17459	926
15915	926
17412	926
19798	926

Sum of distance
broken down by
starttime Year
vs. bikeid.

Average
distance
in miles
that a
bike is
ridden

bikeid	start.. 2018
31432	926
20933	926
15271	925
26339	925
35120	925
15818	925
26632	925
18540	925
30104	925
15544	925
14611	925
27702	925
35129	925
28674	925
19668	925
17693	925
31268	925
16152	925
16984	924
15858	924
14568	924
17592	924
14855	924
17931	924
17134	923
15942	923
35252	923
15028	923
18966	923
28728	923
34913	923
17243	923
17146	923
18847	922
21050	922
21512	922
30445	922
17766	922
18709	922

Sum of distance
broken down by
starttime Year
vs. bikeid.

Average
distance
in miles
that a
bike is
ridden

bikeid	start.. 2018
16210	922
16338	922
21100	922
19544	921
34987	921
16997	921
28344	921
17997	921
29801	921
32052	920
16758	920
34300	920
16216	920
17067	919
15067	919
19517	919
31501	919
31834	919
21309	918
35352	918
20286	918
17940	918
16754	918
17943	917
17519	917
17575	917
20855	917
34715	917
21335	917
21629	917
15288	916
17692	915
34917	915
15805	915
20954	915
14931	915
19287	915
34966	915
16184	915

Sum of distance
broken down by
starttime Year
vs. bikeid.

Average distance in miles that a bike is ridden

bikeid	start.. 2018
35024	915
20327	915
15221	915
16200	914
27627	914
34920	914
19428	914
21502	914
15814	914
16262	914
29912	913
16140	913
35202	913
19973	913
35000	913
20277	913
17356	913
17457	913
18925	913
19015	912
28731	912
20025	912
21293	912
16642	912
16635	912
19019	912
28423	912
35259	912
20128	912
16077	911
16284	911
28317	911
15621	911
26845	911
16333	911
30569	910
30490	910
18676	910
16475	910

Sum of distance
broken down by
starttime Year
vs. bikeid.

Average distance in miles that a bike is ridden

bikeid	start.. 2018
21196	910
18196	910
18069	910
15403	910
16528	909
19835	909
18666	909
20835	909
15278	909
18891	909
19162	909
15443	909
20871	909
31219	908
15401	908
30922	908
20100	908
19112	908
27196	908
35025	907
18179	907
30875	907
16323	907
34735	907
25527	907
35022	907
29193	907
15626	906
17097	906
16089	906
16550	906
34958	906
28649	906
35095	906
20062	906
35237	906
34915	906
29887	906
17216	906

Sum of distance
broken down by
starttime Year
vs. bikeid.

Average
distance
in miles
that a
bike is
ridden

bikeid	start.. 2018
15893	905
16422	905
20544	905
14858	905
16214	905
14549	905
20179	904
15843	904
33296	904
14903	904
25142	904
35306	904
15745	904
30912	904
20968	904
34923	903
31498	903
18643	903
18103	903
17014	903
33797	903
25343	903
34950	902
15059	902
34297	902
18192	902
32274	902
20567	901
21656	901
20715	901
35054	901
15228	901
35121	901
15468	900
19949	900
15798	900
35032	900
17522	900
17790	900

Sum of distance
broken down by
starttime Year
vs. bikeid.

Average
distance
in miles
that a
bike is
ridden

bikeid	start.. 2018
19321	900
26953	900
29893	900
15562	900
16816	899
18649	899
16412	899
20771	898
24806	898
34965	898
34691	898
30171	898
34969	898
29755	897
19487	897
34779	897
32873	897
35096	897
15780	897
18338	897
20727	896
17196	896
35314	896
26692	896
16432	895
16671	895
30087	895
32874	894
17228	894
16907	894
20241	894
17851	894
27314	894
26813	894
35119	894
18367	893
26718	893
17998	893
34854	893

Sum of distance
broken down by
starttime Year
vs. bikeid.

Average distance in miles that a bike is ridden

bikeid	start.. 2018
15137	893
27410	893
15650	893
18754	893
18239	892
14670	892
19222	892
18556	892
20194	892
18373	892
21445	892
15112	891
35162	891
14906	891
17797	891
29366	891
16776	891
35240	891
15569	891
16918	891
19304	890
20000	890
27198	890
28446	890
27483	889
19617	889
19637	889
32145	889
16990	889
35198	889
35089	889
16522	888
26068	888
16689	887
27127	887
34991	887
33137	887
34977	887
34701	887

Sum of distance
broken down by
starttime Year
vs. bikeid.

Average distance in miles that a bike is ridden

bikeid	start.. 2018
33663	887
15155	887
19843	887
14696	886
19269	886
27958	886
17938	886
21365	885
15861	885
35085	885
18731	885
17829	885
34747	885
17822	885
21423	885
21616	885
18879	884
34980	884
20788	884
14577	884
14961	883
18383	883
18149	883
30074	883
35114	883
15955	883
31242	883
35243	883
30726	883
18183	883
27488	883
14581	883
20344	882
20044	882
19560	882
18858	882
18718	882
18036	882
35251	882

Sum of distance
broken down by
starttime Year
vs. bikeid.

Average
distance
in miles
that a
bike is
ridden

bikeid	start.. 2018
35067	882
35060	881
25028	881
28345	881
16367	881
17099	881
14819	881
30588	881
21384	881
21530	881
16374	880
25319	880
25224	880
17850	880
14888	880
26790	880
34648	880
14616	880
14781	879
29823	879
35374	879
35093	879
16481	879
35342	879
17182	879
18812	879
14624	879
20011	878
14558	878
33814	878
27558	878
15053	878
30119	877
27619	877
25123	877
29394	877
16056	877
16194	877
20622	877

Sum of distance
broken down by
starttime Year
vs. bikeid.

Average
distance
in miles
that a
bike is
ridden

bikeid	start.. 2018
19721	876
19966	876
17230	876
34931	876
14652	876
21057	875
32456	875
15758	875
27785	875
20310	875
21550	875
35320	874
17405	873
15139	873
19541	873
16003	873
33996	873
15394	873
28817	873
17101	873
19165	873
20651	872
15226	872
35274	872
26344	872
14704	872
34936	872
35040	872
20850	871
15506	871
19854	871
26687	871
18790	871
17685	871
33327	871
34994	871
26985	871
15086	871
21188	871

Sum of distance
broken down by
starttime Year
vs. bikeid.

Average distance in miles that a bike is ridden

bikeid	start.. 2018
27763	870
17919	870
17783	870
26134	870
17546	870
16459	870
18909	870
19039	870
26355	870
21053	869
35235	869
19359	869
17004	869
20077	869
20021	869
19731	869
15426	869
18791	868
20008	868
30279	868
34993	868
19827	868
17105	868
19468	867
20892	867
16047	867
18083	867
16785	867
35308	867
17952	867
18342	867
18154	866
35145	866
17972	866
34909	866
19892	866
30386	865
25079	865
17295	865

Sum of distance
broken down by
starttime Year
vs. bikeid.

Average distance in miles that a bike is ridden

bikeid	start.. 2018
16657	865
15840	865
16583	865
19296	865
15418	865
15975	865
34956	865
35051	865
19608	865
15952	865
21715	865
34943	865
16346	864
20946	864
26962	864
18289	864
25988	864
25073	864
21266	864
19012	863
19097	863
15237	863
16965	863
17659	863
14777	863
17443	863
18948	863
35236	862
20761	862
16088	861
19514	861
18434	861
15887	861
14588	861
21136	861
18815	861
18725	861
17162	861
15783	861

Sum of distance
broken down by
starttime Year
vs. bikeid.

Average
distance
in miles
that a
bike is
ridden

bikeid	start.. 2018
16290	861
25175	861
17873	861
20803	861
25021	861
27508	860
15253	860
35074	860
15676	860
18959	860
14914	860
26979	860
20739	860
35007	859
31027	859
31291	859
35081	859
15299	859
27244	859
34926	859
35123	858
21630	858
25651	858
25181	858
35131	857
18572	857
15985	857
28929	857
15986	857
18565	857
16872	857
20094	856
35100	856
16468	856
35298	856
33556	856
18557	856
35317	856
19231	856

Sum of distance
broken down by
starttime Year
vs. bikeid.

Average distance in miles that a bike is ridden

bikeid	start.. 2018
32336	856
26450	856
35070	856
14990	856
35082	855
35345	855
18105	855
28492	855
21276	855
19128	855
16800	855
19903	854
18303	854
17964	854
19755	854
17846	854
19992	854
26814	854
35083	854
33403	854
17032	853
21637	853
35231	853
30367	853
34692	853
26862	853
21020	853
21497	853
27256	852
20852	852
33016	852
35014	852
21203	852
35049	852
30308	852
17035	852
24929	851
30132	851
35362	851

Sum of distance
broken down by
starttime Year
vs. bikeid.

Average
distance
in miles
that a
bike is
ridden

bikeid	start.. 2018
20125	851
15235	851
34948	851
19181	851
20763	850
35058	850
16589	850
18085	850
14631	850
35181	849
30937	849
17299	849
20649	849
15414	849
16109	849
20879	849
26439	848
19786	848
18685	848
34938	847
19139	847
21109	847
15242	847
34986	846
28906	846
19313	846
18773	846
35244	846
14891	845
34968	845
17365	845
25668	845
35227	845
30542	844
35084	844
29566	844
35377	844
35091	844
17570	844

Sum of distance
broken down by
starttime Year
vs. bikeid.

Average
distance
in miles
that a
bike is
ridden

bikeid	start.. 2018
32201	844
27019	844
17725	844
25589	843
34918	843
16319	843
18324	843
29949	843
15277	843
31181	843
15198	842
19308	842
35437	842
14856	842
28402	842
34912	842
35246	842
19791	841
15543	841
19318	841
32147	841
20733	840
16687	840
35359	840
35257	840
19371	840
14908	840
27175	840
25862	840
19452	840
34989	839
15275	839
21333	839
15769	839
35323	839
21487	839
27176	839
32758	838
15301	838

Sum of distance
broken down by
starttime Year
vs. bikeid.

Average
distance
in miles
that a
bike is
ridden

bikeid	start.. 2018
27083	838
17452	838
21092	838
18418	838
21424	838
27640	837
18517	837
18642	837
20101	837
35039	837
35385	837
15640	837
17737	837
17089	836
24860	836
15413	836
20683	836
17926	836
17841	836
34963	836
35343	835
33840	835
27671	835
15926	835
34392	835
35303	835
14776	835
35338	835
18696	835
35138	834
20186	834
19555	834
31095	834
35309	834
35140	834
35152	834
28068	834
18317	834
15730	833

Sum of distance
broken down by
starttime Year
vs. bikeid.

Average
distance
in miles
that a
bike is
ridden

bikeid	start.. 2018
18352	833
35269	833
28956	832
29135	832
33366	832
21437	832
35219	832
21168	832
21049	832
16312	832
33597	831
19289	831
20558	831
34995	831
25716	831
35200	831
35347	831
27742	831
16392	831
25052	831
34941	831
35028	831
20697	830
19689	830
35278	830
20203	829
25200	829
14701	829
16819	829
15423	829
15248	829
19276	829
35321	829
30528	829
30250	829
28340	828
34975	828
35117	828
34976	828

Sum of distance
broken down by
starttime Year
vs. bikeid.

Average
distance
in miles
that a
bike is
ridden

bikeid	start.. 2018
20635	828
14574	828
26422	828
25278	828
14618	828
24972	827
20614	827
35002	827
30713	827
14826	827
14653	827
21244	827
26588	826
28189	826
34970	826
20098	826
14604	826
16228	826
16644	826
16967	826
34797	826
17463	826
17498	826
14585	825
26762	825
21285	825
18138	825
35109	824
35360	824
35324	824
19667	824
35062	824
17655	824
26404	824
19600	824
19221	823
20787	823
21368	823
15524	823

Sum of distance
broken down by
starttime Year
vs. bikeid.

Average distance in miles that a bike is ridden

bikeid	start.. 2018
34922	823
20833	822
34911	822
21676	822
18888	822
35315	822
15688	822
16177	822
25366	822
35164	822
19101	822
29919	822
33302	822
34996	821
26369	821
16252	821
20872	821
35005	821
21299	821
17973	821
35029	821
16508	821
35232	821
19563	821
15910	820
35375	820
34945	820
35311	820
35239	820
20734	820
18838	820
35242	820
35351	819
26395	819
18799	819
32676	819
18057	819
35191	819
35331	818

Sum of distance
broken down by
starttime Year
vs. bikeid.

Average
distance
in miles
that a
bike is
ridden

bikeid	start.. 2018
25802	818
20716	818
34981	818
17124	818
26603	818
35368	818
30503	818
26008	817
35327	817
28077	817
17357	817
29969	817
20579	817
18054	817
29688	816
30752	816
20550	816
35344	816
29082	816
19540	816
35388	816
15230	815
30121	815
18819	815
17397	815
17461	815
35389	815
16294	815
14719	815
20616	815
18704	814
16526	814
35277	814
21381	814
32555	814
35299	814
15627	814
35041	814
18298	813

Sum of distance
broken down by
starttime Year
vs. bikeid.

Average distance in miles that a bike is ridden

bikeid	start.. 2018
28531	813
34955	813
17861	813
35194	813
27925	813
34960	813
17874	812
28086	812
35378	812
35077	812
16533	812
17876	812
35241	812
16845	812
35438	812
35392	812
35286	812
27056	812
28786	811
15379	811
20997	810
15189	810
17267	810
34714	810
16527	810
29702	810
35104	810
35059	810
16139	810
17332	810
21359	810
28040	809
16328	809
18120	809
21009	809
35001	809
35031	809
34953	808
32502	808

Sum of distance
broken down by
starttime Year
vs. bikeid.

Average
distance
in miles
that a
bike is
ridden

bikeid	start.. 2018
14741	808
35136	808
35045	808
18825	808
35019	808
15849	808
16131	807
31852	807
33221	807
17148	807
28415	807
18058	807
35185	807
17115	807
35211	807
17031	807
21105	807
35011	806
15365	806
27437	806
15728	806
35340	806
14646	806
19666	806
35203	806
16095	806
16349	805
35110	805
19073	805
18712	805
34944	805
16694	805
17254	805
16727	805
18068	805
16964	805
31334	804
27304	804
28271	804

Sum of distance
broken down by
starttime Year
vs. bikeid.

Average distance in miles that a bike is ridden

bikeid	start.. 2018
16002	804
17312	804
15845	804
35092	804
35038	804
16944	804
15204	804
18392	804
19272	803
14727	803
34983	803
14963	803
21579	802
34811	802
28609	802
14731	802
21438	802
14584	802
35217	802
17185	802
19441	802
30002	801
25566	801
21376	801
21037	801
18307	801
26469	801
35379	800
25097	800
35312	800
14550	800
35276	800
19937	800
35196	800
18422	800
17976	799
34860	799
18039	799
14805	799

Sum of distance
broken down by
starttime Year
vs. bikeid.

Average
distance
in miles
that a
bike is
ridden

bikeid	start.. 2018
20030	799
35223	799
30495	799
14636	799
18881	799
29866	798
20020	798
16334	798
34677	798
24335	798
30320	798
24772	798
19208	797
35103	797
19463	797
19319	797
14909	797
19841	796
35052	796
35328	796
16227	796
35341	796
15784	796
15653	795
25553	795
27961	795
16698	795
32616	795
25536	795
21663	794
21401	794
15238	794
19976	794
35009	794
25950	794
17600	794
32613	794
30100	794
17623	794

Sum of distance
broken down by
starttime Year
vs. bikeid.

Average distance in miles that a bike is ridden

bikeid	start.. 2018
25544	793
19420	793
16159	793
18168	793
16767	792
35193	792
35305	792
18141	792
17360	792
21068	792
17607	792
20153	792
25682	791
35047	791
26505	791
17264	791
18679	791
27258	791
35230	791
15903	790
27613	790
21126	790
25398	790
20808	790
21305	790
25140	790
35080	789
35265	789
19518	789
35346	788
17204	788
15944	788
29960	788
15415	788
15720	787
34689	787
20278	787
19175	787
17555	787

Sum of distance
broken down by
starttime Year
vs. bikeid.

Average distance in miles that a bike is ridden

bikeid	start.. 2018
25267	787
16301	787
24993	787
35171	786
18512	786
25863	786
18300	786
28171	786
18284	786
17524	786
19607	786
21434	786
17681	785
19928	785
19642	785
35358	785
28486	785
19959	785
15991	785
17428	785
27507	784
35130	784
16588	784
34967	784
15608	784
19391	784
16115	783
35357	783
19062	783
21627	783
16558	782
34992	782
18973	782
16801	782
35161	782
21372	782
35030	782
14928	781
17891	781

Sum of distance
broken down by
starttime Year
vs. bikeid.

Average
distance
in miles
that a
bike is
ridden

bikeid	start.. 2018
34973	781
34248	781
17749	781
35380	781
31004	781
31131	781
14783	780
26816	780
19250	780
17532	780
35318	780
35034	779
35332	779
27864	779
27475	779
29386	779
35187	778
32900	778
35335	778
26081	778
21562	778
35183	778
35264	777
34947	777
18626	777
14733	777
18926	777
18162	777
19737	777
14658	776
17207	776
34807	776
35086	776
35261	776
34914	776
35267	776
18202	776
34929	776
19105	775

Sum of distance
broken down by
starttime Year
vs. bikeid.

Average
distance
in miles
that a
bike is
ridden

bikeid	start.. 2018
35102	775
25100	775
17077	774
28307	774
19163	774
17471	774
18038	774
21697	774
19082	774
27796	774
35365	774
24944	774
26514	773
35087	773
25894	773
27894	773
21364	773
35012	773
34110	772
27129	772
19520	772
16173	772
35078	771
35294	771
17121	771
31015	771
28478	770
15478	770
17477	770
35293	770
16268	770
35151	770
35107	770
29877	770
21658	770
16616	770
15788	769
30232	769
35326	769

Sum of distance
broken down by
starttime Year
vs. bikeid.

Average
distance
in miles
that a
bike is
ridden

bikeid	start.. 2018
17905	768
21162	768
15175	768
16768	768
18134	768
17250	768
18245	768
35329	768
32491	767
14619	767
16696	767
34939	767
35262	767
18734	766
35134	766
16188	766
35065	766
18584	765
29195	765
17311	765
27059	765
27166	765
17283	765
25640	764
27820	764
25829	764
27459	764
18713	764
35386	764
31175	764
35224	763
35113	763
19195	763
15545	763
35336	763
18426	763
35163	763
15482	762
20198	762

Sum of distance
broken down by
starttime Year
vs. bikeid.

Average
distance
in miles
that a
bike is
ridden

bikeid	start.. 2018
14661	762
21054	762
34959	762
28360	762
35017	762
35023	761
19335	761
35300	761
16020	761
20744	761
21667	761
15421	761
16423	761
17432	761
18801	760
27054	760
18272	760
35373	759
25417	759
19377	759
35210	759
35197	758
35141	758
19757	758
27625	758
18203	758
35178	758
19427	758
18000	758
18201	757
18028	757
18960	757
17304	757
35175	757
25003	757
35036	757
30690	757
16478	757
34792	757

Sum of distance
broken down by
starttime Year
vs. bikeid.

Average
distance
in miles
that a
bike is
ridden

bikeid	start.. 2018
17290	756
35157	756
30427	756
14684	756
17506	755
19622	755
17739	755
15746	755
25571	755
18167	755
35289	755
32169	754
14765	754
21041	754
35302	754
25509	754
25927	754
35330	753
35337	753
30531	753
35066	753
19671	753
26399	753
35369	752
35363	752
18510	752
16035	752
25934	752
17082	752
24917	752
30323	751
29184	751
18332	751
27565	751
21526	751
35229	751
18205	751
17852	751
26337	751

Sum of distance
broken down by
starttime Year
vs. bikeid.

Average distance in miles that a bike is ridden

bikeid	start.. 2018
35253	751
20885	751
35220	751
35064	751
35101	750
25063	750
17634	750
20520	750
16001	750
35139	750
20018	749
15044	749
18350	749
35094	749
35387	749
29691	748
35046	748
21391	748
35073	748
35020	748
18705	748
35295	748
35390	747
15037	747
27476	747
35075	747
18288	747
35339	747
16861	747
16786	747
17156	747
18857	746
21580	746
16315	746
17993	746
34978	746
17047	745
25448	745
20164	745

Sum of distance
broken down by
starttime Year
vs. bikeid.

Average
distance
in miles
that a
bike is
ridden

bikeid	start.. 2018
21246	745
17942	745
19631	745
20071	744
19564	744
25857	744
21498	744
20183	743
34934	742
21036	742
35399	742
35003	742
14552	742
20857	742
16704	742
35004	742
21485	742
30539	741
15641	741
15134	741
19687	741
35072	741
35372	741
18729	741
20218	741
29106	741
20199	740
35213	740
27312	740
35209	740
15817	740
27151	740
34706	740
17053	740
35304	740
35226	739
20927	739
21219	739
14802	739

Sum of distance
broken down by
starttime Year
vs. bikeid.

Average
distance
in miles
that a
bike is
ridden

bikeid	start.. 2018
16668	739
21450	739
16513	739
18110	739
15971	739
35381	739
27084	739
17569	738
17903	738
35283	738
30550	738
35284	738
34942	737
20605	737
35144	737
28617	737
16814	737
30585	737
16892	737
18137	737
28818	737
35245	736
35143	736
17358	736
15792	736
35296	736
35108	735
19159	735
35184	735
20343	734
25340	734
35071	734
34998	734
19640	734
27391	734
35177	734
19422	734
35215	733
15895	733

Sum of distance
broken down by
starttime Year
vs. bikeid.

Average
distance
in miles
that a
bike is
ridden

bikeid	start.. 2018
20925	733
16483	733
18320	733
24925	733
18448	733
25648	732
26350	732
28467	732
18737	731
28975	731
15665	731
33627	731
19982	730
35165	730
35204	730
35271	730
17515	730
26852	729
35280	729
17591	729
26041	729
19320	728
35355	728
35148	728
26866	728
15411	728
27451	727
20849	727
21356	727
35116	727
34946	727
19779	727
35154	727
15219	727
35250	727
35168	726
20061	726
15241	726
21332	726

Sum of distance
broken down by
starttime Year
vs. bikeid.

Average
distance
in miles
that a
bike is
ridden

bikeid	start.. 2018
17022	726
34949	726
19029	726
34935	726
30391	725
15542	725
20914	725
25044	725
21611	725
27621	725
19505	724
34220	724
16496	724
30658	724
18468	723
35016	722
19750	722
35156	722
20184	721
20328	721
17582	721
35015	721
34971	721
20358	721
26919	720
32266	720
35273	720
18225	720
28436	720
34957	720
35371	719
19375	718
14951	718
35006	718
35439	718
18240	718
35254	718
35222	717
15686	717

Sum of distance
broken down by
starttime Year
vs. bikeid.

Average distance in miles that a bike is ridden

bikeid	start.. 2018
27876	717
20156	716
18681	716
19324	716
19582	716
26103	716
14644	716
35256	715
33743	715
25102	715
30065	715
15239	715
18334	714
35137	714
20292	714
32797	714
34972	714
19920	714
25522	714
25852	714
17211	713
20912	713
17528	713
19832	713
18667	713
35150	713
15548	712
35206	712
19688	712
16954	712
20320	712
25535	711
27363	711
34954	711
15883	711
32521	711
35353	711
30848	710
18227	710

Sum of distance
broken down by
starttime Year
vs. bikeid.

Average
distance
in miles
that a
bike is
ridden

bikeid	start.. 2018
34124	710
20593	710
20036	709
14666	709
35169	709
15434	709
18388	709
35248	709
35263	709
24877	709
29312	709
21115	709
20782	709
20264	708
28325	708
35118	707
15664	707
17753	707
17941	707
15154	706
26566	706
28713	706
31185	706
21222	706
25364	706
33609	706
25915	706
18101	705
28195	705
31369	705
29011	704
19067	704
33920	704
15373	704
16725	704
25410	704
17781	704
35180	704
16893	704

Sum of distance
broken down by
starttime Year
vs. bikeid.

Average
distance
in miles
that a
bike is
ridden

bikeid	start.. 2018
18732	703
35190	703
21317	703
15341	703
35048	703
35182	702
26488	702
17989	701
34050	701
35221	701
20339	701
19953	701
33637	701
34982	700
15285	700
31614	700
26532	700
15437	700
35275	699
29414	699
27275	699
26140	698
19298	698
19089	698
14764	698
17862	697
17996	697
26806	697
20382	697
20120	697
14565	697
15427	696
20505	696
20349	696
25835	696
28027	695
28690	695
20654	695
30206	695

Sum of distance
broken down by
starttime Year
vs. bikeid.

Average
distance
in miles
that a
bike is
ridden

bikeid	start.. 2018
27264	695
25884	695
34916	695
25612	695
27444	695
34961	694
19384	694
35384	694
19720	694
35068	694
20182	693
17711	693
15454	693
29321	693
21076	693
35125	692
25456	692
16449	692
17219	691
35272	691
29040	691
26106	690
34985	690
17339	690
17944	690
14544	690
15764	689
26357	689
19424	689
19938	689
26131	689
17209	688
28780	688
14716	688
32769	688
34821	687
34964	687
28427	687
35133	687

Sum of distance
broken down by
starttime Year
vs. bikeid.

Average
distance
in miles
that a
bike is
ridden

bikeid	start.. 2018
18571	687
19501	686
34921	686
15631	686
20525	686
18887	685
15358	685
24798	685
35288	685
19802	684
17361	684
18265	684
15152	684
15670	684
16762	684
32013	684
35126	683
18491	683
25193	683
30134	683
24857	682
16617	682
35292	682
17375	682
27944	682
15892	682
16544	682
35281	681
17447	681
25262	681
18616	681
28431	681
14702	681
29345	680
27183	680
16387	680
17028	680
17153	680
34250	679

Sum of distance
broken down by
starttime Year
vs. bikeid.

Average
distance
in miles
that a
bike is
ridden

bikeid	start.. 2018
14821	679
35225	679
21144	678
16953	678
25672	678
26330	678
16886	678
29145	678
26827	678
14583	678
27246	677
18749	677
15999	677
20746	677
15494	677
20591	677
16752	677
28869	676
29562	676
16730	676
27104	676
14786	676
20180	676
16299	676
27229	676
34999	675
29655	675
35098	675
35090	675
35268	675
35255	675
18623	674
17727	674
17632	674
16343	674
18232	673
14635	673
18898	673
35279	673

Sum of distance
broken down by
starttime Year
vs. bikeid.

Average
distance
in miles
that a
bike is
ridden

bikeid	start.. 2018
35258	673
17533	672
29170	672
18785	672
21581	672
17990	672
35310	671
35291	671
35050	671
20559	671
18274	671
35069	671
35376	671
19444	670
19110	670
19182	670
33873	670
17169	670
17784	670
14941	669
34930	668
35124	668
21312	668
35147	667
16215	667
14950	667
21600	667
31607	666
20103	665
18109	665
18107	664
15422	664
19451	664
15774	664
30365	664
14657	664
17877	663
26890	663
20141	663

Sum of distance
broken down by
starttime Year
vs. bikeid.

Average
distance
in miles
that a
bike is
ridden

bikeid	start.. 2018
21200	663
34817	663
18714	663
26445	663
19988	663
21453	663
15539	663
20702	662
20960	662
16313	662
21369	662
18017	661
21373	661
19364	660
20870	660
21141	660
34208	660
27942	660
27281	660
34257	659
20856	659
27922	659
15003	659
17087	659
18453	658
20777	658
18454	658
16564	658
16888	658
19467	657
29147	657
28269	657
16766	656
21655	656
21517	656
19275	656
19800	655
25792	655
20064	655

Sum of distance
broken down by
starttime Year
vs. bikeid.

Average distance in miles that a bike is ridden

bikeid	start.. 2018
16736	655
35056	655
27260	655
26610	655
16866	655
20748	654
27429	654
20999	654
25904	654
21118	654
20202	654
20707	654
18798	654
14965	653
29039	653
25518	653
20934	653
31008	653
35561	653
35057	653
20165	652
25830	652
26345	652
19155	652
35170	652
19490	651
21296	651
35270	650
29369	650
15455	650
20811	650
20951	649
35079	649
17608	648
16118	648
18935	648
20907	648
16705	648
27576	648

Sum of distance
broken down by
starttime Year
vs. bikeid.

Average
distance
in miles
that a
bike is
ridden

bikeid	start.. 2018
26070	647
15184	647
16244	647
21491	647
20623	646
16914	646
17962	646
25873	646
28160	646
15925	646
21327	645
27001	645
29993	645
17404	645
19310	645
18376	644
19051	643
28475	643
19575	643
35260	643
18471	643
19111	643
35325	643
21093	643
25556	643
29058	642
35173	642
17037	642
20632	642
18393	642
21189	642
35160	642
16506	641
16601	641
26474	641
31594	641
35127	641
25801	641
34665	641

Sum of distance
broken down by
starttime Year
vs. bikeid.

Average
distance
in miles
that a
bike is
ridden

bikeid	start.. 2018
20608	641
18269	640
35233	640
20725	639
19398	639
35247	639
16453	638
24848	638
33636	638
35201	638
25075	638
16322	637
20597	637
34718	637
19592	637
19774	637
26335	636
28136	636
17420	636
17799	635
19524	635
19807	635
20804	635
21589	635
14866	634
18769	634
19858	634
19636	634
18095	634
17326	634
26994	633
17602	633
35155	633
35301	633
35008	632
15517	632
16916	632
27381	632
35106	631

Sum of distance
broken down by
starttime Year
vs. bikeid.

Average
distance
in miles
that a
bike is
ridden

bikeid	start.. 2018
35334	631
16289	631
17672	631
34990	630
15470	630
18414	630
35176	630
21174	629
34739	629
26949	628
35111	628
21431	628
14685	628
14995	628
20512	627
17617	627
25043	627
17653	626
25180	626
35370	626
20346	626
15377	626
35228	625
18113	625
28482	625
18461	624
16823	624
17379	624
24821	624
19409	623
34862	623
15035	623
15102	623
19449	623
21243	622
32865	622
14572	622
18816	622
26720	622

Sum of distance
broken down by
starttime Year
vs. bikeid.

Average
distance
in miles
that a
bike is
ridden

bikeid	start.. 2018
35578	622
18410	621
29019	621
17226	621
19047	621
35122	620
31642	620
25836	620
32710	620
31420	620
19212	620
18871	619
17427	618
25826	618
19767	618
31727	618
25025	618
17504	618
35297	617
20155	617
20684	617
26995	617
34940	617
14730	617
15522	616
35153	616
26625	615
16427	615
16209	615
18327	614
35061	614
17002	614
15270	614
14728	613
35287	613
16235	613
35441	613
27599	612
14832	612

Sum of distance
broken down by
starttime Year
vs. bikeid.

Average
distance
in miles
that a
bike is
ridden

bikeid	start.. 2018
29115	612
28477	612
18848	612
35172	612
14729	612
30516	611
21175	611
27146	611
20929	611
15923	611
17483	611
17272	610
35319	610
35556	610
33169	608
35188	608
21659	608
26675	608
28816	608
22574	608
16240	608
34907	608
27798	608
25270	607
19309	607
15069	607
19339	607
16771	606
15679	606
20795	606
20825	605
27156	605
16807	605
26908	605
20941	604
34319	604
15577	603
14923	603
35013	603

Sum of distance
broken down by
starttime Year
vs. bikeid.

Average
distance
in miles
that a
bike is
ridden

bikeid	start.. 2018
18251	603
34925	602
20528	602
27401	602
16674	602
33888	602
25898	601
17098	601
32793	601
29094	601
15099	601
16469	600
17063	600
15404	600
35354	600
15902	600
16852	599
20650	599
20319	599
16361	599
20321	599
19254	599
14595	599
21606	598
18480	598
14870	598
19884	598
18081	597
21625	597
21075	597
15038	597
18724	597
35307	597
18368	596
26090	596
19023	596
20767	595
18229	595
16549	594

Sum of distance
broken down by
starttime Year
vs. bikeid.

Average
distance
in miles
that a
bike is
ridden

bikeid	start.. 2018
25435	594
18741	594
21171	594
16557	593
19338	593
19768	592
31057	592
25641	592
17860	592
35554	591
19174	591
18148	591
31928	591
26928	590
25832	590
16350	590
18330	590
14566	589
25878	589
16518	589
35391	589
19987	589
17865	588
17818	588
19291	588
19707	588
21542	587
27478	587
28445	587
25896	586
16391	586
16086	586
15330	586
17754	586
14791	586
16625	585
17494	585
15592	585
16145	585

Sum of distance
broken down by
starttime Year
vs. bikeid.

Average distance in miles that a bike is ridden

bikeid	start.. 2018
34737	584
18936	583
19401	583
26712	583
20527	583
31977	583
25979	583
32795	582
20548	582
17025	582
17545	582
26633	582
24837	582
20800	582
18056	581
25082	580
16451	580
31604	580
16968	579
27306	579
25586	579
27443	579
33942	579
18222	579
27033	579
27988	578
19815	578
17551	577
19826	577
27877	577
16122	576
21462	576
20229	576
35149	576
18059	575
14676	575
17786	575
14688	575
16413	575

Sum of distance
broken down by
starttime Year
vs. bikeid.

Average
distance
in miles
that a
bike is
ridden

bikeid	start.. 2018
19957	574
14997	574
19008	574
19730	574
14645	573
31227	573
18852	573
26391	573
35186	573
17701	573
15317	573
17094	573
17418	572
25220	572
26574	572
18947	572
19360	572
29387	571
35218	571
35238	571
26717	571
26916	570
28187	570
27734	569
25877	569
35207	569
18417	569
26769	569
19202	569
18285	569
34770	568
19064	567
17479	567
28775	567
14559	567
18494	567
15196	567
17343	567
21631	567

Sum of distance
broken down by
starttime Year
vs. bikeid.

Average
distance
in miles
that a
bike is
ridden

bikeid	start.. 2018
26705	567
20983	566
19643	566
18863	566
15742	565
19805	565
16461	565
20906	565
18185	565
20168	564
15013	564
35553	564
16799	563
17259	563
20367	563
17683	563
34871	562
27008	562
27662	562
35189	561
34910	561
16946	561
19376	561
27754	561
17756	561
14993	560
28522	559
18171	559
21588	558
17982	558
14905	558
28858	558
17390	558
15256	558
33695	557
35564	557
19239	557
19918	557
16006	557

Sum of distance
broken down by
starttime Year
vs. bikeid.

Average
distance
in miles
that a
bike is
ridden

bikeid	start.. 2018
17978	557
20529	557
15600	557
15700	556
27038	556
14687	556
35097	556
18254	556
35350	556
25796	555
16420	555
17367	554
14929	554
19968	554
20547	554
27756	554
15806	554
21535	554
26939	554
25313	553
20176	553
17635	552
35557	552
20551	552
27205	552
21094	552
25329	551
25381	551
25431	551
17644	551
16777	551
16458	551
16883	551
21185	550
30640	550
17587	550
34835	550
25910	550
27653	550

Sum of distance
broken down by
starttime Year
vs. bikeid.

Average
distance
in miles
that a
bike is
ridden

bikeid	start.. 2018
27696	549
35234	549
29004	549
16738	548
27128	548
34237	548
19546	547
25126	547
18669	547
19198	547
26503	546
35142	546
35537	546
19332	546
16646	544
28384	544
19435	544
21270	544
27914	544
15164	543
17951	543
18678	543
19723	542
15297	542
25900	542
17813	542
25339	542
24886	541
19776	541
35563	541
24932	541
28880	541
35076	540
16715	540
35535	539
18504	539
15281	539
21302	539
17486	539

Sum of distance
broken down by
starttime Year
vs. bikeid.

Average
distance
in miles
that a
bike is
ridden

bikeid	start.. 2018
15693	538
17413	538
25550	537
25709	537
15052	537
17715	537
16844	536
27735	536
21145	536
14942	536
35551	536
17764	536
16415	535
18246	535
26614	535
35166	535
26413	535
26067	534
27588	534
17619	533
15362	533
27711	532
35382	532
34773	532
20342	532
35540	532
20640	531
25482	531
16717	531
19977	531
35266	530
25274	530
15406	530
21027	530
33207	530
35405	530
15989	529
29074	529
16417	529

Sum of distance
broken down by
starttime Year
vs. bikeid.

Average distance in miles that a bike is ridden

bikeid	start.. 2018
14699	529
26863	529
21421	528
19141	528
20993	528
20002	528
25017	528
16008	528
29785	527
16645	527
15994	527
20370	527
19511	526
18339	526
20167	526
17560	526
20267	525
15531	525
17425	525
17374	525
25745	525
31837	525
25885	525
18015	524
17987	523
27252	523
34716	523
18469	523
35562	523
16110	523
20268	522
19836	522
28228	522
15914	520
27547	520
20009	520
25574	519
18172	519
19558	519

Sum of distance
broken down by
starttime Year
vs. bikeid.

Average
distance
in miles
that a
bike is
ridden

bikeid	start.. 2018
14531	519
20896	518
35383	518
16135	518
20998	518
18139	518
15646	517
18569	517
32786	517
18542	517
25845	517
35159	517
18291	516
29848	516
14649	516
21585	516
19820	515
15231	515
15750	515
17091	514
20161	514
21192	514
21017	514
35544	514
29140	514
15591	514
27180	513
18131	513
28897	513
29733	512
35018	512
32927	512
30471	512
14869	512
21569	511
15471	511
20191	511
35146	511
35356	511

Sum of distance
broken down by
starttime Year
vs. bikeid.

Average
distance
in miles
that a
bike is
ridden

bikeid	start.. 2018
15309	511
27094	511
33630	511
34342	511
16034	511
32815	511
29160	510
17728	510
18145	509
18483	509
26181	509
14695	509
17669	508
25994	508
16302	508
16783	508
19251	507
34687	507
19619	507
17278	507
26410	507
31360	507
15950	506
28232	506
27270	504
15881	504
17090	504
26270	504
18281	504
28992	503
21451	503
26963	503
26419	503
27259	502
28468	502
15748	502
27598	502
35576	501
15215	501

Sum of distance
broken down by
starttime Year
vs. bikeid.

Average distance in miles that a bike is ridden

bikeid	start.. 2018
20950	501
15550	501
21316	501
19093	500
21319	499
16256	499
16641	499
18302	499
17900	499
28762	498
29557	498
28047	498
20079	498
16419	497
17983	497
19421	497
25695	497
15935	497
17310	497
15001	497
28524	496
19437	496
21202	496
32732	496
31043	496
25222	496
18009	496
21254	495
27204	495
21213	494
33635	493
19260	493
16101	493
14711	493
16943	492
20938	492
16795	492
18932	492
27457	492

Sum of distance
broken down by
starttime Year
vs. bikeid.

Average distance in miles that a bike is ridden

bikeid	start.. 2018
15080	491
18550	491
25333	491
26458	491
18544	491
29311	490
19551	490
16203	490
25299	489
20913	489
21314	489
25856	488
18268	488
28115	488
26868	488
15474	487
21176	487
27779	486
15834	486
26920	486
21204	486
19795	486
29689	486
25788	485
18588	485
35167	485
27350	485
34928	485
31365	484
20701	484
35285	483
20031	483
35552	483
35542	483
19512	483
26580	482
15502	482
15752	482
14816	481

Sum of distance
broken down by
starttime Year
vs. bikeid.

Average
distance
in miles
that a
bike is
ridden

bikeid	start.. 2018
19893	481
21073	481
14575	481
16989	480
29761	480
15062	479
18150	479
16192	479
35543	479
16407	479
35539	478
18883	478
18112	478
16810	478
28657	478
15201	478
18672	478
19880	478
18416	478
28041	477
34708	477
34702	477
18211	476
18911	476
21483	475
19588	475
26125	474
21468	474
15575	474
19037	474
24868	474
33629	474
21064	474
27456	473
16455	473
27215	473
15173	472
19812	472
19578	472

Sum of distance
broken down by
starttime Year
vs. bikeid.

Average
distance
in miles
that a
bike is
ridden

bikeid	start.. 2018
19380	471
16416	471
26924	471
19461	471
18808	471
33928	471
16631	471
26454	470
21420	469
25332	469
16221	468
19265	468
26245	467
25460	467
35536	466
25921	465
15036	465
26548	464
19861	464
35558	464
30034	463
17139	463
35195	463
26348	461
16849	461
14548	460
19011	460
33064	459
14930	459
21570	459
16817	459
25681	458
20250	458
18333	458
29788	458
26138	458
21011	458
19412	458
14536	457

Sum of distance
broken down by
starttime Year
vs. bikeid.

Average
distance
in miles
that a
bike is
ridden

bikeid	start.. 2018
28207	457
18125	457
18546	457
17834	456
25347	456
19898	456
27929	456
16565	456
19151	456
35473	456
25803	455
18743	455
14533	454
29027	454
30449	454
18589	454
20740	454
15305	454
19094	454
28623	453
21122	453
20713	453
26143	453
15803	453
31347	453
35361	452
34721	452
17055	451
16434	450
26626	450
17194	449
21657	449
26396	448
21520	448
25378	447
33326	446
27601	446
25074	446
14852	445

Sum of distance
broken down by
starttime Year
vs. bikeid.

Average distance in miles that a bike is ridden

bikeid	start.. 2018
26741	445
18435	445
29913	445
19498	445
18346	444
28935	444
25307	444
19549	443
19203	443
17021	443
27835	443
19483	443
28035	443
24734	442
17340	442
18092	441
24737	440
19741	439
27773	439
18803	438
26110	438
19262	438
25660	438
18351	437
34767	437
15589	436
18759	436
16470	436
17578	436
15345	436
18548	436
25303	436
18319	436
28029	435
26346	435
15459	435
16014	434
20514	434
15683	434

Sum of distance
broken down by
starttime Year
vs. bikeid.

Average
distance
in miles
that a
bike is
ridden

bikeid	start.. 2018
16894	434
17842	434
16337	433
18049	432
17036	431
25625	431
16071	431
25560	431
20146	430
35546	429
17639	429
28862	429
16357	428
19400	428
35548	428
16600	427
25639	427
24910	426
14556	426
17819	425
26133	425
16180	425
18086	425
16490	424
28237	424
18173	424
35559	424
19877	424
25335	424
26507	423
20299	423
21313	423
14725	422
25671	422
15225	421
21066	421
25420	421
30710	421
27184	421

Sum of distance
broken down by
starttime Year
vs. bikeid.

Average
distance
in miles
that a
bike is
ridden

bikeid	start.. 2018
15039	421
25349	421
21720	421
27119	420
19612	420
26812	420
19874	420
20860	420
20173	419
27857	419
21048	419
19466	419
21023	418
17349	418
15867	418
16608	418
19351	417
15151	417
27384	417
34997	417
29136	415
20876	414
15842	414
15553	414
19630	413
16084	413
17112	412
18305	412
16987	412
14547	411
28910	410
26980	410
18597	410
15127	410
18337	409
20150	409
35205	409
17302	409
16231	409

Sum of distance
broken down by
starttime Year
vs. bikeid.

Average
distance
in miles
that a
bike is
ridden

bikeid	start.. 2018
17271	409
17670	409
20084	409
16269	408
30373	408
21224	408
18753	408
28291	408
18952	406
34842	405
28950	405
19413	405
15912	404
18577	404
34675	404
25300	402
19831	402
20119	402
19230	401
21400	401
28290	399
34244	399
25281	399
15445	399
33633	399
27159	398
25392	398
34185	397
17049	397
28257	396
24805	396
34340	396
15503	395
17700	394
21490	394
20252	394
18465	394
19818	394
27214	393

Sum of distance
broken down by
starttime Year
vs. bikeid.

Average distance in miles that a bike is ridden

bikeid	start.. 2018
28241	393
34763	393
20362	392
15034	391
28381	391
19781	390
18654	390
28571	390
20620	390
35549	389
17870	389
30806	389
18348	388
27216	387
34786	387
20290	386
21465	386
27887	386
14689	385
24828	384
35555	384
25599	383
26598	383
27076	383
34666	383
15300	383
27282	382
18228	382
17880	382
17871	382
20050	382
15265	382
21336	381
26699	381
25320	381
34298	381
15878	381
16288	381
17103	381

Sum of distance
broken down by
starttime Year
vs. bikeid.

Average
distance
in miles
that a
bike is
ridden

bikeid	start.. 2018
16147	380
26591	380
18619	380
27905	380
31931	379
18413	379
27135	378
35216	378
18237	378
21673	377
19116	377
34744	376
17757	376
26803	376
35580	376
15200	375
17330	375
24888	375
19081	375
26800	374
21688	373
21111	372
17041	372
15061	371
27538	371
16143	370
18653	368
25694	368
15773	367
35665	367
35565	366
21019	366
16190	366
21604	366
17017	365
28662	365
27492	365
30883	365
34676	364

Sum of distance
broken down by
starttime Year
vs. bikeid.

Average
distance
in miles
that a
bike is
ridden

bikeid	start.. 2018
19554	364
26509	364
27065	364
18091	364
16707	363
18744	363
17921	362
27101	362
35105	362
18462	362
18885	361
25658	361
17915	360
17549	360
17491	360
30331	360
17296	359
15496	359
24842	359
35550	359
18255	359
31880	358
26897	358
18195	358
19618	358
20057	358
19301	358
20647	358
16568	357
15163	357
27509	357
24356	356
20076	356
16498	355
33622	355
18114	355
34123	354
35158	354
34732	354

Sum of distance
broken down by
starttime Year
vs. bikeid.

Average distance in miles that a bike is ridden

bikeid	start.. 2018
15967	354
26116	354
28831	352
14679	352
20653	351
16746	351
35532	351
21063	351
26464	351
16647	351
15526	351
17892	350
21492	350
15378	350
21482	350
27491	349
21004	348
28095	348
15461	347
28573	347
27883	347
26075	347
15141	345
14799	345
19996	345
16624	345
29049	345
15442	345
34843	345
18421	345
26186	344
25786	344
34740	343
17547	343
27710	343
19382	342
20886	342
21534	342
16607	341

Sum of distance
broken down by
starttime Year
vs. bikeid.

Average distance in miles that a bike is ridden

bikeid	start.. 2018
21148	341
25721	341
27733	339
34803	339
26152	338
15947	338
18738	338
26516	337
29099	337
31482	337
17738	337
27644	337
16175	337
19597	336
24354	335
16683	333
15180	333
26693	333
16265	333
35249	333
21646	332
16572	332
19651	330
21596	330
16495	330
29715	330
21553	329
15639	329
25766	329
27114	329
35711	328
34331	328
35472	327
28790	327
15811	327
15361	326
20312	326
27413	326
21496	325

Sum of distance
broken down by
starttime Year
vs. bikeid.

Average
distance
in miles
that a
bike is
ridden

bikeid	start.. 2018
26663	325
31919	324
16186	324
28942	323
16548	323
21172	323
19107	323
34736	322
35767	322
15160	322
29455	322
16734	322
35349	321
20942	321
19025	320
27789	319
34809	319
16178	319
26887	319
21079	319
16652	317
35731	317
15166	317
15393	317
35643	317
16019	316
16966	315
26317	315
15273	314
29787	314
35684	314
14709	314
17410	313
21096	313
18321	313
25250	313
19778	312
25068	312
20908	312

Sum of distance
broken down by
starttime Year
vs. bikeid.

Average
distance
in miles
that a
bike is
ridden

bikeid	start.. 2018
35752	312
20255	312
25946	310
28861	310
17883	309
18078	309
35717	308
18451	308
35674	307
35618	306
18507	306
26858	305
34979	305
16011	305
26708	304
17682	304
19014	304
33634	304
35758	303
29308	303
35053	303
29368	302
17656	302
34782	302
35623	302
34065	301
18691	301
18635	301
16384	301
15420	301
18029	300
26978	300
25242	299
17588	298
16805	298
27766	296
18322	296
16482	296
35630	295

Sum of distance
broken down by
starttime Year
vs. bikeid.

Average
distance
in miles
that a
bike is
ridden

bikeid	start.. 2018
26751	295
26128	294
17539	294
16775	294
16765	292
27823	291
19833	291
34796	291
21397	291
16941	291
21127	290
35560	290
35471	290
32574	290
35541	289
26059	288
15815	288
17896	287
26799	287
16857	286
35617	286
15353	285
18186	285
35770	284
25458	284
35685	284
14539	283
21472	283
35027	283
35729	283
25883	283
16169	282
35664	281
35663	281
26837	281
21367	281
28710	280
17730	280
14668	280

Sum of distance
broken down by
starttime Year
vs. bikeid.

Average
distance
in miles
that a
bike is
ridden

bikeid	start.. 2018
21031	280
20063	280
35629	279
35776	279
20868	279
26637	279
20217	278
16404	278
28301	277
29119	277
27800	277
35719	277
25106	276
21125	276
25971	275
16117	275
20549	275
35651	275
26943	275
35652	274
21573	273
15884	273
30613	273
19664	272
17950	272
35799	271
28428	271
19538	271
19746	271
16052	271
16524	270
25751	270
25676	269
25375	269
18917	268
14622	268
35793	268
35804	267
17959	267

Sum of distance
broken down by
starttime Year
vs. bikeid.

Average
distance
in miles
that a
bike is
ridden

bikeid	start.. 2018
27257	267
35666	266
18880	265
34162	265
26183	264
26383	264
15525	264
35759	264
35671	264
35588	264
25120	263
17785	263
35590	262
21018	262
18481	262
25743	261
33563	261
33611	261
25555	260
20185	260
35547	259
35642	259
35722	258
34370	258
17142	257
20024	257
29174	257
26679	256
27575	256
35772	255
16977	255
28509	255
15070	254
19460	254
26315	254
35661	253
33668	253
28474	253
17615	252

Sum of distance
broken down by
starttime Year
vs. bikeid.

Average distance in miles that a bike is ridden

bikeid	start.. 2018
35733	252
35656	252
35743	252
35545	251
35757	250
31756	250
21446	250
33844	249
18380	247
35683	247
18834	247
33676	246
35614	246
15319	246
27100	246
35779	245
18130	244
35768	244
17595	244
35670	244
33944	243
14940	243
33674	242
33679	241
33594	241
20932	240
35691	240
35593	240
17544	239
16831	239
35627	238
25107	238
14985	238
28891	238
27474	238
30270	238
27133	237
35693	237
33586	236

Sum of distance
broken down by
starttime Year
vs. bikeid.

Average
distance
in miles
that a
bike is
ridden

bikeid	start.. 2018
20506	236
16093	236
35796	236
34778	236
33555	235
28453	235
33568	235
18680	235
17835	234
33669	234
35704	234
35784	233
35787	232
34769	232
35788	232
16479	231
35659	231
15630	231
26495	231
20509	230
29549	230
17620	229
35753	229
21418	229
33641	229
25138	229
35633	229
17313	228
33587	228
35734	227
26114	226
15521	225
33677	225
16678	224
33660	224
27145	224
16220	222
26166	222
19003	221

Sum of distance
broken down by
starttime Year
vs. bikeid.

Average
distance
in miles
that a
bike is
ridden

bikeid	start.. 2018
20177	221
31598	221
33652	220
19493	219
33659	218
27633	218
24981	218
34227	217
29554	217
25848	217
35653	217
27705	216
33581	216
26604	216
16223	215
18967	215
35673	215
17981	215
26899	215
35765	215
33612	213
20664	213
25117	212
35566	212
35646	212
15417	212
21662	212
35708	211
19092	211
33578	211
25198	211
33670	211
33592	210
19813	210
28116	210
26876	209
19227	209
21120	208
29208	208

Sum of distance
broken down by
starttime Year
vs. bikeid.

Average
distance
in miles
that a
bike is
ridden

bikeid	start.. 2018
35638	208
31729	208
25014	207
35771	207
17538	207
19267	207
35700	206
16263	206
25598	205
14589	205
33562	205
35568	205
35786	205
35712	204
34371	204
15322	204
25843	203
35735	203
35639	203
33605	202
35769	202
35615	202
27812	201
35686	201
18845	200
35725	199
17663	199
30928	199
29509	199
35718	199
35668	199
17462	199
35716	199
35740	198
21648	198
35710	198
26289	197
17986	197
35667	197

Sum of distance
broken down by
starttime Year
vs. bikeid.

Average
distance
in miles
that a
bike is
ridden

bikeid	start.. 2018
35806	197
35699	197
33613	196
27550	196
35747	195
35645	195
30390	194
33598	194
35600	194
15128	194
33591	193
28969	193
28538	193
33579	193
27435	192
35622	192
35766	192
34725	192
27466	192
24939	191
35567	190
26530	190
35744	189
21315	189
25809	189
33580	189
20841	189
30562	189
35798	189
35616	189
35657	188
35791	188
26554	188
28712	188
26463	187
29475	187
35584	187
33603	187
35736	186

Sum of distance
broken down by
starttime Year
vs. bikeid.

Average
distance
in miles
that a
bike is
ridden

bikeid	start.. 2018
14708	185
26180	185
25415	185
33647	185
35596	185
33769	184
18371	184
35620	184
29779	184
35775	184
35192	184
29770	183
33628	183
35790	183
16896	183
33602	183
33620	183
24960	181
25286	181
34711	181
35706	181
16356	181
26310	181
35802	181
35781	181
35695	180
35669	180
33621	179
31862	179
35764	178
34003	178
33658	178
35597	178
27123	177
33571	177
28583	177
33626	177
17598	177
18475	177

Sum of distance
broken down by
starttime Year
vs. bikeid.

Average distance in miles that a bike is ridden

bikeid	start.. 2018
14535	176
25859	175
24804	175
14617	175
16092	174
33760	174
14996	174
35599	173
35713	173
27116	173
35698	172
25698	172
33566	172
35773	172
28705	172
33665	172
35707	172
16562	171
34816	171
35761	170
29020	170
26171	169
35750	169
35751	169
17151	169
29289	169
27592	169
35805	168
35789	168
29247	168
35697	168
27233	168
35624	167
35610	167
28063	167
35755	167
20714	166
25517	166
25388	166

Sum of distance
broken down by
starttime Year
vs. bikeid.

Average
distance
in miles
that a
bike is
ridden

bikeid	start.. 2018
28647	166
29090	166
26254	166
19758	166
18032	166
20223	165
27628	165
16837	165
33632	165
35730	164
35795	164
15705	163
34781	163
17430	161
33575	161
35538	160
25441	160
35660	159
28258	159
35631	159
35732	158
35785	158
16408	157
35603	157
16610	157
27511	157
33657	157
35756	157
26307	157
35778	156
28607	156
25217	155
33560	155
35313	155
29329	154
26252	154
25219	154
17252	153
26089	153

Sum of distance
broken down by
starttime Year
vs. bikeid.

Average
distance
in miles
that a
bike is
ridden

bikeid	start.. 2018
21528	153
16737	153
26202	152
26793	152
35621	152
27989	152
29045	151
35703	151
25371	150
27979	150
21949	150
29158	148
26263	148
35760	148
33625	148
32783	147
35726	147
35763	147
28184	147
33614	146
35742	146
17308	145
33680	144
17965	144
35613	144
33675	144
19006	143
29551	143
26936	142
26537	141
31151	140
35794	139
35650	139
31150	139
33662	138
19708	137
28134	137
31956	137
35655	137

Sum of distance
broken down by
starttime Year
vs. bikeid.

Average
distance
in miles
that a
bike is
ridden

bikeid	start.. 2018
35738	136
33599	136
35728	136
20742	136
14893	136
26323	135
25890	135
14956	134
33554	134
18219	133
25562	133
14978	133
29262	133
17007	133
19983	132
29705	132
35609	132
29616	132
33576	132
25265	131
35702	131
31668	131
27850	130
18864	130
26194	130
28998	129
29255	128
35595	128
15837	128
33648	127
31406	127
34657	127
25344	127
21229	126
33590	126
35598	126
20115	126
29531	126
26135	125

Sum of distance
broken down by
starttime Year
vs. bikeid.

Average
distance
in miles
that a
bike is
ridden

bikeid	start.. 2018
33569	125
28827	124
19765	124
26222	124
18062	124
35592	124
35797	123
27853	123
34704	123
35783	123
35654	123
29545	122
14917	121
35746	120
35780	120
26235	120
29201	120
35696	120
29781	119
27388	119
16832	119
35635	119
16463	118
29521	118
29615	117
29802	117
29766	116
33617	116
30914	114
33653	113
15106	113
35745	113
33384	112
19706	112
35709	112
21503	112
33607	112
28738	111
35607	110

Sum of distance
broken down by
starttime Year
vs. bikeid.

Average
distance
in miles
that a
bike is
ridden

bikeid	start.. 2018
35714	110
33608	110
35727	110
26624	110
15456	110
15572	109
15800	109
33646	109
35741	109
19724	108
35705	108
28458	107
33557	107
17763	107
35602	107
32991	106
29617	105
27227	104
31769	104
25376	103
26278	103
25241	102
27237	101
17008	101
26697	101
33577	100
19248	100
26770	100
35677	99
28868	99
25355	99
34804	99
26512	99
25361	99
27202	99
27549	98
16390	98
29114	97
24894	97

Sum of distance
broken down by
starttime Year
vs. bikeid.

Average
distance
in miles
that a
bike is
ridden

bikeid	start.. 2018
15402	97
35801	97
28233	96
34360	96
20865	95
25035	95
20853	95
27387	95
18287	95
33640	94
27609	94
29126	94
18646	93
31726	93
29127	93
33619	92
27289	92
14693	92
35625	92
35803	91
28698	90
17626	89
17213	89
35594	89
28135	89
27695	88
33650	88
15266	88
21035	88
18817	88
27393	88
19098	88
33180	87
26256	87
17301	87
26676	87
27790	87
34731	87
33565	86

Sum of distance
broken down by
starttime Year
vs. bikeid.

Average
distance
in miles
that a
bike is
ridden

bikeid	start.. 2018
35676	86
33573	86
27811	86
29457	86
21595	85
29229	85
29476	84
35688	84
35724	83
27453	83
33589	83
35577	83
16534	83
27977	82
25674	82
28610	82
19005	81
35720	81
20380	81
34661	81
28579	81
24812	81
25511	81
25440	80
27690	79
33604	79
26519	79
18733	79
15833	79
20780	78
17291	78
29454	78
28515	78
26005	77
28288	77
16523	77
27930	77
25101	77
14953	77

Sum of distance
broken down by
starttime Year
vs. bikeid.

Average distance in miles that a bike is ridden

bikeid	start.. 2018
27933	76
35026	76
25907	76
34793	76
33699	75
35792	74
20073	74
33682	74
17935	73
29451	73
29560	73
35694	72
16429	71
16124	71
27963	71
29663	70
29680	70
26449	70
29151	69
20902	69
26877	67
18075	67
29272	66
18122	66
26792	66
34251	66
19387	66
27041	65
35800	65
27302	65
24839	64
25189	64
33638	64
31805	64
25614	63
26188	63
29279	63
29449	62
28225	61

Sum of distance
broken down by
starttime Year
vs. bikeid.

Average
distance
in miles
that a
bike is
ridden

bikeid	start.. 2018
34813	61
29674	61
27924	60
19952	60
26199	60
25184	60
28181	59
25542	59
29200	59
27620	58
28209	58
24990	57
25158	57
29209	57
28162	56
15563	56
19329	56
31943	56
15604	55
33606	55
26856	55
35212	55
25908	55
26203	54
16841	54
34150	53
31740	53
20972	53
26300	52
28754	52
25561	51
34757	51
26238	51
31767	51
34754	51
20576	50
31702	50
29481	50
27169	49

Sum of distance
broken down by
starttime Year
vs. bikeid.

Average
distance
in miles
that a
bike is
ridden

bikeid	start.. 2018
29113	49
29500	49
29834	49
26232	47
26163	46
26162	46
31886	46
28620	46
29280	46
17828	46
31819	46
29340	46
24955	45
34841	45
17897	44
26212	44
29638	44
29570	43
26153	43
28719	43
29672	42
29533	42
35010	42
18478	42
20019	41
26296	41
29249	41
29624	40
29069	40
28058	40
29248	40
30248	39
28925	39
28598	39
33595	38
25214	37
28084	37
24901	37
15973	37

Sum of distance
broken down by
starttime Year
vs. bikeid.

Average
distance
in miles
that a
bike is
ridden

bikeid	start.. 2018
29222	36
26380	36
26198	35
26257	35
29528	34
29304	33
28740	33
35701	32
27154	32
29408	31
29653	31
28448	31
25808	31
28101	31
31775	30
28124	29
26160	29
26465	29
25081	29
24948	29
26241	29
25377	28
20689	28
35282	28
35641	27
29237	26
29530	25
18158	25
26184	25
27181	25
28997	25
24951	25
25761	25
29268	24
25699	24
28931	24
16271	24
26986	23
21357	23

Sum of distance
broken down by
starttime Year
vs. bikeid.

Average
distance
in miles
that a
bike is
ridden

bikeid	start.. 2018
29089	22
29291	21
28934	21
24970	21
26764	20
28302	20
29520	20
20786	20
26244	20
29555	20
18975	19
29287	19
29590	18
29298	18
29228	18
17782	17
34759	17
14789	17
34528	17
27482	17
14949	17
28551	17
28879	17
29614	16
17643	16
29745	16
28591	15
20723	15
28251	15
29251	15
34498	15
29418	15
28268	15
34595	15
34554	14
34543	14
34563	14
26280	14
34576	14

Sum of distance
broken down by
starttime Year
vs. bikeid.

Average
distance
in miles
that a
bike is
ridden

bikeid	start.. 2018
34457	14
15930	14
27556	13
34587	13
34422	13
26284	13
18611	13
29123	13
35680	13
34445	12
29596	12
34634	12
28246	12
29581	12
35591	12
22380	12
34633	11
34465	11
35675	11
34560	11
34603	11
34467	11
34460	10
26262	10
29682	10
35426	10
34458	10
34429	10
34903	10
34541	10
34570	10
35762	10
34617	10
16028	10
31359	9
34884	9
34611	9
29274	9
34463	9

Sum of distance
broken down by
starttime Year
vs. bikeid.

Average
distance
in miles
that a
bike is
ridden

bikeid	start.. 2018
34520	9
34521	9
29597	9
31737	9
29840	9
34568	9
29271	9
34878	9
29654	9
34443	9
34495	9
34805	9
24795	8
26306	8
34455	8
34627	8
34501	8
34572	8
34472	8
34438	8
34491	7
24928	7
34451	7
34621	7
34592	7
34493	7
26316	7
34540	7
28253	7
34573	7
26283	7
34534	7
34529	7
29642	7
34469	7
34881	7
34542	7
34558	7
34507	7

Sum of distance
broken down by
starttime Year
vs. bikeid.

Average
distance
in miles
that a
bike is
ridden

bikeid	start.. 2018
25131	7
34547	6
34872	6
34500	6
34580	6
34567	6
29593	6
27448	6
34605	6
34630	6
34544	6
34553	6
34578	6
34484	6
34551	6
29301	6
34637	6
34518	6
34632	5
34453	5
34448	5
34635	5
34514	5
34619	5
34475	5
34877	5
34535	5
28984	5
34496	5
34546	5
31906	5
34599	5
34629	5
34505	5
34512	5
34888	5
34466	5
25702	5
34887	5

Sum of distance
broken down by
starttime Year
vs. bikeid.

Average
distance
in miles
that a
bike is
ridden

bikeid	start.. 2018
34579	5
34532	5
34974	5
34489	5
34892	5
34444	4
34476	4
34488	4
34526	4
34479	4
34569	4
34552	4
34638	4
34474	4
34483	4
34485	4
34430	4
34456	4
34492	4
34879	4
34555	4
34895	4
34639	4
34628	4
34525	4
34509	4
34899	4
22611	4
34616	4
34481	4
34571	4
33644	4
34434	4
34604	4
34533	4
34601	4
34524	4
29534	4
34426	3

Sum of distance
broken down by
starttime Year
vs. bikeid.

Average
distance
in miles
that a
bike is
ridden

bikeid	start.. 2018
34450	3
34464	3
34623	3
35749	3
28334	3
34425	3
34556	3
34883	3
34494	3
34622	3
34482	3
34876	3
35418	3
34606	3
34620	3
34478	3
35443	3
34562	3
34577	3
29263	3
34886	3
34559	3
34889	3
34564	3
34607	3
34459	3
34477	3
34446	3
34636	3
34536	2
35414	2
34549	2
34523	2
34428	2
34473	2
26123	2
34897	2
34517	2
34539	2

Sum of distance
broken down by
starttime Year
vs. bikeid.

Average
distance
in miles
that a
bike is
ridden

bikeid	start.. 2018
34530	2
21341	2
34435	2
34480	2
34538	2
23654	2
27664	2
34527	2
34502	2
33733	2
35425	2
34600	2
35831	2
34624	2
34454	2
34152	2
34510	2
34487	2
34325	2
34490	2
34440	2
34503	2
34516	2
34545	2
29607	2
35611	2
34882	2
35503	2
34431	2
28411	2
34631	2
34839	2
34898	2
33729	1
31041	1
34462	1
34447	1
34508	1
34581	1

Sum of distance
broken down by
starttime Year
vs. bikeid.

Average
distance
in miles
that a
bike is
ridden

bikeid	start.. 2018
34515	1
34902	1
34452	1
34618	1
34602	1
34596	1
34880	1
34891	1
34594	1
34506	1
35424	1
34905	1
34427	1
35490	1
34597	1
33548	1
34449	1
34608	1
24849	1
33518	1
34504	1
34421	1
34499	1
34893	1
34557	1
34904	1
35637	1
29149	1
34461	1
34441	1
34437	1
15518	1
35605	1
34550	1
34565	1
34439	1
35422	1
34432	1
34834	1

Sum of distance
broken down by
starttime Year
vs. bikeid.

Average
distance
in miles
that a
bike is
ridden

bikeid	start.. 2018
34471	1
34609	1
34513	1
34548	1
34436	1
34442	1
34952	1
33727	0
35533	0
34537	0
34924	0
34625	0
34867	0
34896	0
34511	0
34584	0
34522	0
34598	0
35423	0
25870	0
34894	0
34593	0
34497	0
34531	0
34468	0
22489	0
22368	0
35626	0
34561	0
34519	0
34470	0
21940	0
21928	0
17667	0

Sum of distance
broken down by
starttime Year
vs. bikeid.

Top 50
Bike
needs
repair
based
on
Number
of
Travel

bikeid	start.. 2018
30657	2,862
32124	2,728
32090	2,707
32036	2,692
32541	2,681
32195	2,627
32606	2,593
30692	2,584
31108	2,576
30315	2,570
31820	2,565
32749	2,563
31190	2,562
32115	2,560
30632	2,557
29970	2,552
32362	2,537
31981	2,535
32221	2,532
30043	2,532
32325	2,527
30624	2,527
33196	2,523
31226	2,523
30662	2,519
30430	2,516

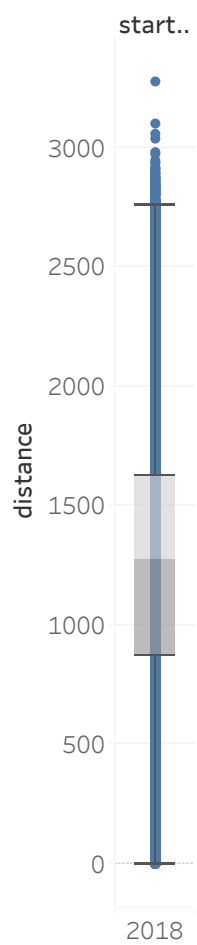
Sum of Number
of Records
broken down by
starttime Year
vs. bikeid. The
view is filtered
on sum of
Number of
Records, which
ranges from
2,500 to 2,862.

Top 50
Bike
needs
repair
based
on
Number
of
Travel

bikeid	start.. 2018
32030	2,514
33224	2,512
32517	2,511
32292	2,510
30088	2,509
32414	2,505
33098	2,503
32091	2,503
32993	2,502
32503	2,502
32001	2,501

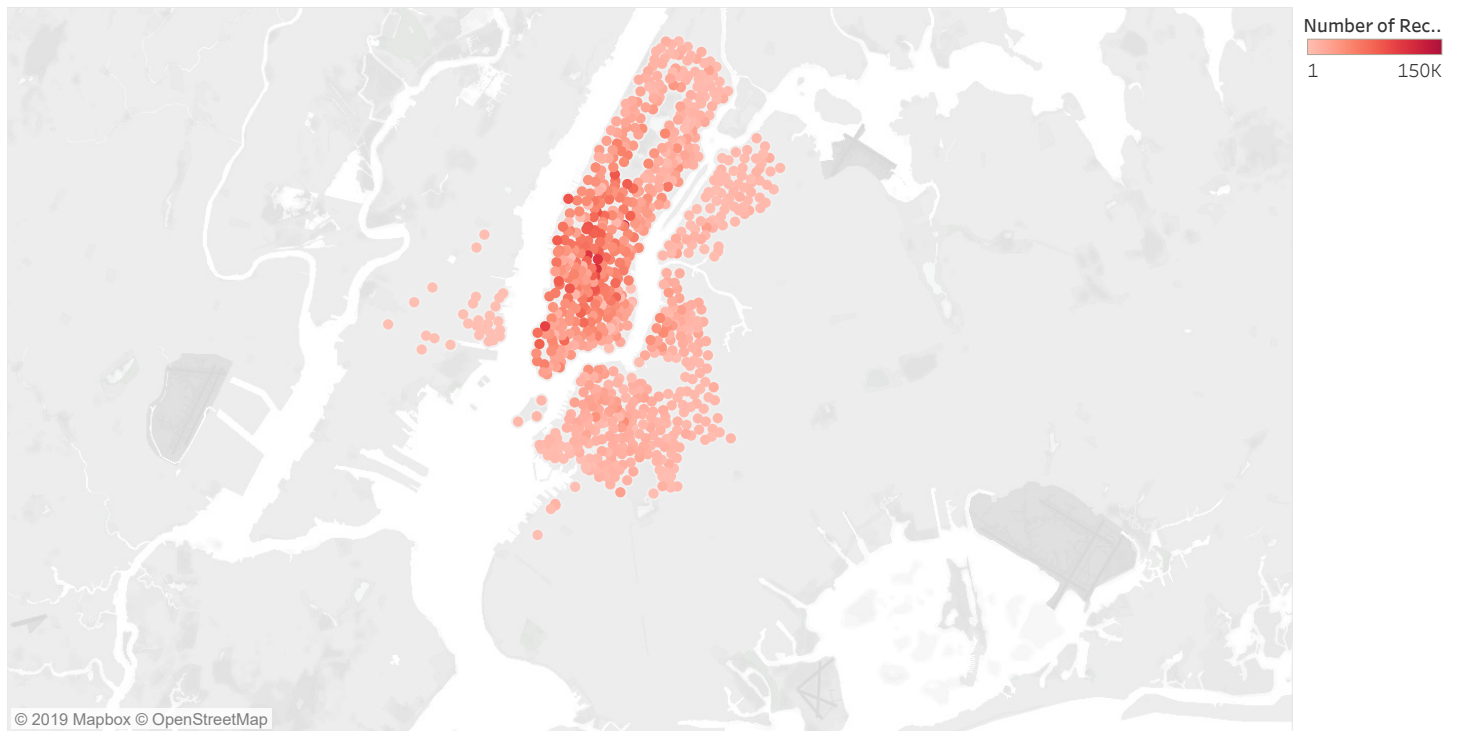
Sum of Number
of Records
broken down by
starttime Year
vs. bikeid. The
view is filtered
on sum of
Number of
Records, which
ranges from
2,500 to 2,862.

Box Plot
showing
the Utl-
ization
variable
in dis-
tance
(mile)



Sum of distance
for each
starttime Year.
Details are
shown for bikeid.

Top Stations based on Start



Map based on end station longitude and end station latitude. Color shows sum of Number of Records.