

Select a District

All

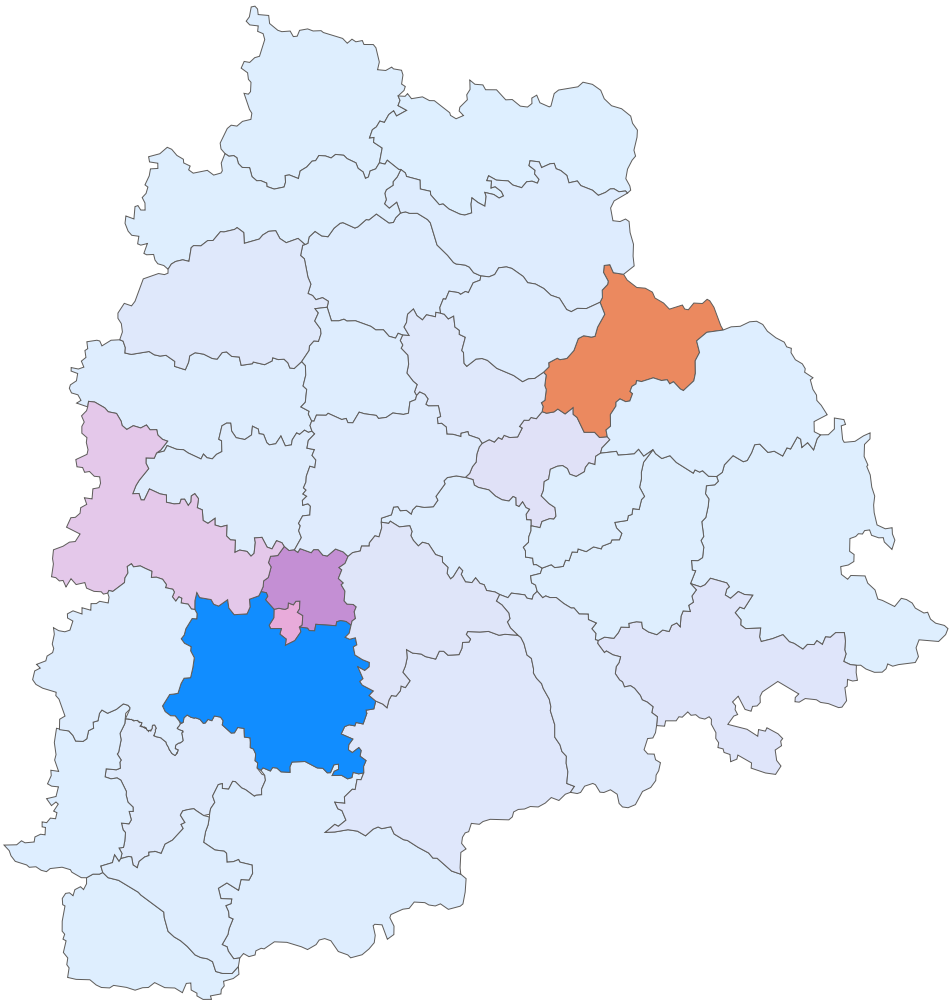
Sum of documents_registered_rev by Column2

107bn

Sum of documents_registered_rev

1M

Sum of documents_registered_cnt



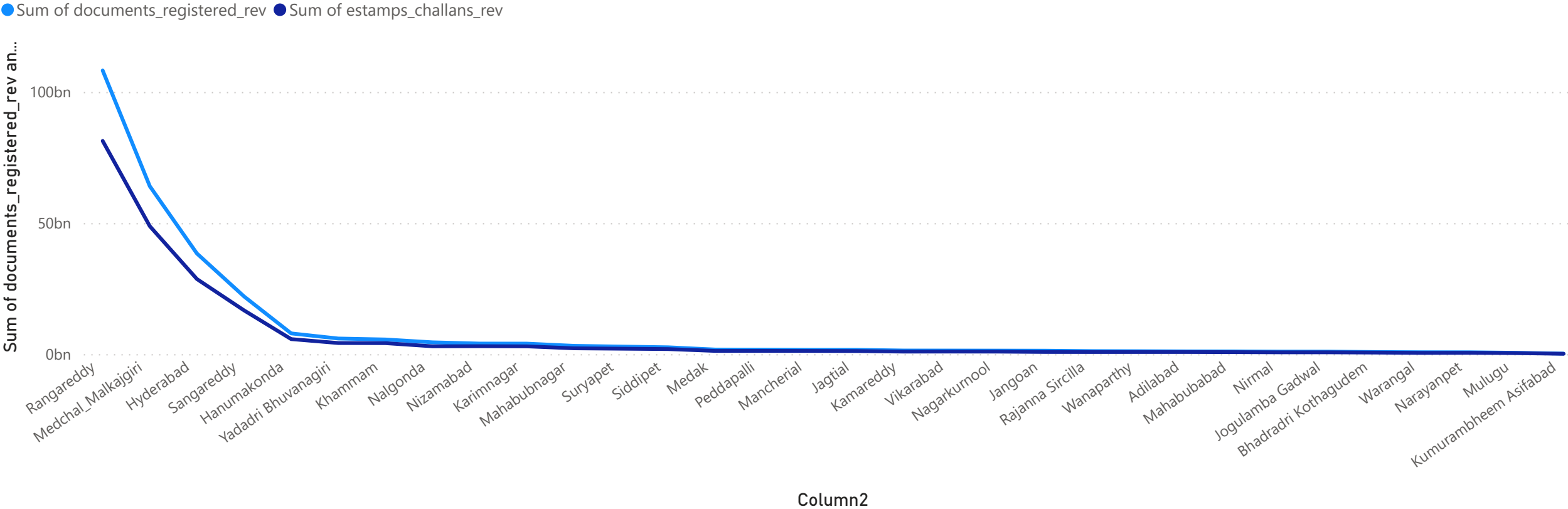
Adilabad

First Column2

Top 5

Column2
Hanumakonda
Hyderabad
Medchal_Malkajgiri
Rangareddy
Sangareddy

Sum of documents_registered_rev and Sum of estamps_challans_rev by Column2



Top 5

Column2
Hyderabad
Medchal_Malkajgiri
Rangareddy
Sangareddy

295bn

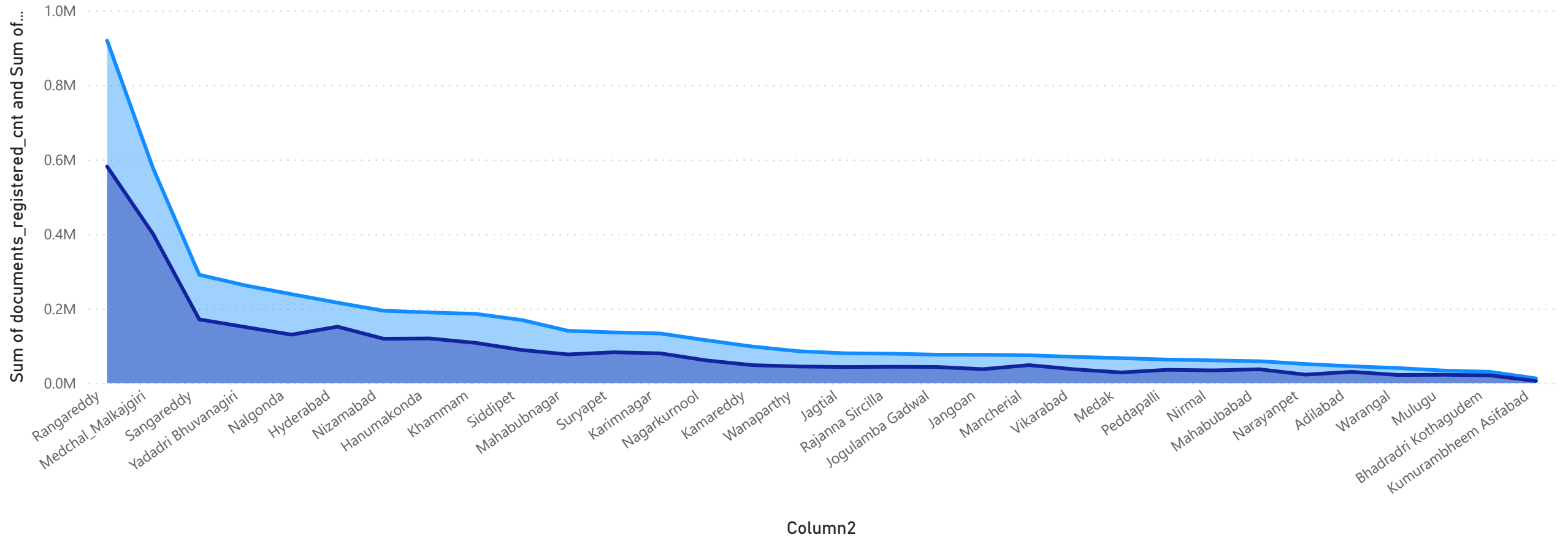
Sum of documents_registered_rev

221bn

Sum of estamps_challans_rev

Sum of documents_registered_cnt and Sum of estamps_challans_cnt by Column2

● Sum of documents_registered_cnt ● Sum of estamps_challans_cnt



① Select or drag fields to populate this visual

3M

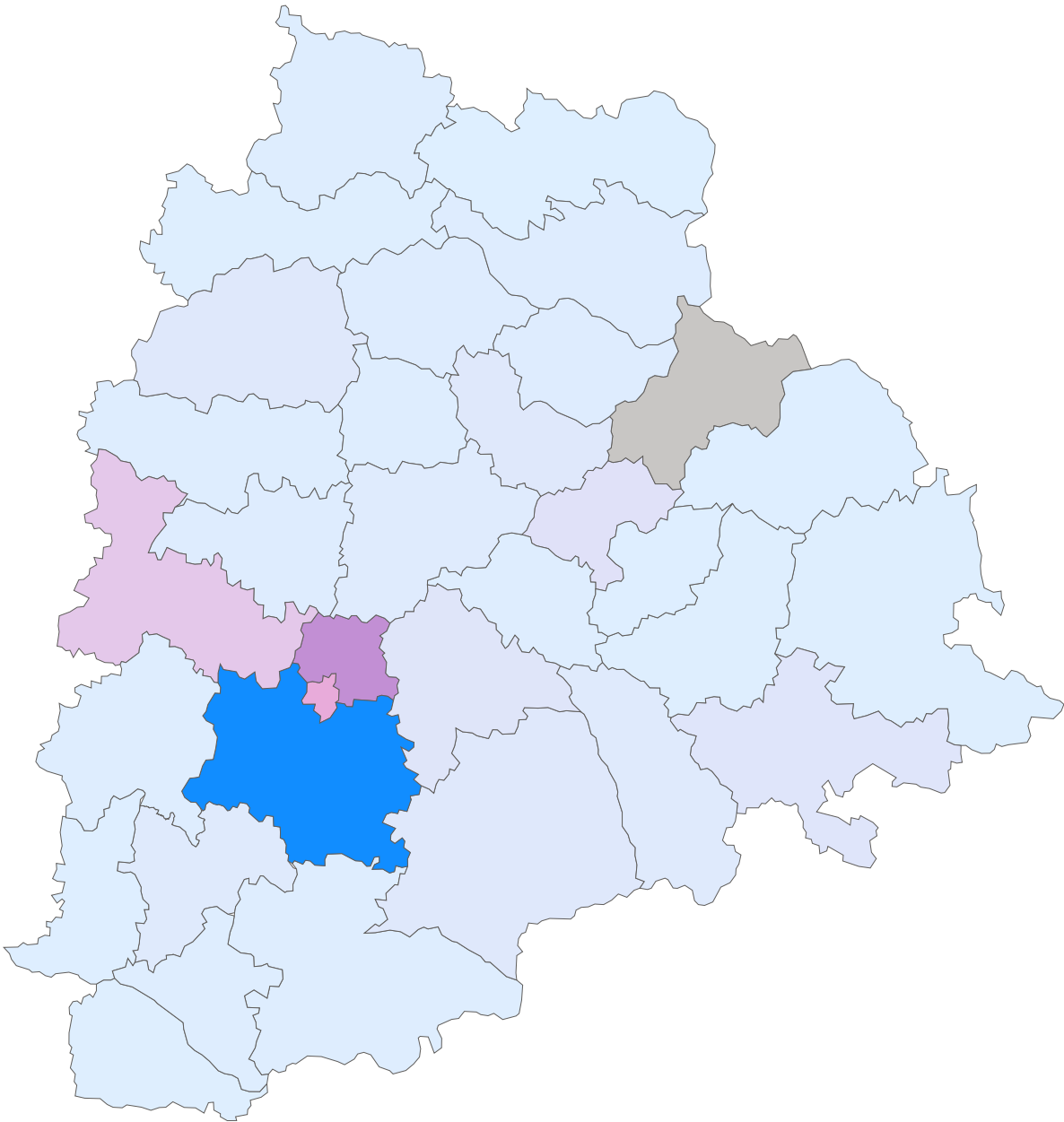
Sum of estamps_challans_cnt

5M

Sum of documents_registered_cnt

Measure 3 by Column2

 Select or drag fields to populate this visual



516bn

Measure 3

Adilabad

First Column2

6M

Sum of Brand_new_vehicles

Column2: Multiple sel...

Select all

Adilabad

Bhadradri Kothagudem

district

...

892427

Sum of fuel_ty...

102263

Sum of fuel_ty...

88343

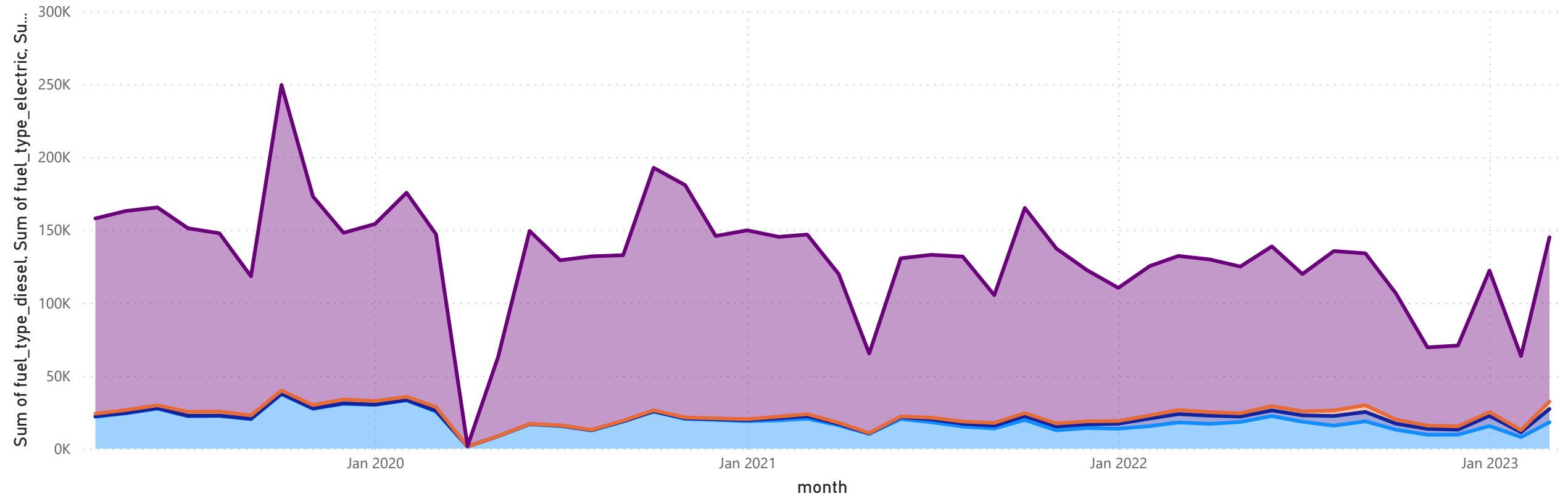
Sum of fuel_ty...

5273010

Sum of fuel_type...

Sum of fuel_type_diesel, Sum of fuel_type_electric, Sum of fuel_type_others and Sum of fuel_type_petrol by month

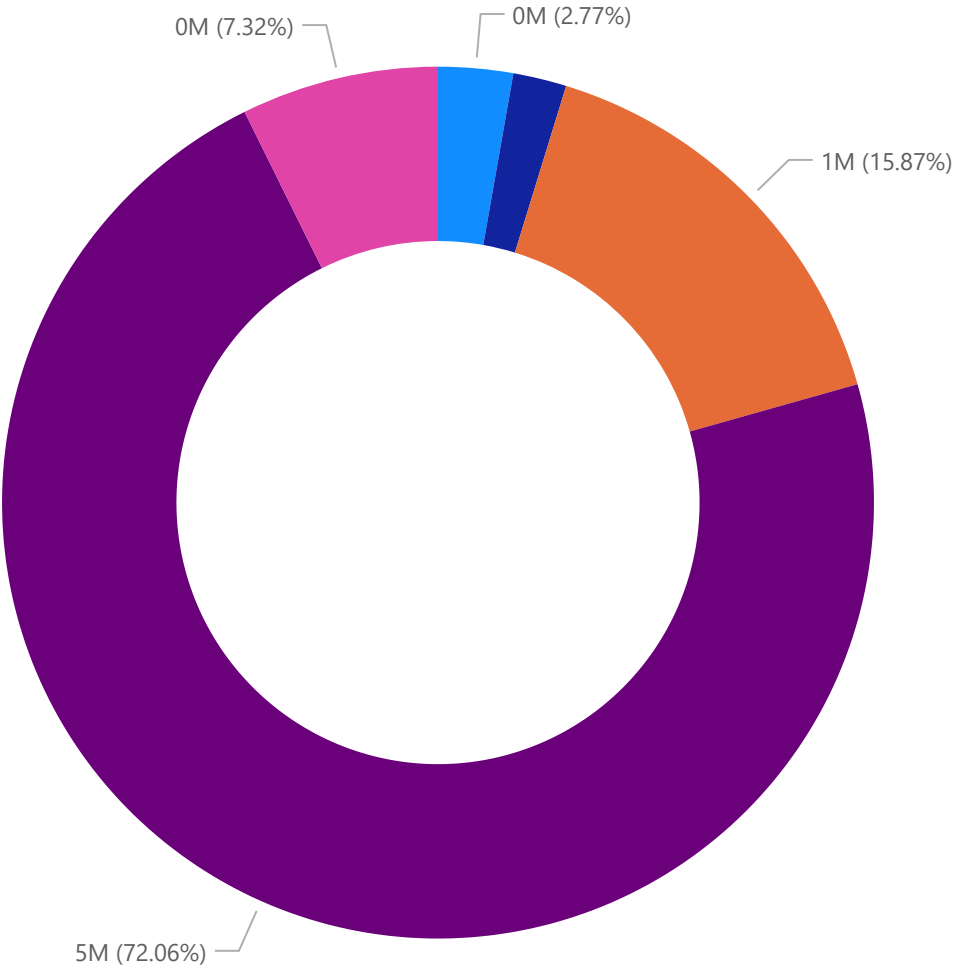
Sum of fuel_type_diesel Sum of fuel_type_electric Sum of fuel_type_others Sum of fuel_type_petrol



Column2: Multiple selecti... ✓

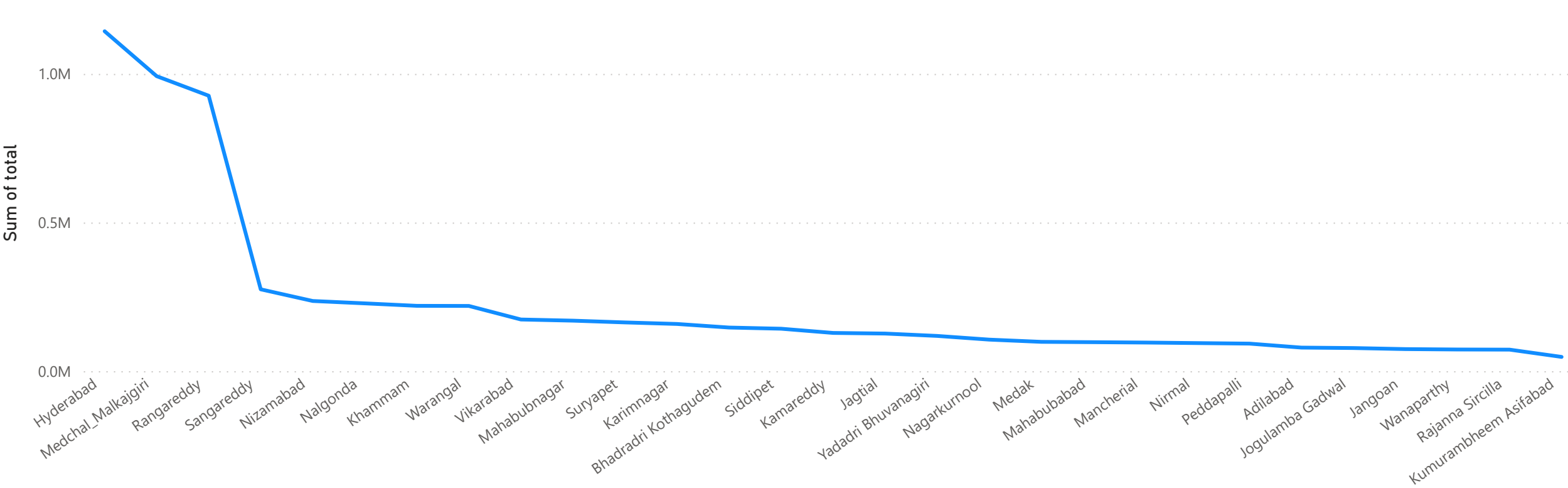
- ☒ Select all
- ☐ Adilabad
- ☐ Bhadradri Kothagudem
- ☒ district
- ☒ Hanumakonda
- ☒ Hyderabad
- ☒ Jagtial
- ☒ Jangoan
- ☒ Jayashankar Bhupalpally
- ☒ Jogulamba Gadwal
- ☒ Kamareddy
- ☒ Karimnagar
- ☒ Khammam
- ☒ Kumurambheem Asifabad
- ☒ Mahabubabad
- ☒ Mahabubnagar
- ☒ Mancherial
- ☒ Medak

Sum of vehicleClass_Agriculture, Sum of vehicleClass_AutoRickshaw, Sum of vehicleClass_MotorCar, Sum of vehicleClass_MotorCycle, Sum of vehicleClass_others and Sum of vehicleClass_others



- Sum of vehicleClass_Agriculture
- Sum of vehicleClass_AutoRickshaw
- Sum of vehicleClass_MotorCar
- Sum of vehicleClass_MotorCycle
- Sum of vehicleClass_others

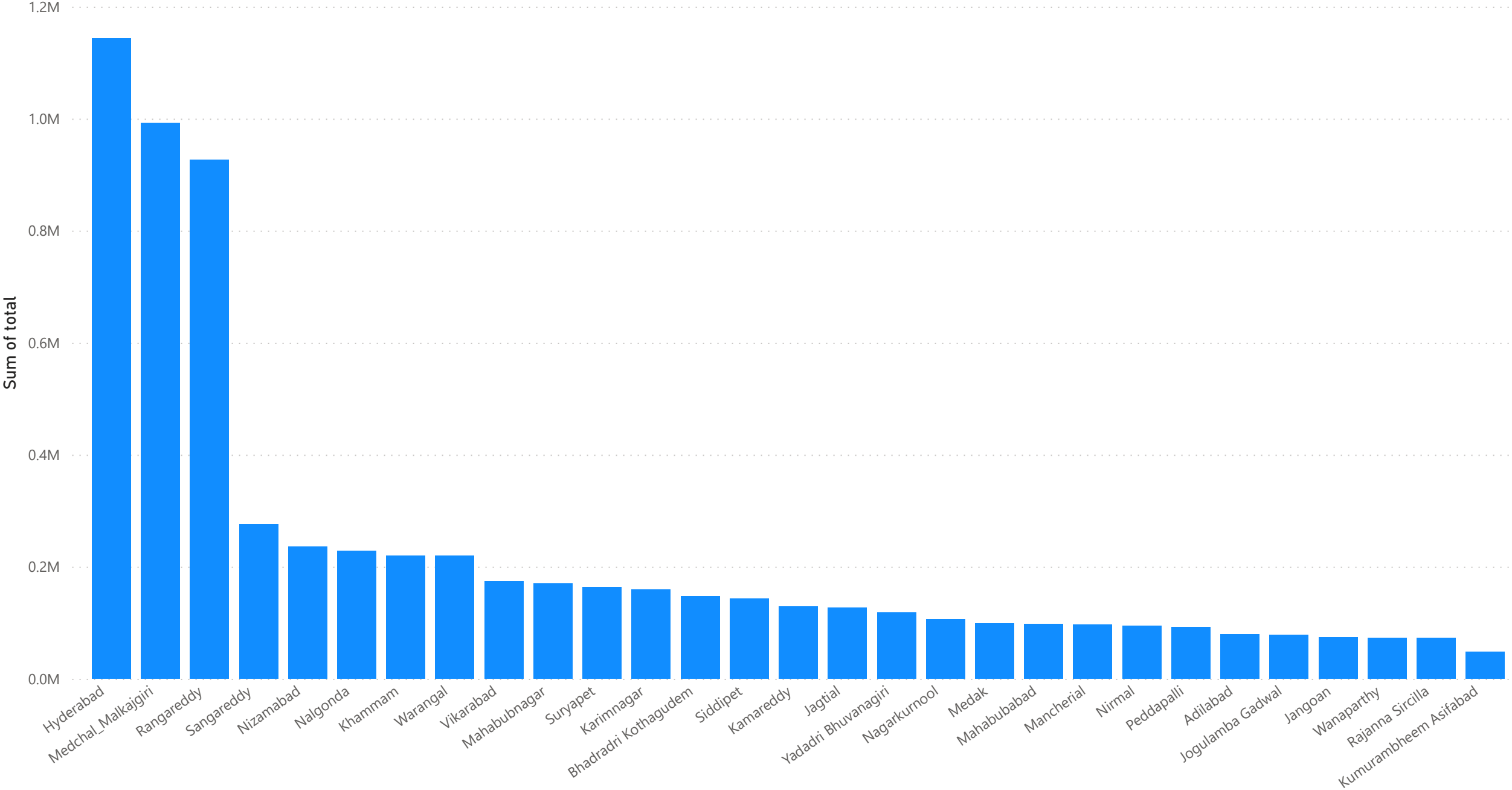
Sum of total by Column2



Column2	Sum of total
Hyderabad	1143479
Medchal_Malkajgiri	992377
Rangareddy	926633
Total	3062489

Column2	Sum of total
Kumurambheem Asifabad	48010
Rajanna Sircilla	72476
Wanaparthy	72943
Total	193429

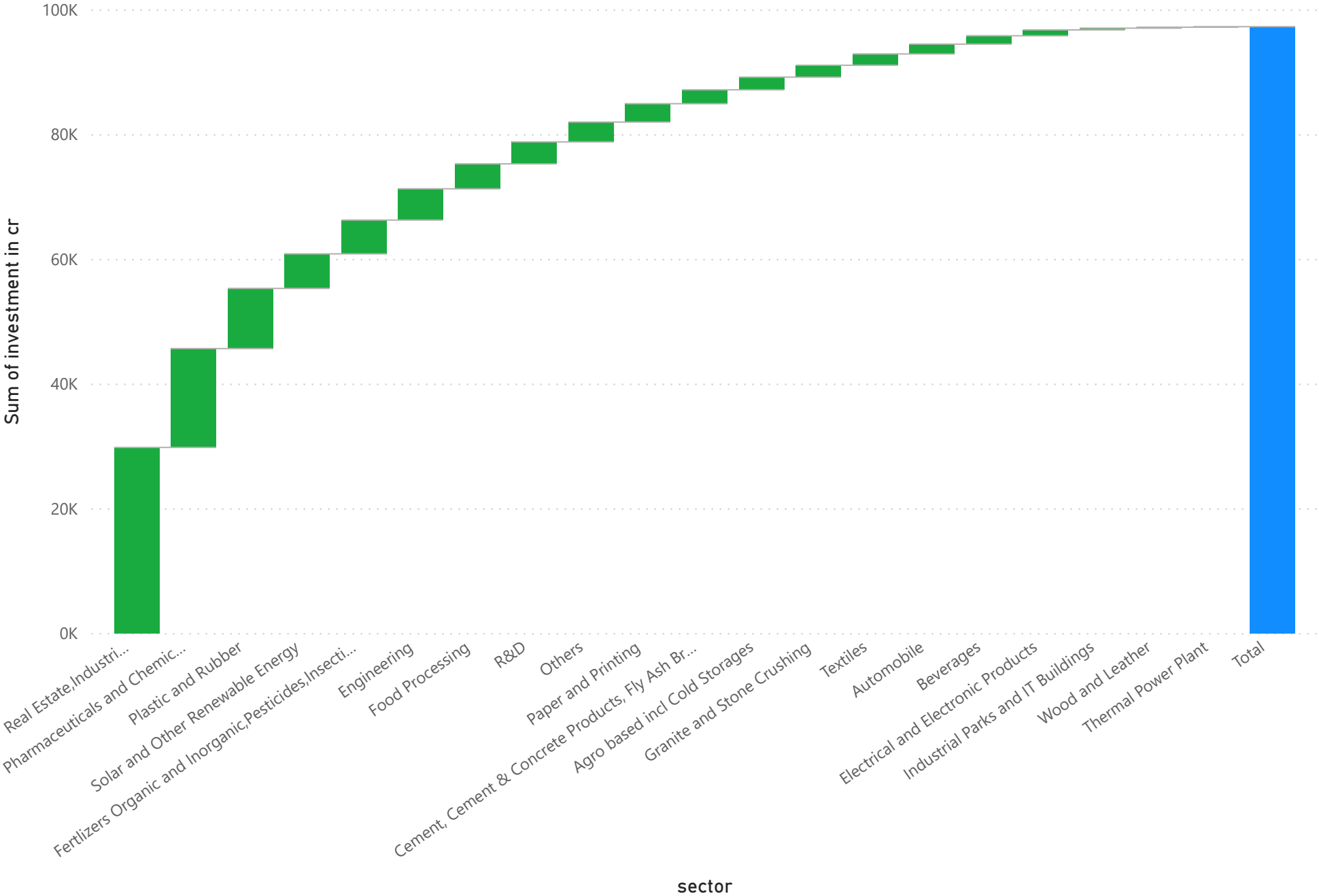
Sum of total by Column2



Column2

Sum of investment in cr by sector

● Increase ● Decrease ● Total



Column2

- ☐ Select all
- ☐ Adilabad
- ☐ Bhadradri Kothagudem
- ☐ district
- ☐ Hanumakonda
- ☐ Hyderabad
- ☐ Jagtial
- ☐ Jangoan
- ☐ Jayashankar Bhupalpally
- ☐ Jogulamba Gadwal
- ☐ Kamareddy
- ☐ Karimnagar
- ☐ Khammam
- ☐ Kumurambheem Asifabad
- ☐ Mahabubabad
- ☐ Mahabubnagar
- ☐ Mancherial
- ☐ Medak
- ☐ Medchal_Malkajgiri
- ☐ Mulugu
- ☐ Nagarkurnool
- ☐ Nalgonda
- ☐ Narayanpet
- ☐ Nirmal



Column2	Sum of investment in cr
Rangareddy	16.91
Total	16.91

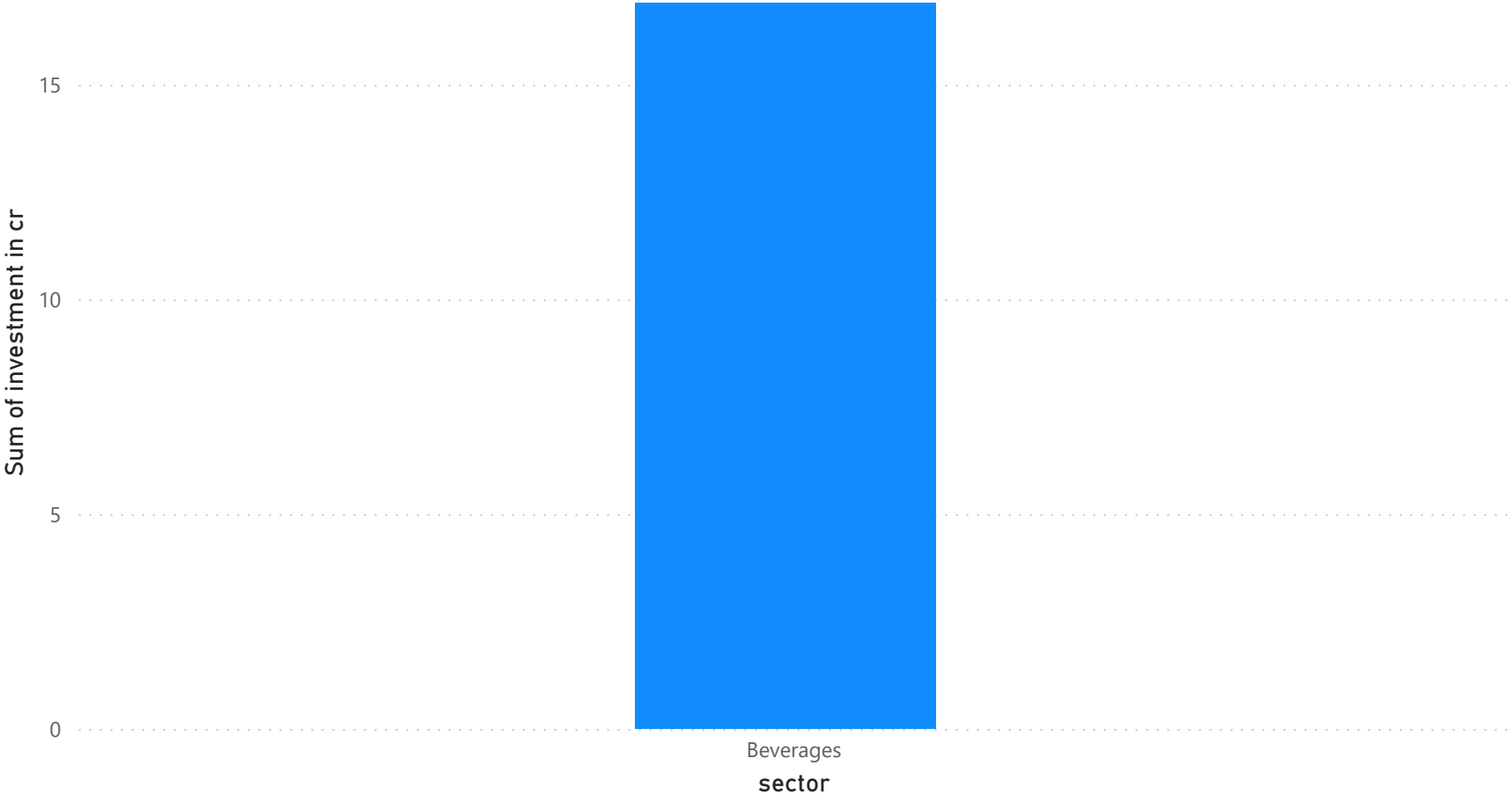
Rangareddy

First Column2

16.91

Sum of investment in cr

Sum of investment in cr by sector



Column2

☒ Select all

☐ Medchal_Malkajgiri

☒ Rangareddy

☐ Sangareddy

sector

☒ Select all

☐ Agro based incl Cold Storages

☐ Automobile

☒ Beverages

☐ Cement, Cement & Concrete Pro...

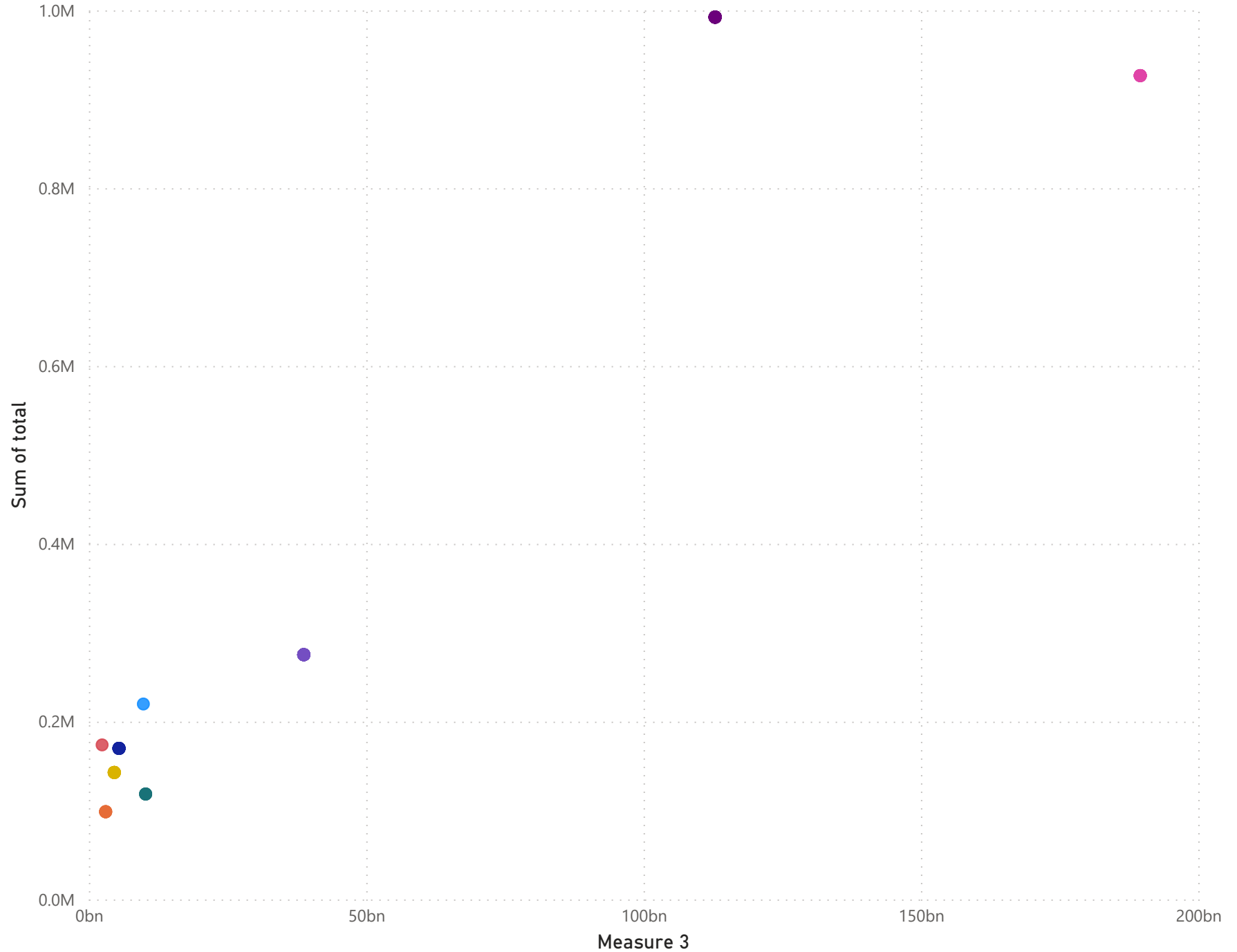
☐ Electrical and Electronic Products

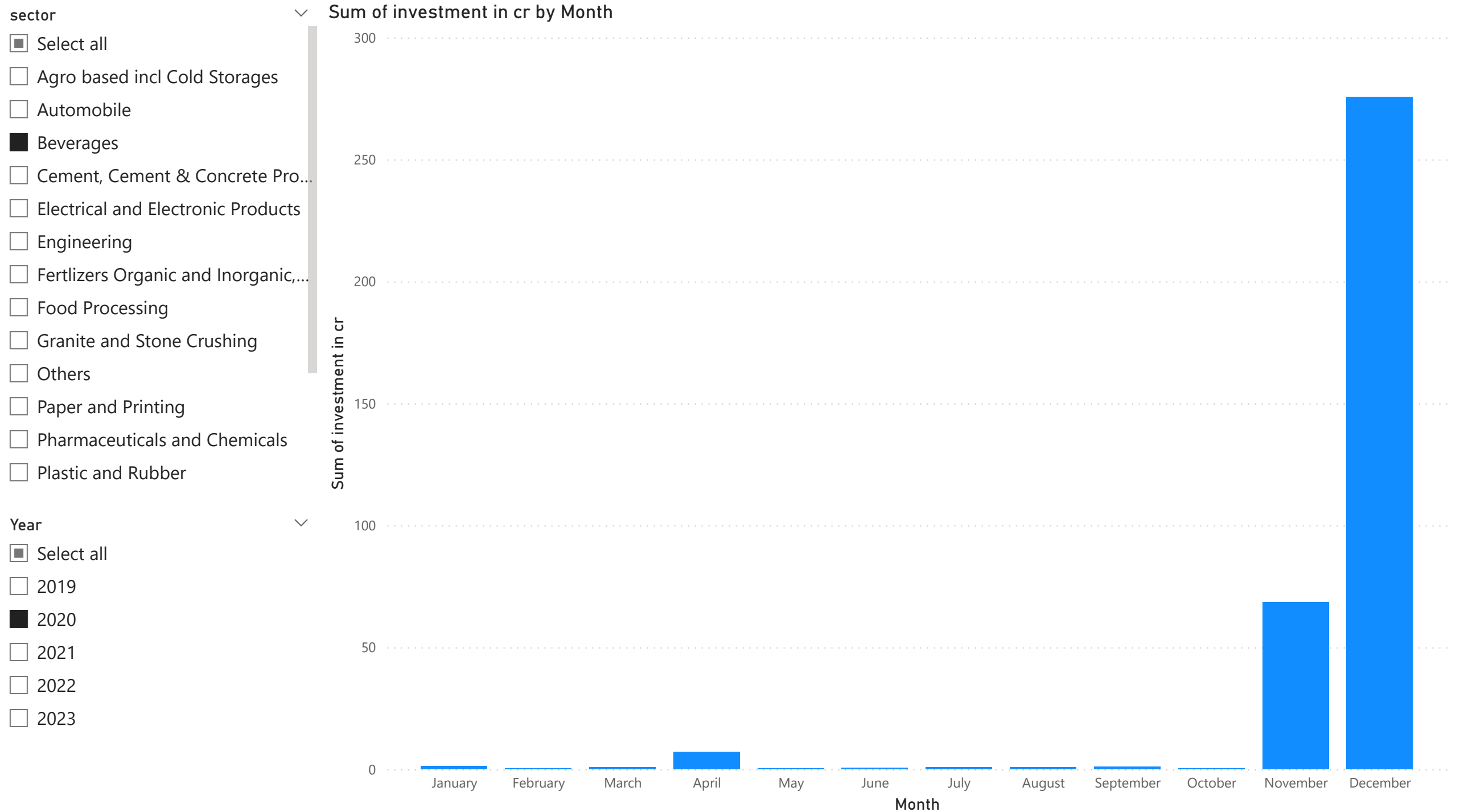
☐ Engineering

- sector
- ☒ Select all
 - ☐ Agro based incl Cold Storag...
 - ☐ Automobile
 - ☐ Beverages
 - ☐ Cement, Cement & Concret...
 - ☐ Electrical and Electronic Pro...
 - ☐ Engineering
 - ☐ Fertilizers Organic and Inorg...
 - ☐ Food Processing
 - ☐ Granite and Stone Crushing
 - ☐ Industrial Parks and IT Buildi...
 - ☐ Others
 - ☐ Paper and Printing
 - ☐ Pharmaceuticals and Chemi...
 - ☐ Plastic and Rubber
 - ☒ R&D
 - ☐ Real Estate,Industrial Parks a...
 - ☐ Solar and Other Renewable ...
 - ☐ Textiles
 - ☐ Thermal Power Plant
 - ☐ Wood and Leather

Measure 3, Sum of total, Sum of total and Sum of investment in cr by investment in cr and Column2

- Column2
- ☒ Khammam
 - ☒ Mahabubnagar
 - ☒ Medak
 - ☒ Medchal_Malkajgiri
 - ☒ Rangareddy
 - ☒ Sangareddy
 - ☒ Siddipet
 - ☒ Vikarabad
 - ☒ Yadadri Bhuvanagiri





sector

- ☒ Select all
- ☐ Agro based incl Cold Storages
- ☐ Automobile
- ☒ Beverages
- ☐ Cement, Cement & Concrete Pro...
- ☐ Electrical and Electronic Products
- ☐ Engineering
- ☐ Fertilizers Organic and Inorganic,...
- ☐ Food Processing
- ☐ Granite and Stone Crushing
- ☐ Others
- ☐ Paper and Printing
- ☐ Pharmaceuticals and Chemicals
- ☐ Plastic and Rubber
- ☐ ...

Year

- ☒ Select all
- ☐ 2019
- ☒ 2020
- ☐ 2021
- ☐ 2022
- ☐ 2023

Sum of investment in cr by Column2

