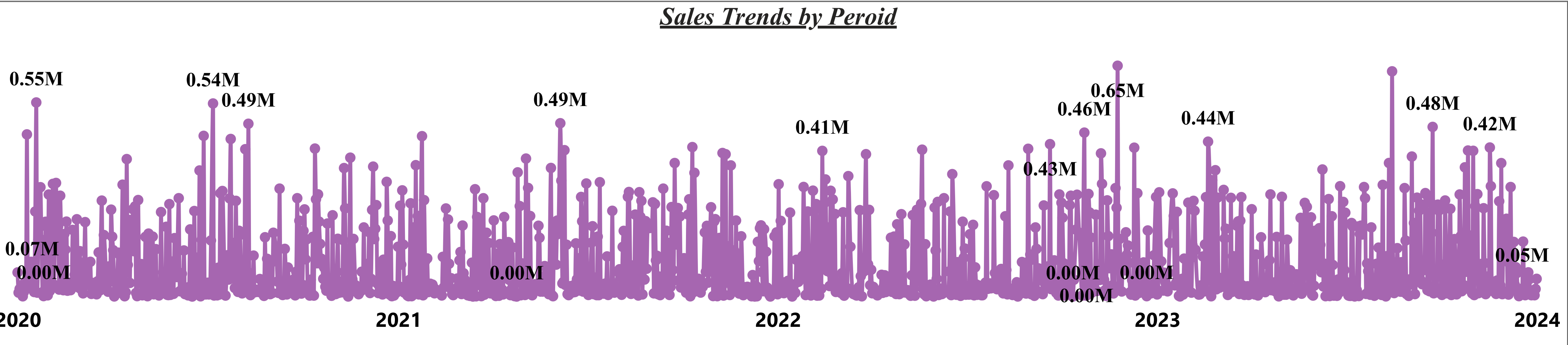
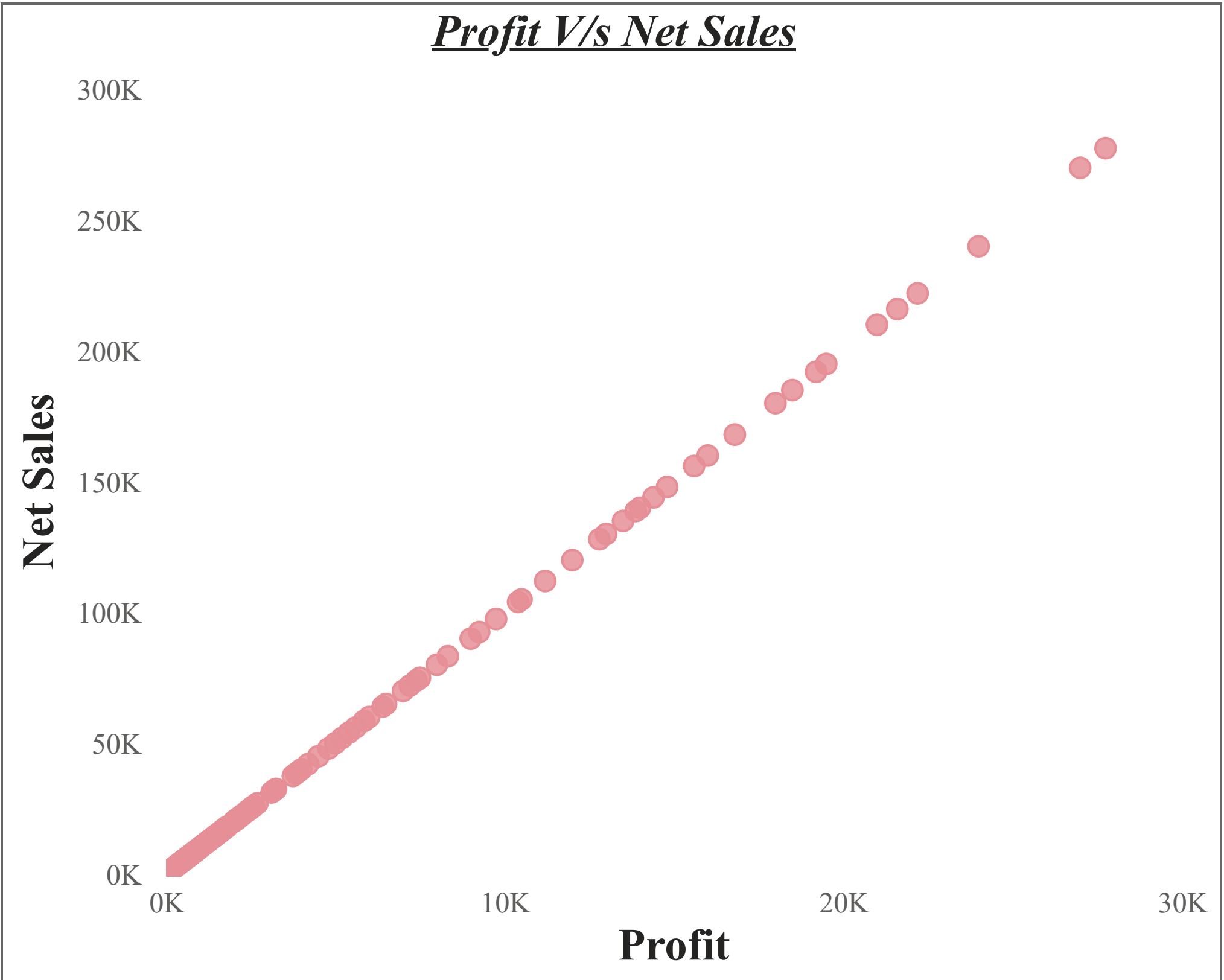


3510

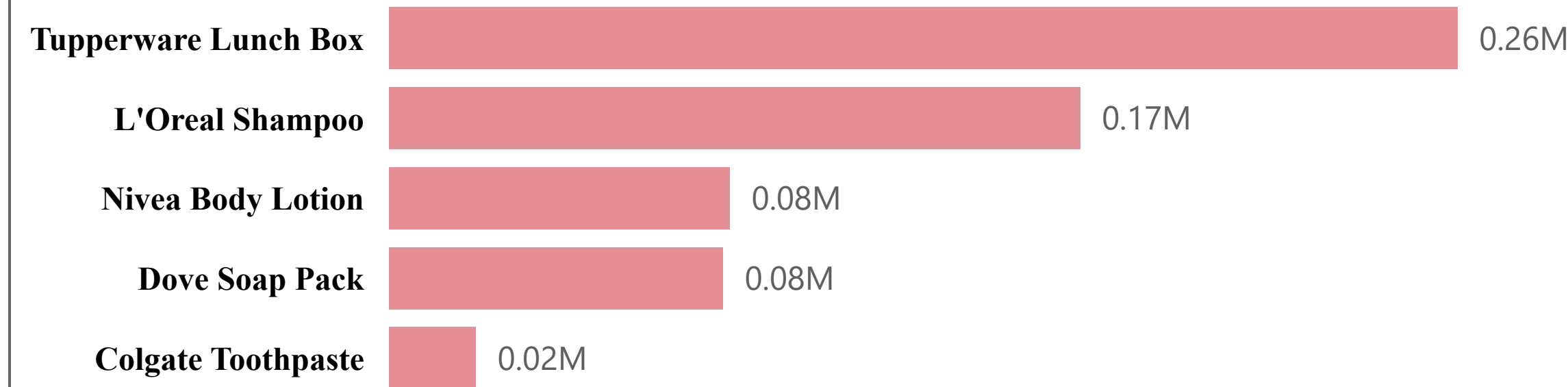
Number of Order



Top 5 Products by Sales




Bottom 5 Products by Sales



Top 5 Products by Quantity



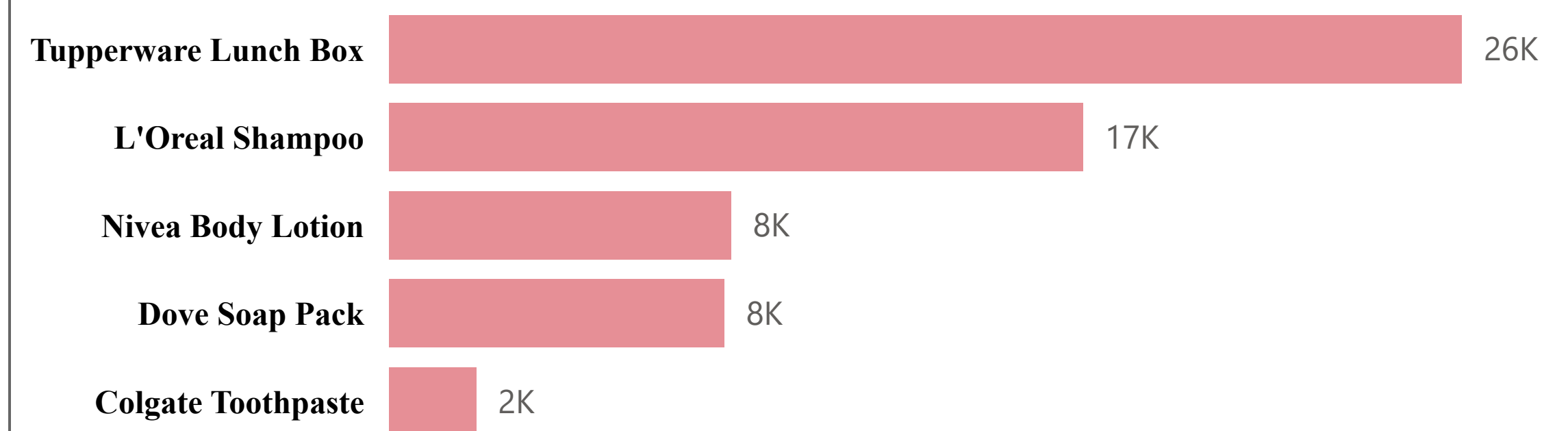
Bottom 5 Products by Quantity



Top 5 Products by Profit



Bottom 5 Products by Profit



Date Filter 1

1/1/2020

12/31/2024



Date Filter 2

1/1/2020


9/6/2024



Total Sales

Sales 1 Sales 2


122M 122M



Total Profit

Profit 1 Profit 2


12.2M 12.2M



Total Quantity Sold

Quantity 1 Quantity 2

7.1K 7.1K



Date

All

Customer Name

All

Product Name

All

Promotion Name

All

CustomerID	Order ID	Product ID	Date (dd/mm/yyyy)	Discount Percentage	Total Discount	Net Sales	Profit	PromotionID	Total Sales	Units Sold
1	29	P018	1/30/2020 12:00:00 AM	0	0.00	2,299.00	229.90	0	2299	1.00
1	59	P011	2/11/2020 12:00:00 AM	0	0.00	4,497.00	449.70	0	4497	3.00
1	87	P010	2/28/2020 12:00:00 AM	0	0.00	4,398.00	439.80	0	4398	2.00
1	160	P017	3/7/2020 12:00:00 AM	0	0.00	20,998.00	2,099.80	0	20998	2.00
1	207	P012	3/17/2020 12:00:00 AM	0	0.00	5,998.00	599.80	0	5998	2.00
1	222	P002	4/20/2020 12:00:00 AM	20	13,999.80	55,999.20	5,599.92	PR001	69999	1.00
1	268	P010	4/30/2020 12:00:00 AM	20	879.60	3,518.40	351.84	PR001	4398	2.00
1	310	P020	5/2/2020 12:00:00 AM	20	5,199.60	20,798.40	2,079.84	PR001	25998	2.00
1	424	P020	5/22/2020 12:00:00 AM	20	2,599.80	10,399.20	1,039.92	PR001	12999	1.00
1	435	P003	6/1/2020 12:00:00 AM	0	0.00	89,999.00	8,999.90	0	89999	1.00
1	496	P013	6/2/2020 12:00:00 AM	0	0.00	47,997.00	4,799.70	0	47997	3.00
1	506	P011	6/15/2020 12:00:00 AM	0	0.00	4,497.00	449.70	0	4497	3.00
1	553	P011	6/24/2020 12:00:00 AM	0	0.00	4,497.00	449.70	0	4497	3.00
1	561	P009	6/28/2020 12:00:00 AM	0	0.00	10,497.00	1,049.70	0	10497	3.00
1	752	P030	7/18/2020 12:00:00 AM	50	199.50	199.50	19.95	PR004	399	1.00