

Credit Card Transaction Report

Q4

Q3

Q2

Q1

week_start_date

All

Revenue

55M

Transaction Amount

45M

Total Interest

7.84M

transaction Count

656K

Low

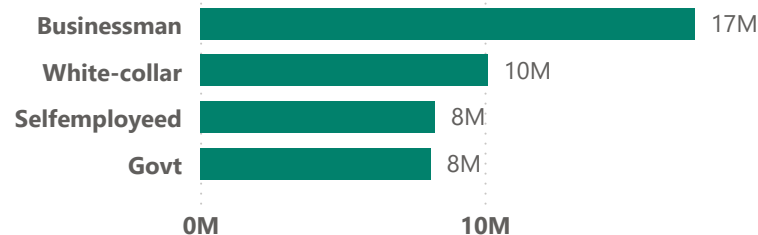
Med

High

F

M

Revenue by Customer Job Type



card_category	Sum of Revenue	Sum of total_trans_amt	Sum of interest_earned
Blue	46139398	36957875	64,95,887.74
Gold	2454072	2024078	3,73,784.16
Platinum	1135608	953314	1,61,629.05
Silver	5586332	4586746	8,12,081.28
Total	55315410	44522013	78,43,382.23

Silver

740.41M

Blue

738.99M

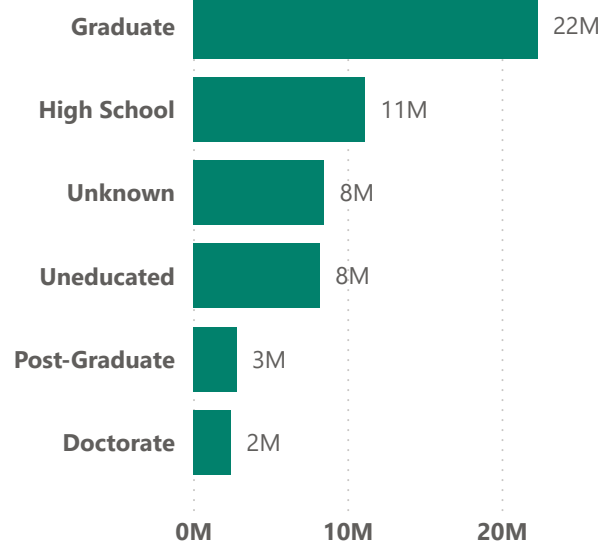
Gold

738.42M

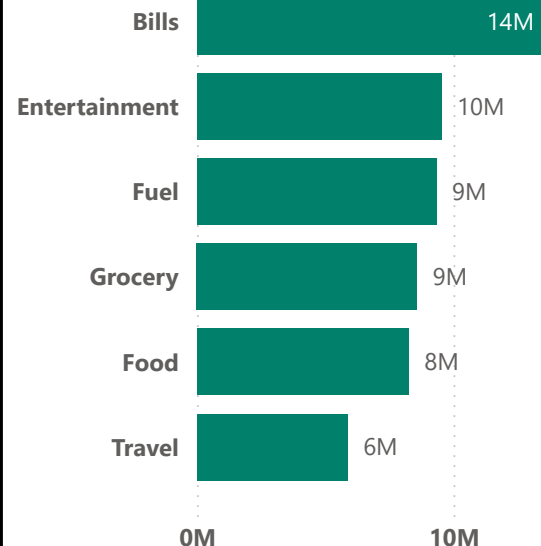
Pla...

729.88M

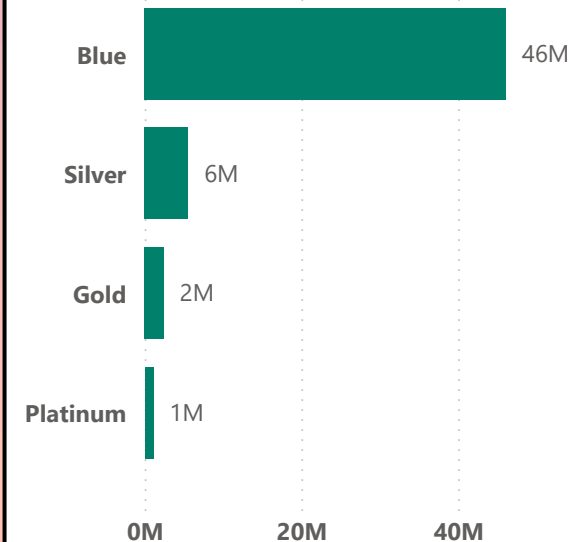
Revenue by Education Type



Revenue by Expenditure Type



Revenue by Card Category



QTR Revenue and Total Count

