

A

B

C

D

A

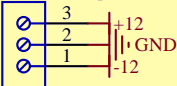
B

C

D

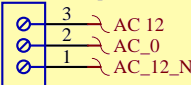
Power & Input

TB KF127 3pins 5mm 300v 10A



DCPowerTerminal

TB KF127 3pins 5mm 300v 10A



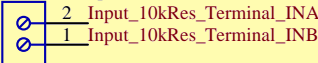
Transformer Terminal

TB KF127 2pins 5mm 300v 10A



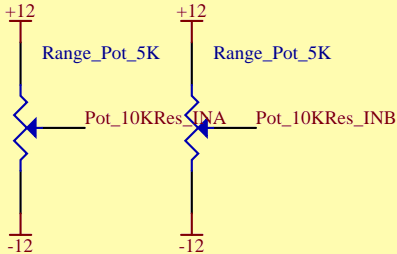
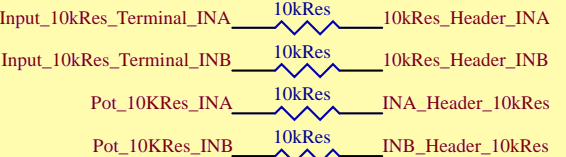
GroundTerminal

TB KF127 2pins 5mm 300v 10A

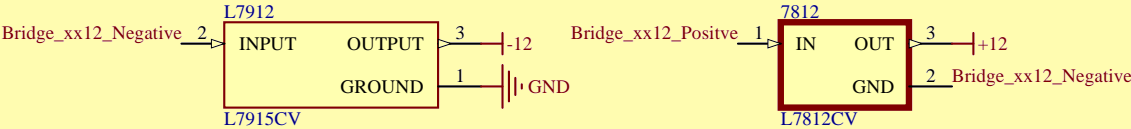


OpAmp_Input_Terminal

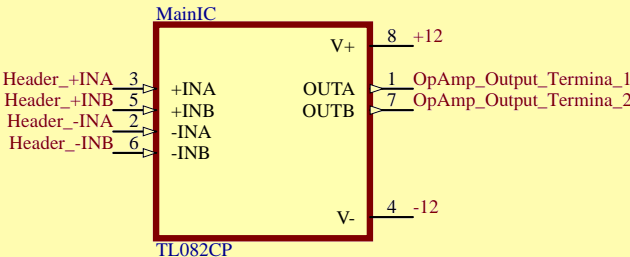
Resistors



7X12



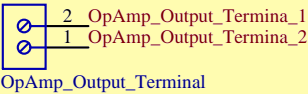
OpAmp



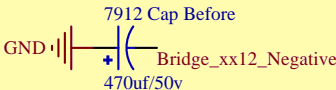
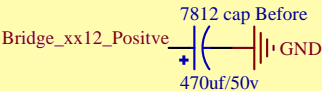
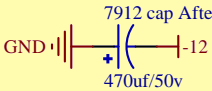
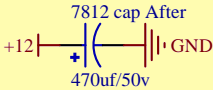
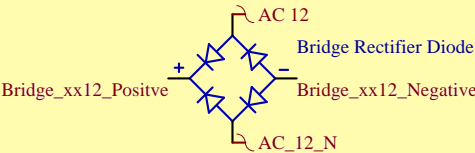
0_GND_Connection




Output



Rectifier



OpAmp Switch Headers



Title		
Size	Number	Revision
A		
Date:	8/12/2024	Sheet of
File:	C:\Users\...\Sheet1.SchDoc	Drawn By: