



Tata Open
3.28M

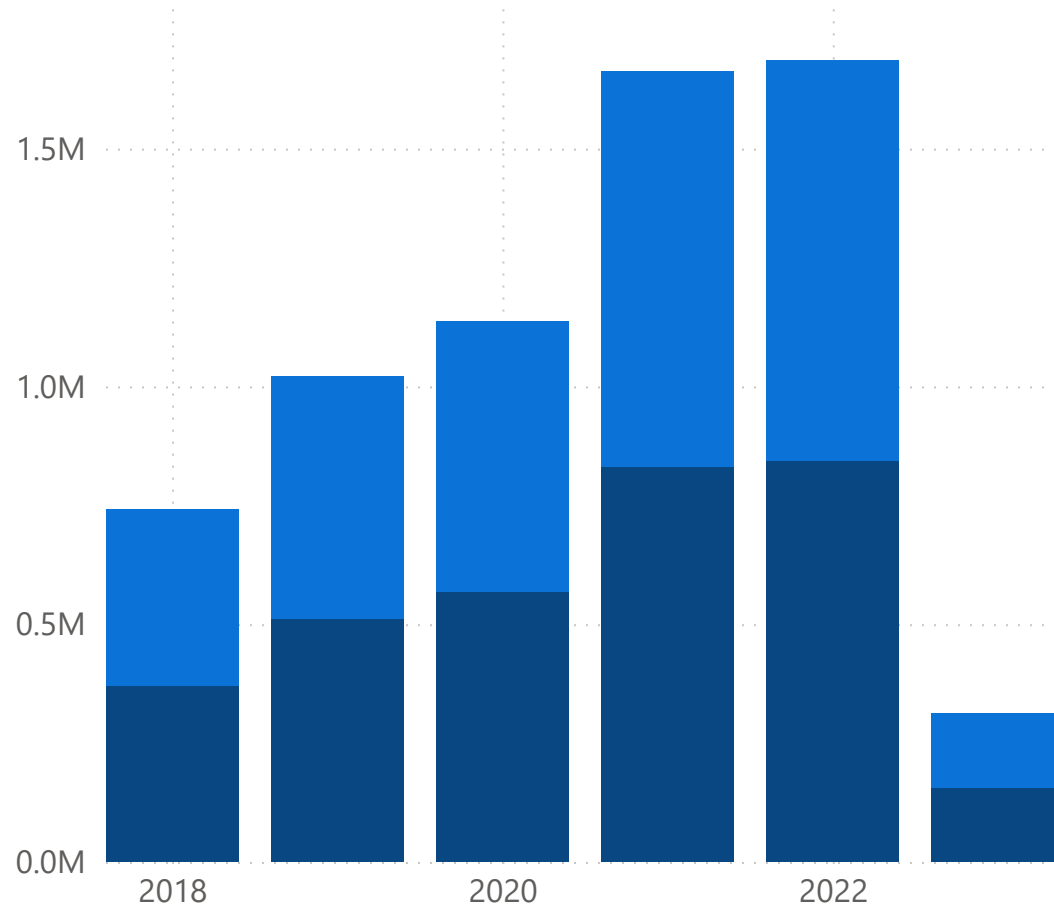
Tata Close
3.28M

Tata High
3.32M

Tata Low
3.25M

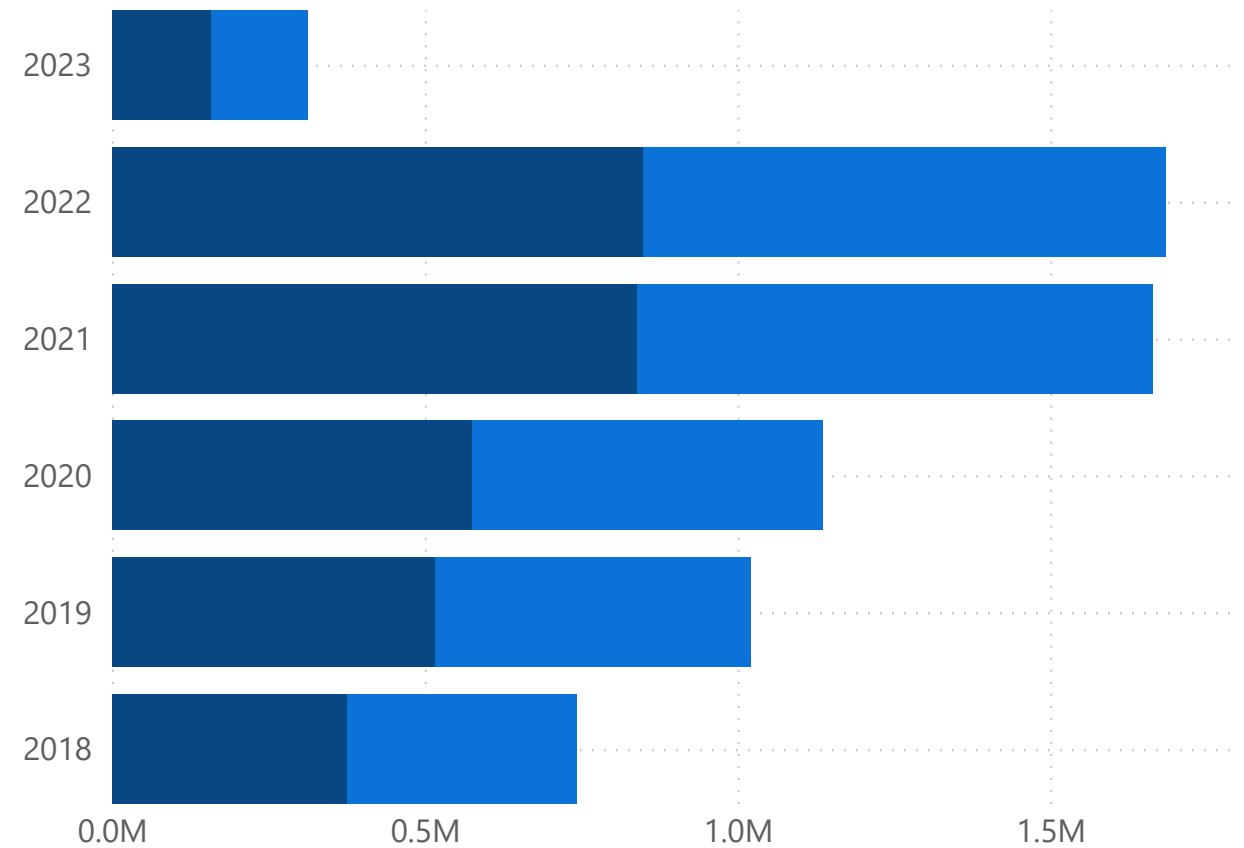
TCS Market Summary

Sum of Tata Open Sum of Tata Close

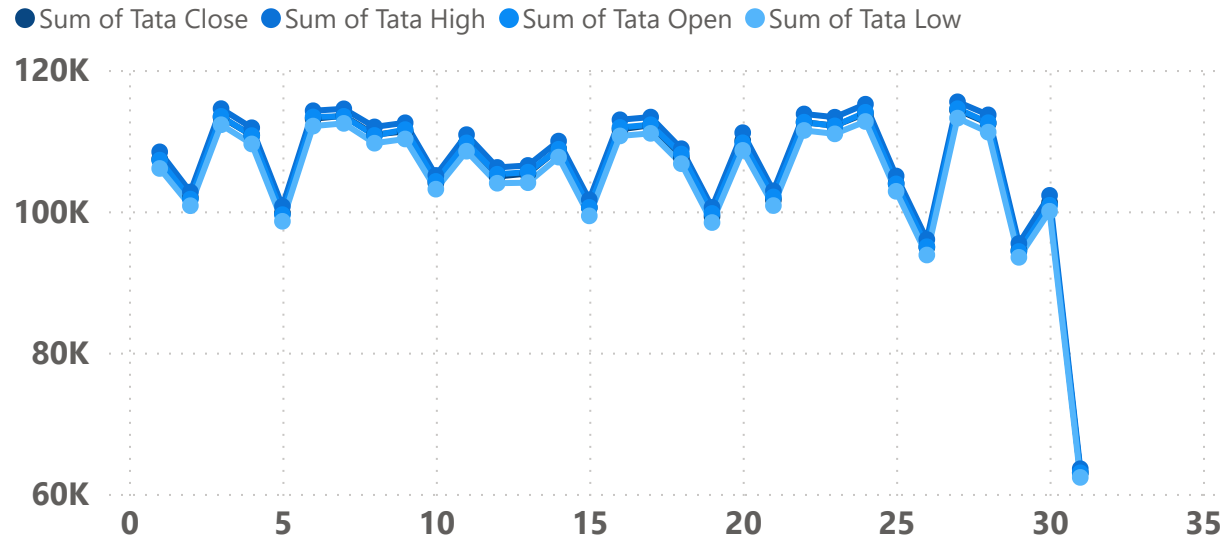


TCS Market Summary

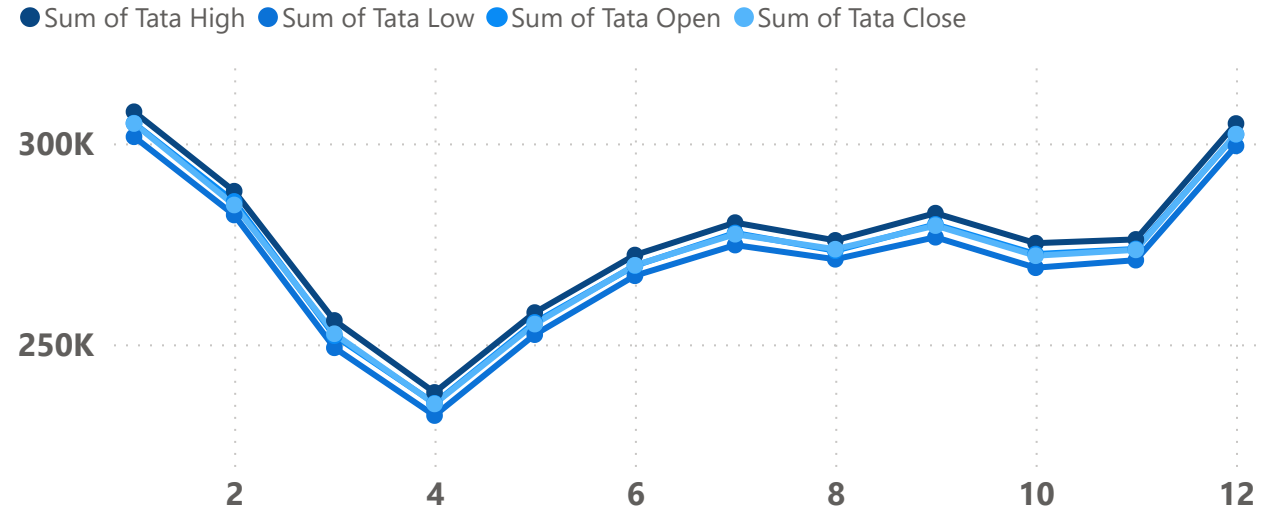
Sum of Tata High Sum of Tata Low



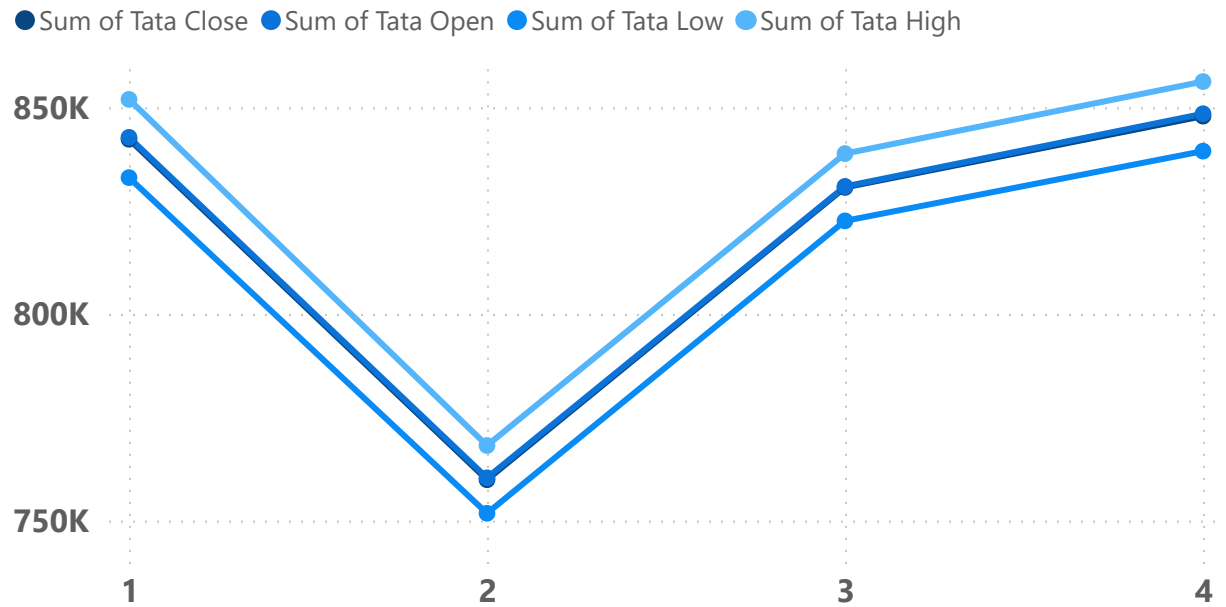
TCS Stock Day Wise



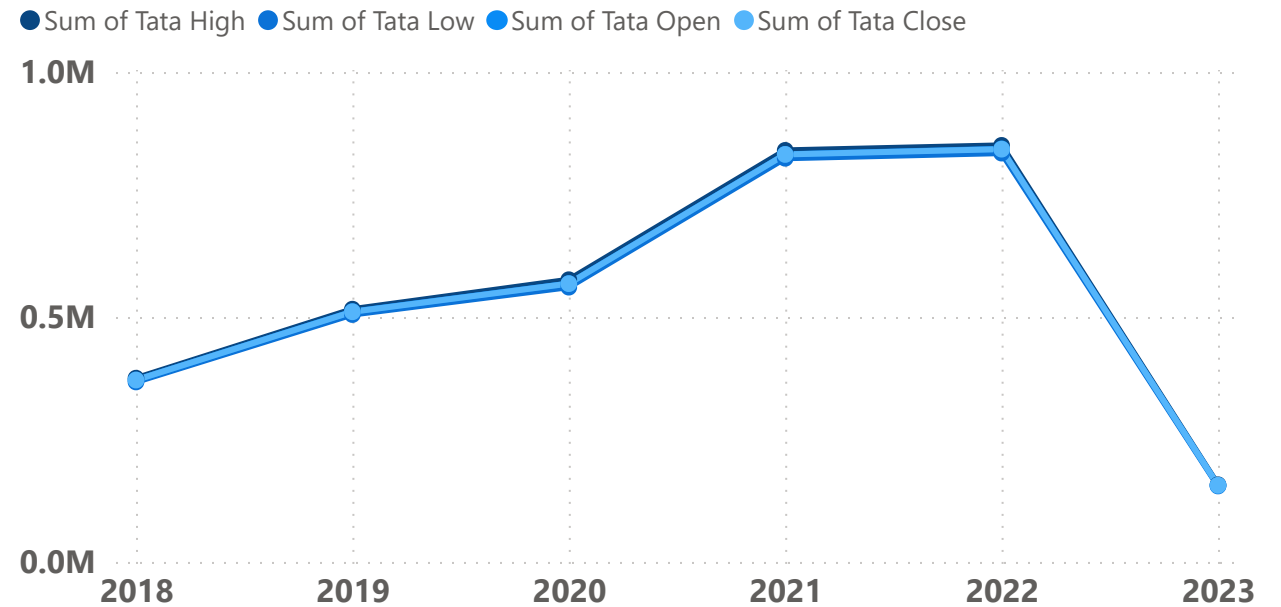
TCS Stock Month Wise



TCS Stock Quarter Wise



TCS Stock Year Wise



Date	Sum of Tata Open	Sum of Tata High	Sum of Tata Low	Sum of Tata Close
1/1/2019	1,896.00	1,910.00	1,885.00	1,902.80
1/1/2020	2,168.00	2,183.90	2,154.00	2,167.60
1/1/2021	2,880.00	2,940.00	2,879.00	2,928.25
1/10/2019	1,890.00	1,905.00	1,872.10	1,888.55
1/10/2020	2,228.00	2,234.00	2,208.00	2,213.55
1/10/2022	3,978.00	3,978.00	3,861.00	3,879.85
1/10/2023	3,285.00	3,298.00	3,230.10	3,286.40
1/11/2019	1,870.00	1,875.00	1,835.00	1,842.55
1/11/2021	3,230.00	3,230.00	3,146.55	3,176.45
1/11/2022	3,856.00	3,925.00	3,856.00	3,915.90
1/11/2023	3,290.10	3,349.50	3,271.15	3,328.70
1/12/2021	3,176.45	3,210.00	3,150.00	3,174.85
1/12/2022	3,925.00	3,929.00	3,836.55	3,859.90
1/12/2023	3,329.00	3,350.00	3,315.55	3,334.35
1/13/2020	2,217.85	2,218.95	2,184.70	2,190.35
1/13/2021	3,175.00	3,177.00	3,126.25	3,158.95
1/13/2022	3,918.00	3,923.00	3,857.00	3,897.90
1/13/2023	3,342.90	3,379.00	3,305.00	3,374.55
1/14/2019	1,850.00	1,851.00	1,810.00	1,813.25
1/14/2020	2,195.00	2,229.80	2,195.00	2,206.90
1/14/2021	2,155.00	2,266.50	2,130.40	2,250.70
Total	32,82,408.75	33,15,146.94	32,46,703.48	32,80,687.32