



WEB TECHNOLOGY PROJECT REPORT

TRITINERARY

AMOGH GARG-2020UCO1688, ANANT-
2020UCO1693, DAKSH CHETIWAL-2020UCO1646

ABOUT WEBSITE


Users can browse our curated selection of tourist attractions from the discover page to plan their next getaway. Any of the locations displayed on our website can be added to the User's personal itinerary and they can remove it if they change their mind.

FUNCTIONALITIES:

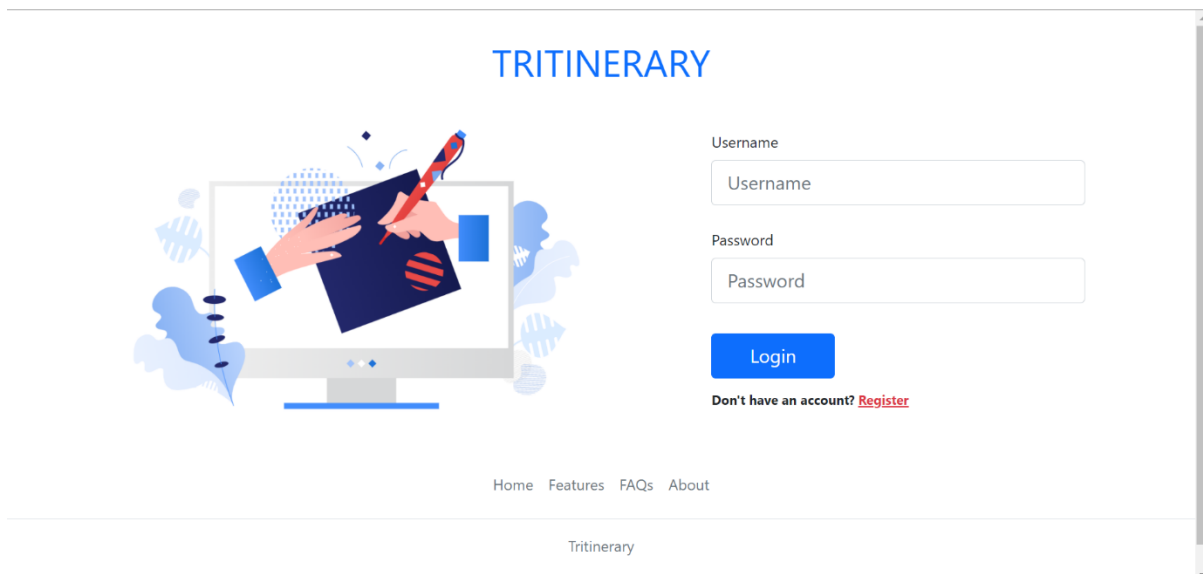
- 1. HOME PAGE:** The first page which is visible to users on opening the site.
- 2. DISCOVER PAGE-**Users can take a look at various tourist places which are sorted in a state-wise manner. The various places are provided with their description in order to make it easier for the users to plan their trip.
- 3. MY ITINERARY-**In this section a user can make his/her personalized itinerary for a trip, add places to visit day-wise and delete from itinerary. Itinerary can only be made after signing-up/logging-in and will be saved for future references and editing.
- 4. SIGN-UP AND LOGIN PAGES-**User can sign-up/login using these pages.

SCREENSHOTS

HOME:



SIGNUP/LOGIN:



TRITINERARY



Name

Username

Password

Confirm Password

Signup

Already have an Account? [Login](#)

TRITINERARY



Username

Password

Login

Don't have an account? [Register](#)

[Home](#) [Features](#) [FAQs](#) [About](#)

Tritinerary

localhost says
Wrong Username/Password

OK

TRITINERARY



Name

Daksh Chetiwal

Username

daksh

Password

...

Confirm Password

...

Signup

Already have an Account? [Login](#)

TRITINERARY:

Tritinerary

HomeDiscoverMy Itinerary

LogOut

ADD TO YOUR ITINERARY

Trip-Day

Places

Save

DELETE FROM ITINERARY

Enter the day you want to delete from your Itinerary

Tritinerary

HomeDiscoverMy Itinerary

LogOut

DELETE FROM ITINERARY

Enter the day you want to delete from your Itinerary

Delete

View Itinerary

HomeFeaturesFAQsAbout

Tritinerary

Tritinerary

HomeDiscoverMy Itinerary

LogOut

ADD TO YOUR ITINERARY

Trip-Day

1

Places

Jaipur-Hawa Maha

Save

DELETE FROM ITINERARY

Enter the day you want to delete from your Itinerary

ADD TO YOUR ITINERARY

2
Jaipur-Fort

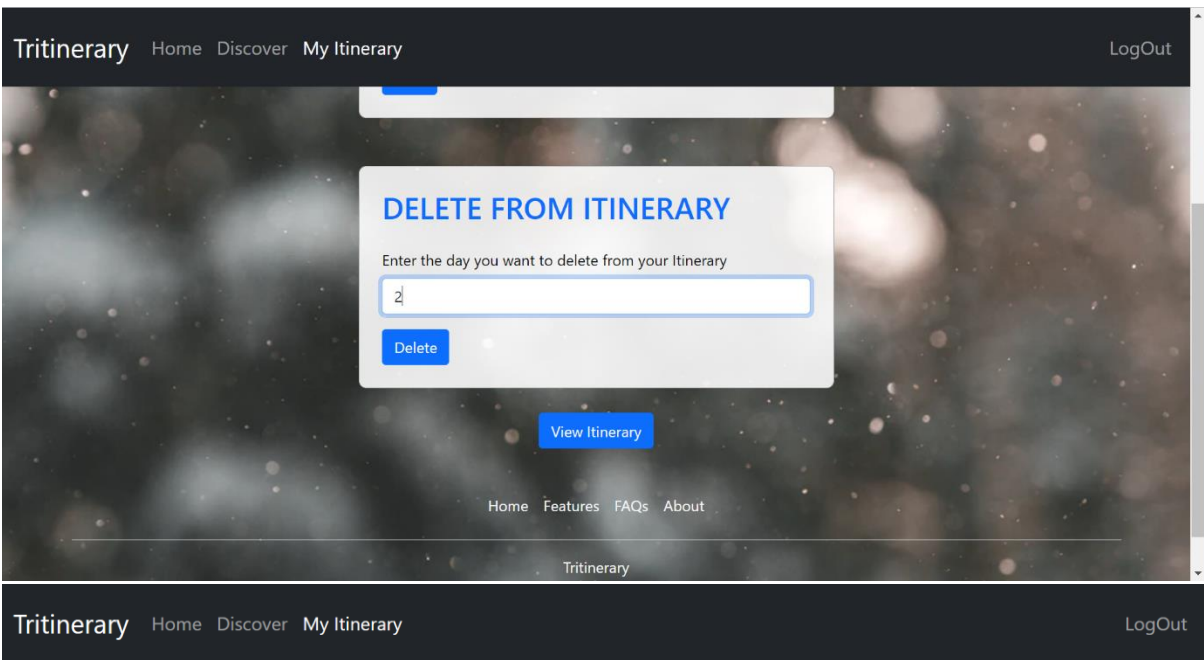
Save

DELETE FROM ITINERARY

Enter the day you want to delete from your Itinerary

YOUR TRIP SCHEDULE

Day	Your Plan
1	Jaipur-Hawa Mahal
2	Jaipur-Fort



YOUR TRIP SCHEDULE

Day	Your Plan
1	Jaipur-Hawa Mahal



DISCOVER PAGE:

Select your desired place

Delhi

Kashmir

Himachal Pradesh

Kerala

Jaipur

Andaman

Welcome to Kashmir



Home to the Himalayan mountains and equally deep valleys and fields stretching for miles, the northernmost state of the Indian subcontinent is also one of the coldest regions of the country. Because of the thin atmosphere, however, the sunlight is harsh and because of this, it is possible to suffer from both sunburns and frostbite at the same time. Pack loads of warm clothes and sunscreen!

COMPETITORS

Websites like TripAdvisor and Goibibo are our main competitors because they are also involved with rating and grading tourist attractions. While they are community driven, we give our users a curated selection. Websites such as trivago and hotels.com are not competitors because these focus on booking of hotels while our objective is location scouting. What makes us different from them is that in our website users can make their own personalized itinerary and change it accordingly. We provide various options of tourist attractions and option to make itinerary at the same platform which will make it easier for the users to plan their trips. This functionality is not provided by any of our competitors.

TECHNOLOGIES USED

1. HTML
2. CSS
3. JAVASCRIPT
4. BOOTSTRAP
5. PHP
6. MYSQL

CONTRIBUTIONS

Amogh Garg- Was responsible for the back-end part of the project and made functional sign-up/login pages. Also made the Itinerary functionality of the website in which users can make their personalized itinerary. All this work was done using php, mysql and html.

Anant- Made the Home and Discover pages using html and applied Javascript to add events responses of these two pages in order to make the website more user friendly.

Daksh Chetiwal- Was responsible for the making our website more appealing to the users and worked on CSS/BOOTSTRAP of all the pages. Also made the Navigation-Bar and the footer of the website.

