

Super Store Report

- ☐ Alabama
- ☐ Arizona
- ☒ Arkansas
- ☐ California
- ☐ Colorado
- ☒ Connecticut
- ☐ Delaware
- ☐ District of Columbia
- ☒ Florida
- ☐ Georgia
- ☐ Idaho
- ☒ Illinois
- ☒ Indiana
- ☐ Iowa
- ☐ Kansas
- ☐ Kentucky
- ☐ Louisiana
- ☐ Maine
- ☒ Maryland
- ☐ Massachusetts
- ☒ Michigan
- ☐ Minnesota
- ☐ Mississippi
- ☒ Missouri
- ☐ Montana

370.44K

Sales

5941

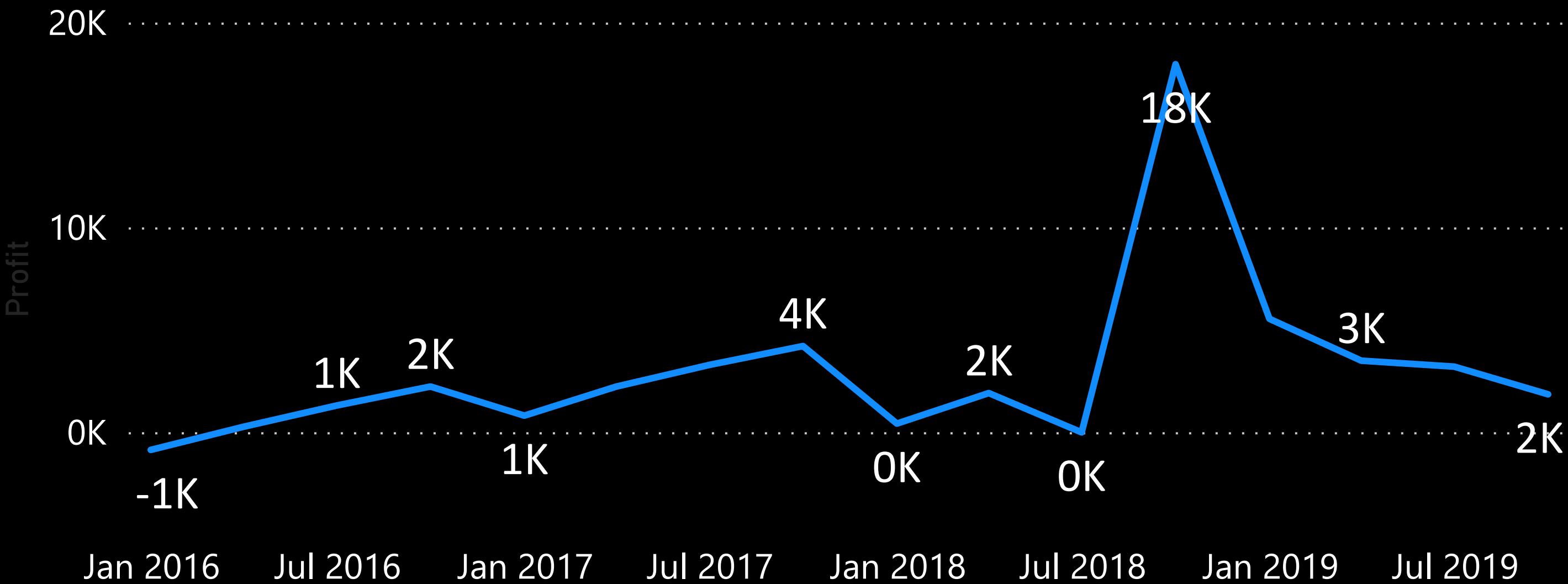
Quantity

47.83K

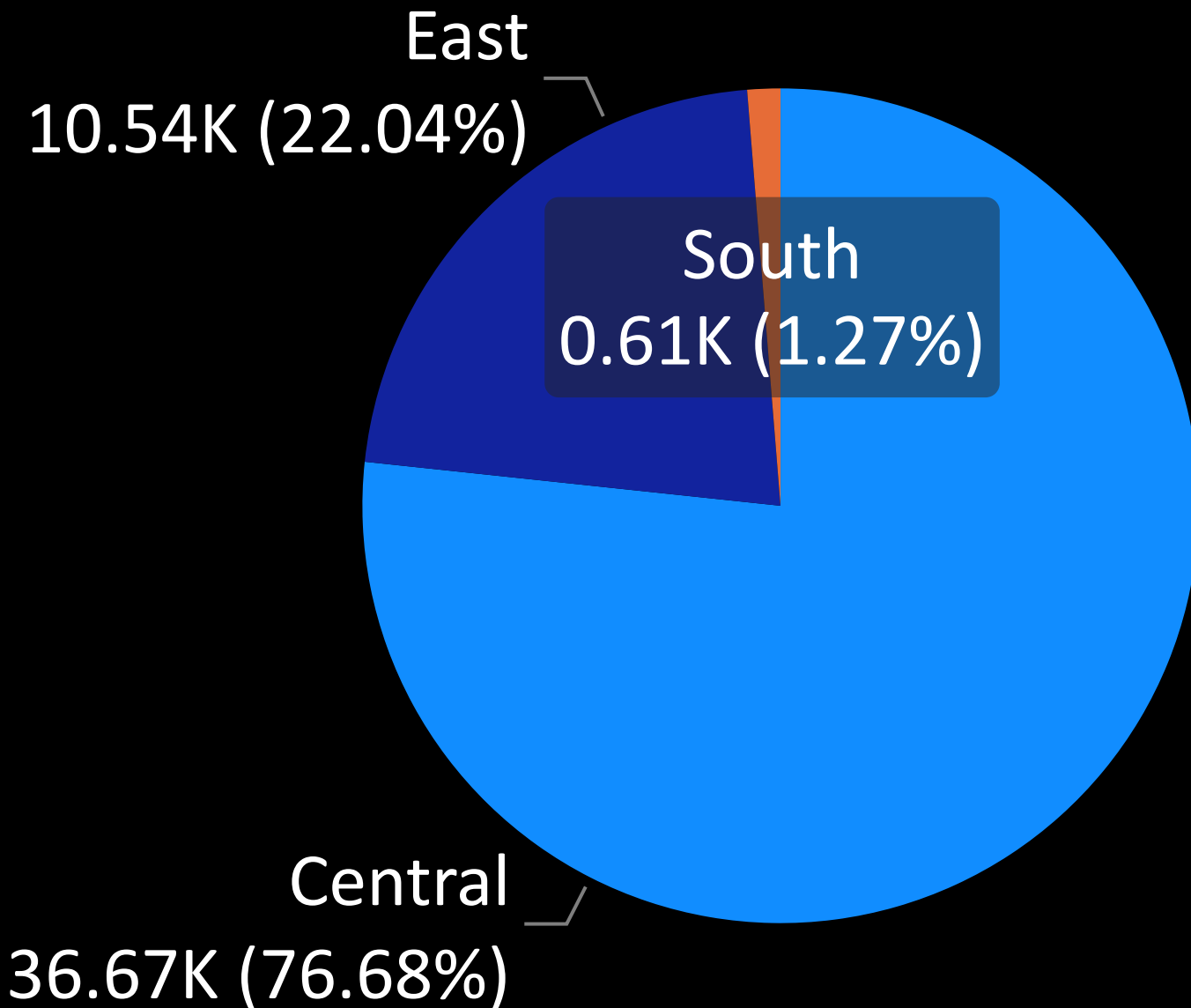
Profit

Sub-Category	Central	East	South	Total
Tables	17,507.63	1,042.16	5,786.93	24,336.72
Supplies	4,469.27	139.88	1,067.90	5,677.05
Storage	21,180.18	5,970.24	7,849.26	34,999.67
Phones	29,528.37	4,710.60	17,228.99	51,467.97
Paper	7,647.89	1,827.57	3,231.08	12,706.54
Machines	7,251.16	464.97	24,573.94	32,290.07
Labels	1,396.58	204.94	393.12	1,994.64
Furnishings	7,249.80	3,605.19	4,319.68	15,174.67
Fasteners	259.30	27.32	91.93	378.54
Envelopes	1,654.86	348.01	522.70	2,525.57
Copiers	31,069.71		1,439.97	32,509.68
Chairs	34,965.52	7,112.33	12,842.10	54,919.94
Bookcases	5,305.84	2,564.56	3,225.88	11,096.27
Total	232,196.23	37,089.88	101,151.84	370,437.94

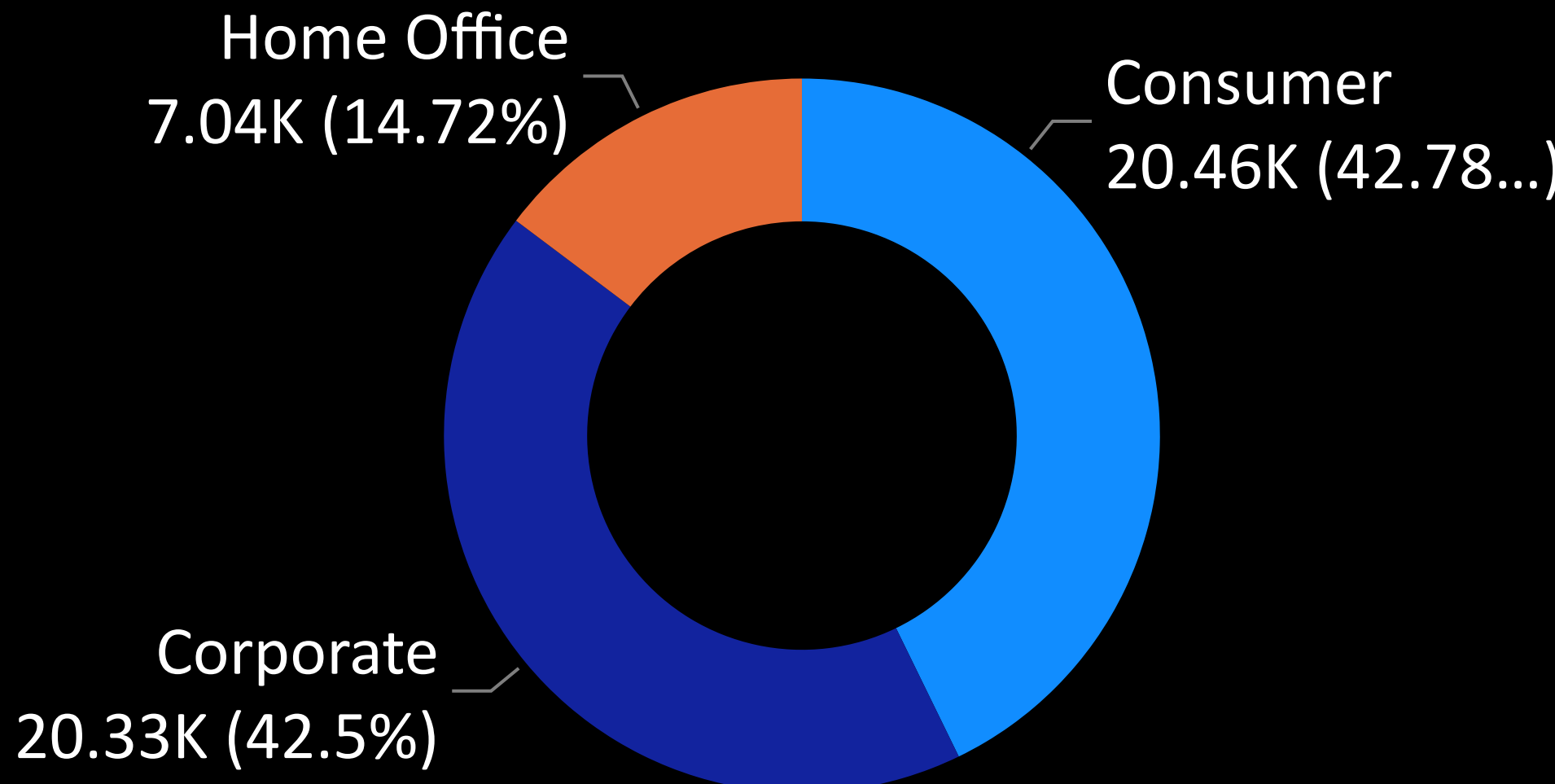
Profit by Year and Quarter



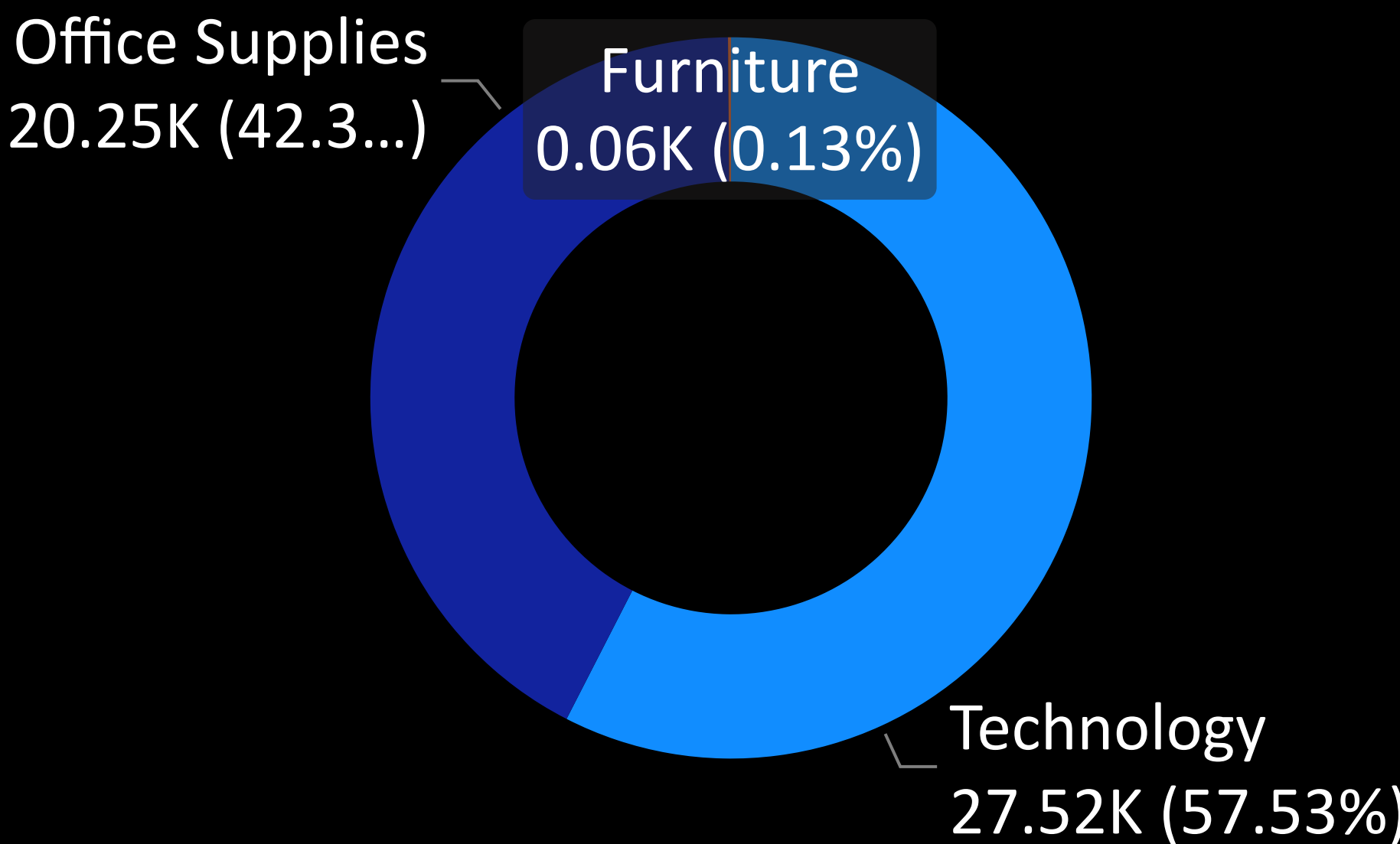
Profit by Region



Profit by Segment



Profit by Category



Profit by Sub-Category

