

Country

All

Year

All

BIKE MART

53

No : of States

6

No : of countries

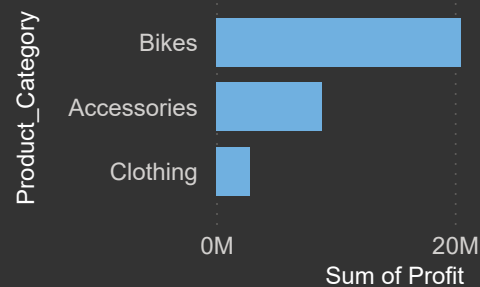
32M

Sum of Profit

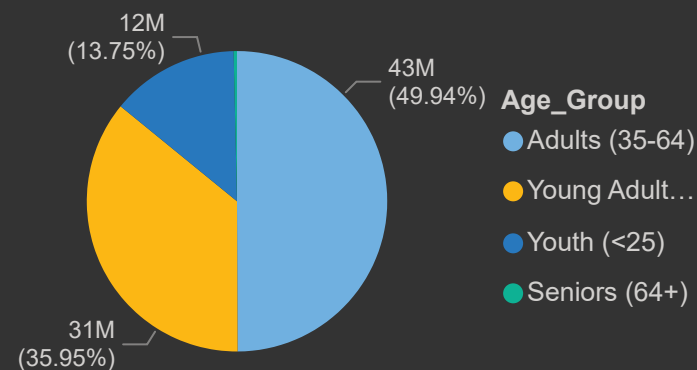
85M

Sum of Revenue

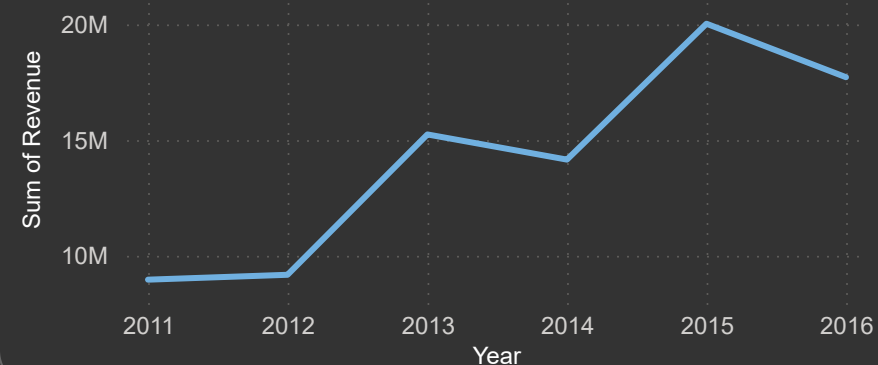
Sum of Profit by Product_Category



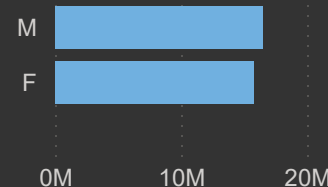
Sum of Revenue by Age_Group



Sum of Revenue by Year



Sum of Profit by Customer_Gender



Year	Month	Day	Product	Sum of Order_Quantity	Sum of Unit_Price	Sum of Revenue
2013	July	1	All-Purpose Bike Stand	8	159	1107
2013	July	20	All-Purpose Bike Stand	4	159	623
2013	July	24	All-Purpose Bike Stand	3	159	401
Total				1345316	51198348	8527100

8

Sum of Revenue by Year, Month and Day

