

SALES DATA ANALYSIS

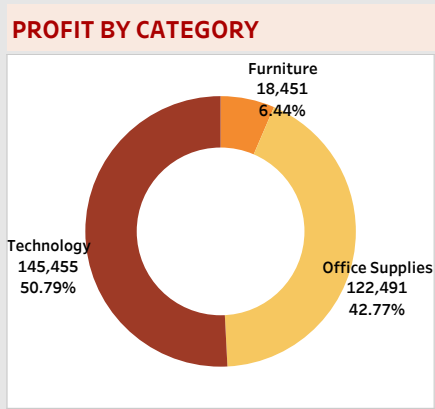
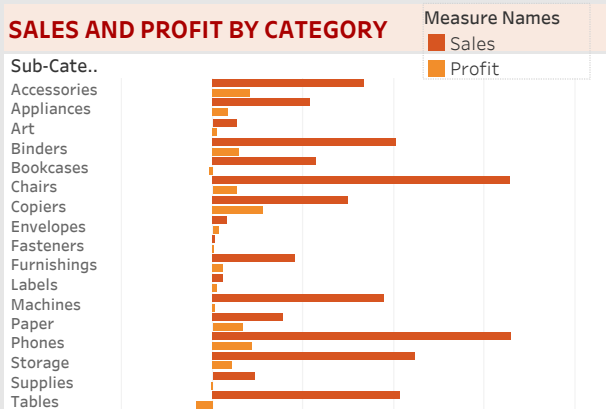
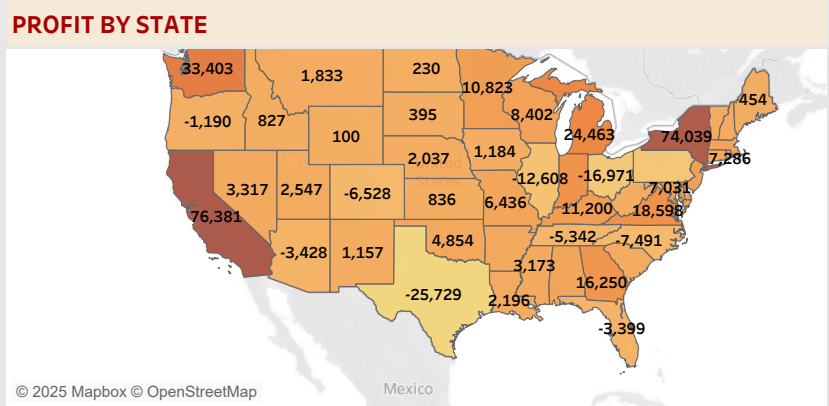
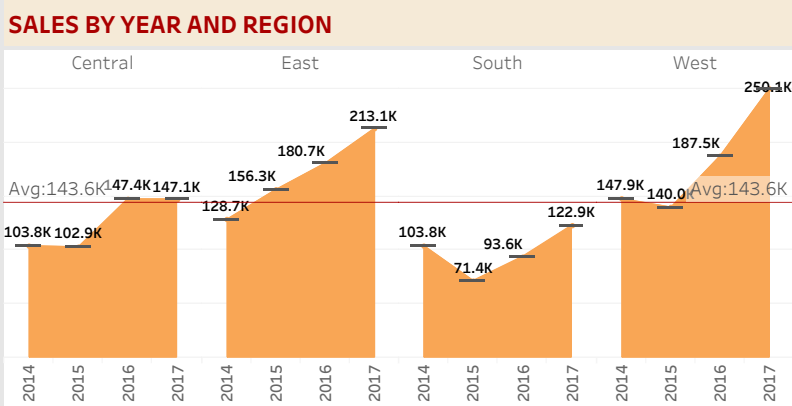
Category
All

Region
All

Segment
All

Product Name
All

TOTAL PROFIT	TOTAL ORDER	TOTAL SALES	TOTAL QUANTITY	TOTAL DISCOUNT
286,397	5,009	2,297,201	37,873	1,561



PRODUCT NAME WISE QUANTITY

Product Name	Sub-Cate..	Category	Quanti..	% of T..
Staples	Fasteners	Office Su..	215.0	0.57%
Staple envelope	Envelopes	Office Su..	170.0	0.45%
Easy-staple paper	Paper	Office Su..	150.0	0.40%
Staples in misc. colo..	Art	Office Su..	86.0	0.23%
KI Adjustable-Heigh..	Tables	Furniture	74.0	0.20%
Storex Dura Pro Bin..	Binders	Office Su..	71.0	0.19%
Avery Non-Stick Bin..	Binders	Office Su..	71.0	0.19%
GBC Premium Trans..	Binders	Office Su..	67.0	0.18%
Situations Contoure..	Chairs	Furniture	64.0	0.17%
Staple-based wall h..	Furnishin..	Furniture	62.0	0.16%
Staple remover	Supplies	Office Su..	61.0	0.16%
Eldon Wave Desk Ac..	Furnishin..	Furniture	61.0	0.16%