

DASHBOARD

Total_Sales

769M



Total_Quanti...

19K



Transactions

4K



Average_Price

40K



MTD Report

Same Period
Last Year

January

February

March

April

May

June

July

August

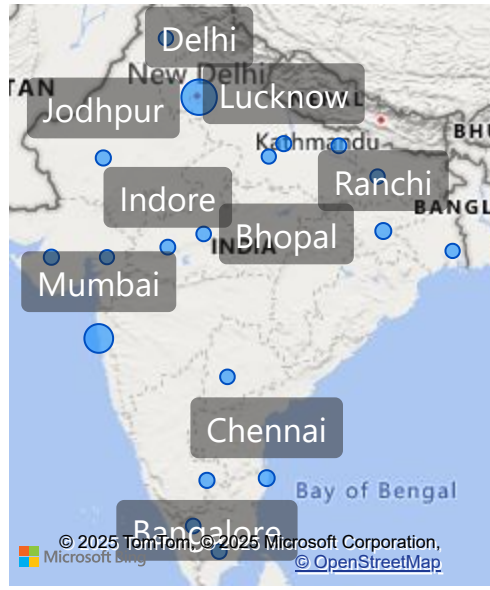
Septem...

October

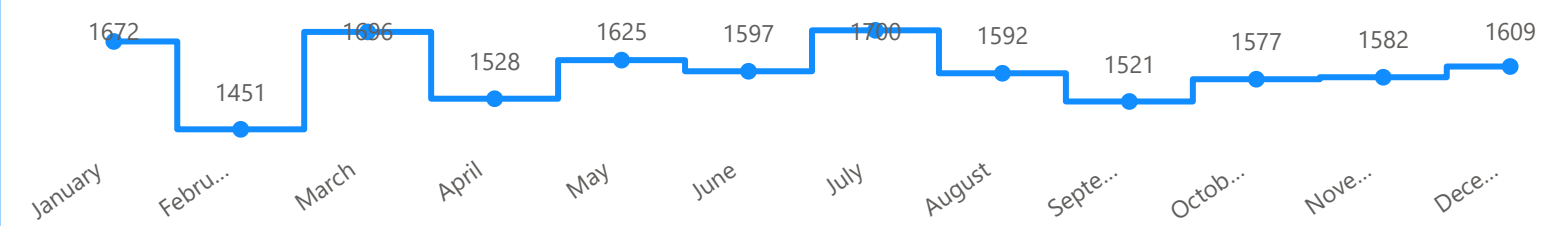
Novem...

Decemb...

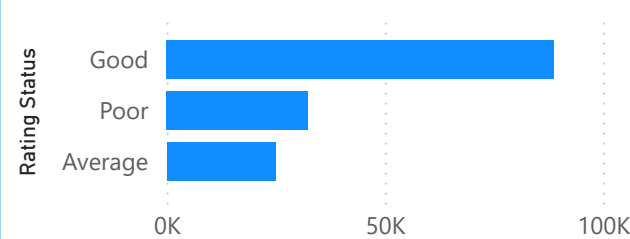
Total_Sales by City



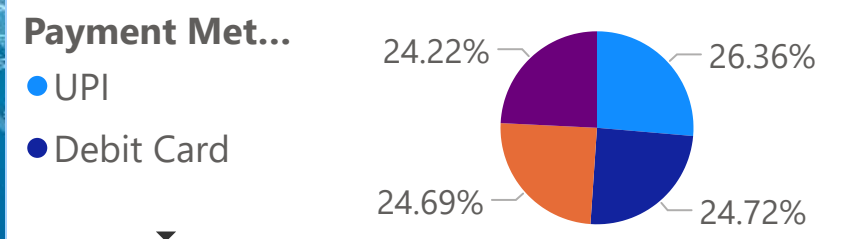
Total_Quantity by Month



Rating by Rating Status



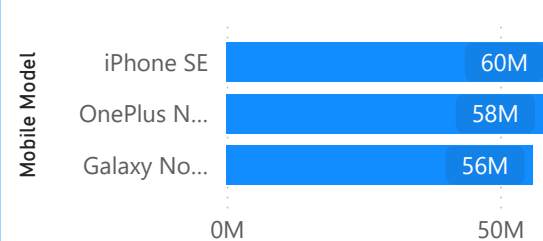
Transactions by Payment Method




Brand Total_Sales Transact

Brand	Total_Sales	Transact
Xiaomi	143753337	
Vivo	150078428	
OnePlus	153719439	
Samsung	160038055	
Total	769204988	

Total_Sales by Mobile Model



Total_Sales by Day Name



DASHBOARD

All

All

2022

Total_Sales

23M



Total_Quanti...

604



Transactions

116



Average_Price

38K



Dashboard

Same Period
Last Year

January

February

March

April

May

June

July

August

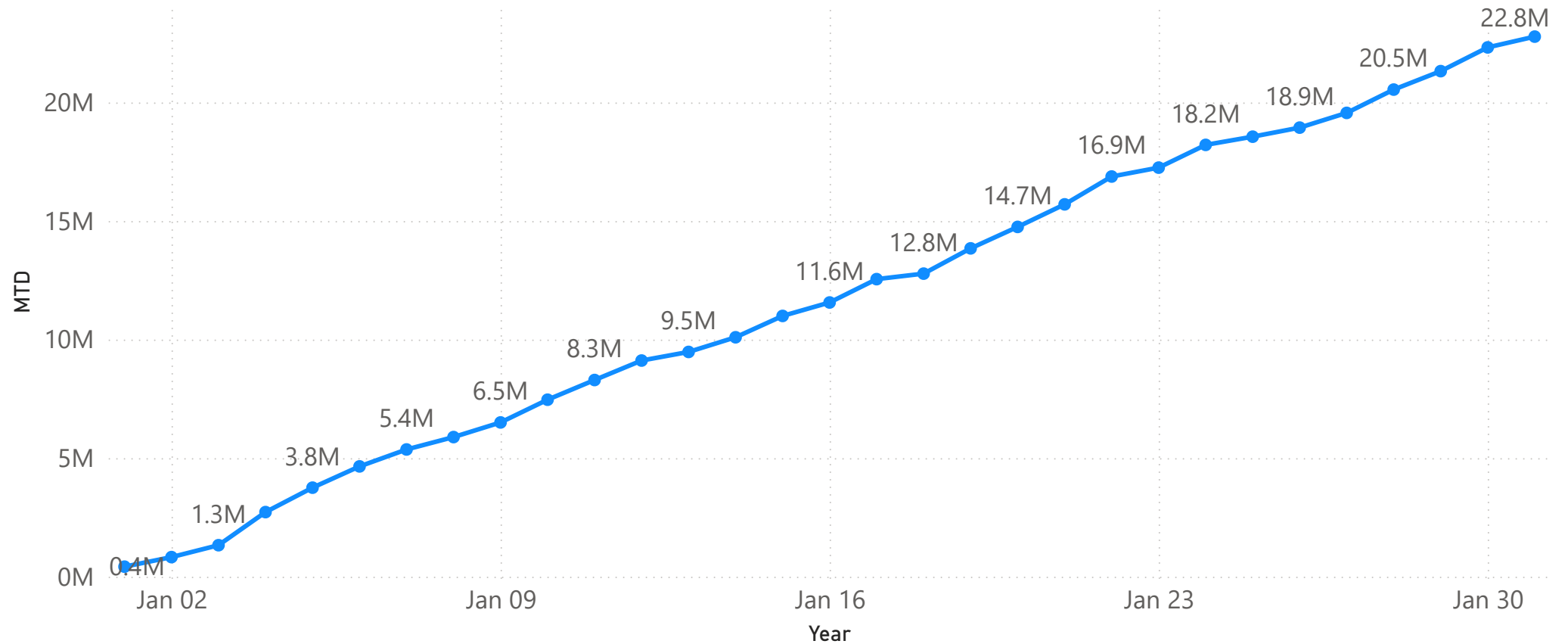
Septem...

October

Novem...

Decemb...

MTD by Year, Quarter, Month and Day



DASHBOARD

All

All

2023

Total_Sales

253M



Total_Quanti...

6K



Transactions

1K



Average_Price

40K



Dashboard

MTD Report

January

February

March

April

May

June

July

August

Septem...

October

Novem...

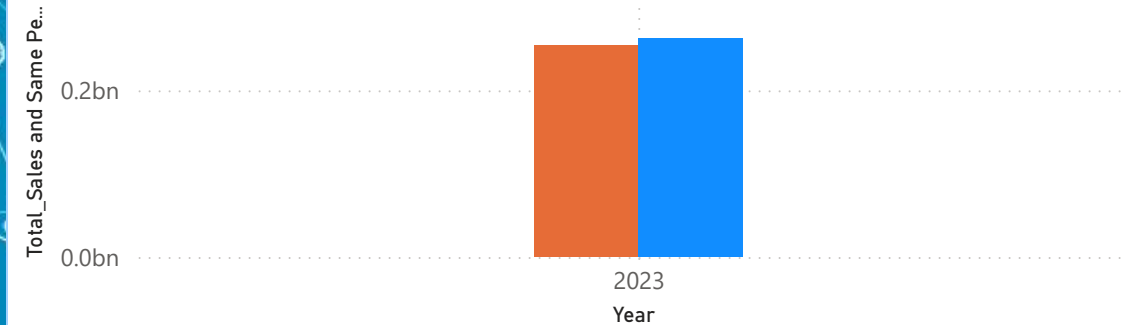
Decemb...

Year Quarter Total_Sales Same Period Last Year

2023	Qtr 2	64392563	63949060
2023	Qtr 4	63075154	64500226
2023	Qtr 3	62957202	66594369
2023	Qtr 1	62889301	66946186
Total		253314219	261989840

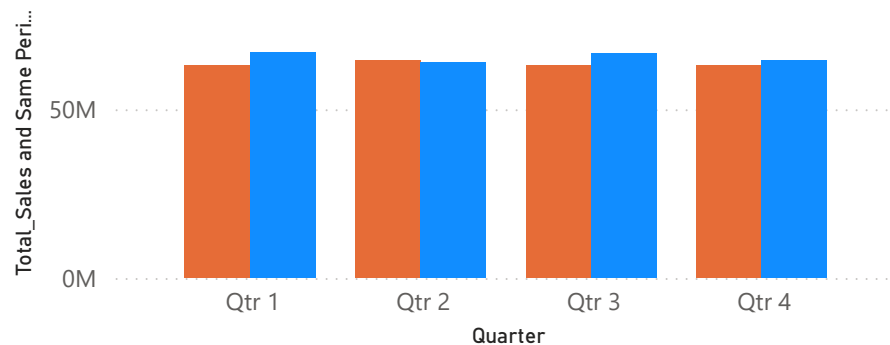
Total_Sales and Same Period Last Year by Year

Total_Sales Same Period Last Year



Total_Sales and Same Period Last Year by Quarter

Total_Sales Same Period Last Year



Total_Sales and Same Period Last Year by Month

Total_Sales Same Period Last Year

