


NM ID{TEAM ID}:NM2023TMID33462

TEAM LEADER ID:

TEAM LEADER NAME:AMUTHA





JOB APPLICATION TRACKING SYSTEM

Project Based on Experiential Program





Build enterprise-quality apps fast to bring your ideas to life

- Build apps fast with drag and drop tools
- Customize your data model with clicks
- Go further with Apex code
- Integrate with anything using powerful APIs
- Stay protected with enterprise-grade security
- Customize UI with clicks or any leading-edge web framework

Sign up for your Salesforce Developer Edition

A full-featured copy of the Platform, for free

Complete the form to start your free trial. Our team will be in touch to help you make the most of your trial.

First Name*

Last Name*

Email*



Role*

Company*

Country/Region*



Username 1 Saved Username

 shalini@aagac.com 

Password

.....

Log In

☒ Remember me

[Forgot Your Password?](#) [Use Custom Domain](#)

Not a customer?

[Try for Free](#)

© 2023 Salesforce, Inc. All rights reserved. | [Privacy](#)

Discover new tactics driving growth and efficiency

Insights from 300 sales leaders in India on what drives business resilience and growth

SUCCEED NOW



Details

Fields & Relationships

Page Layouts

Lightning Record Pages

Buttons, Links, and Actions

Compact Layouts

Field Sets

Object Limits

Record Types

Related Lookup Filters

Search Layouts

List View Button Layout

Restriction Rules

Scoping Rules

Triggers

Flow Triggers

Validation Rules

customer1

Custom Object Definition Edit

Save Save & New Cancel

Custom Object Information

The singular and plural labels are used in tabs, page layouts, and reports. Be careful when changing the name or label as it may affect existing integrations and merge templates.

Label

customer1

example: Account

Plural Label

customers

example: Accounts

Same with visual brand

☐

The Object Name is used when referencing the object via the API.

Object Name

customer1

example: Account

Description

Custom Generate Help Setting

☒ Open the standard Salesforce.com Help & Training window

☐ Open a window using a Visualforce page

Custom Name

Enter Record Name Label and Format

The Record Name appears in page layouts, key tabs, related lists, lookups, and search results. For example, the Record Name for Account is "Account Name" and for Case it is "Case Number". Note that the Record Name field is always called "Name" when referenced via the API.

Record Name

customer1 Name

example: Account Name

Data Type

Auto Number

Display Format

REC-00000

example: A-00000 What is this?

Sequencing Number

1

Optional Features

☒ Allow Reports

☐ Allow Activities

☒ Track Field History

☐ Allow in Chatter Groups

☐ Enable Licensing

Object Classification

When these settings are enabled, this object is classified as an Enterprise Application object. When these settings are disabled, this object is classified as a Light Application object. [Learn more.](#)

☒ Allow Sharing

☒ Allow Bulk API Access

☒ Allow Streaming API Access

Deployment Status

☐ In Development

☒ Deployed

Search Status

When this setting is enabled, your users can find records of this object type when they search. [Learn more.](#)

☒ Allow Search

Save Save & New Cancel

🏠 🔍 Type here to search 🗨 36°C Sunny 3:18 AM 4/13/2023

SETUP > OBJECT MANAGER

Appointment Invitation

- Details
- Fields & Relationships**
- Page Layouts
- Lightning Record Pages
- Buttons, Links, and Actions
- Compact Layouts
- Field Sets
- Object Limits
- Record Types
- Related Lookup Filters
- Search Layouts
- List View Button Layout
- Triggers

Field Label ⓘ

Please enter the maximum length for a text field below.

Length

Field Name ⓘ

Description

Help Text ⓘ

Required ☒ Always require a value in this field in order to save a record

Unique ☐ Do not allow duplicate values

☐ Treat "ABC" and "abc" as duplicate values (case insensitive)

☐ Treat "ABC" and "abc" as different values (case sensitive)

External ID ☐ Set this field as the unique record identifier from an external system

Auto add to custom report type ☒ Add this field to existing custom report types that contain this entity ⓘ

Default Value [Show Formula Editor](#)

Use formula syntax: Enclose text and picklist value API names in double quotes : ("the_text"), include numbers without quotes : (25), show percentages as decimals: (0.10), and express date calculations in the standard format: (Today() + 7). To reference a field from a Custom Metadata type record use: \$CustomMetadata.Type__mdt.RecordAPIName.Field__c

SETUP > OBJECT MANAGER

Appointment Invitation

Details

Fields & Relationships

Page Layouts

Lightning Record Pages

Buttons, Links, and Actions

Compact Layouts

Field Sets

Object Limits

Record Types

Related Lookup Filters

Search Layouts

List View Button Layout

Triggers

Field Label Recruiter ⓘ

Field Name Recruiter ⓘ

Description

Help Text ⓘ

Child Relationship Name obs ⓘ

Required ☐ Always require a value in this field in order to save a record

What to do if the lookup record is deleted? ☒ Clear the value of this field. You can't choose this option if you make this field required.

☐ Don't allow deletion of the lookup record that's part of a lookup relationship.

Auto add to custom report type ☒ Add this field to existing custom report types that contain this entity ⓘ

Lookup Filter

Optionally, create a filter to limit the records available to users in the lookup field. [Tell me more!](#)

► [Show Filter Settings](#)

Previous Next Cancel

SETUP > OBJECT MANAGER

Appointment Invitation

Details

Fields & Relationships

Page Layouts

Lightning Record Pages

Buttons, Links, and Actions

Compact Layouts

Field Sets

Object Limits

Record Types

Related Lookup Filters

Search Layouts

List View Button Layout

Triggers

Field Label

Recruiter

Field Name

Recruiter

Description

Help Text

Child Relationship Name

jobs

Required

☐ Always require a value in this field in order to save a record

☒ Clear the value of this field. You can't choose this option if you make this field required.

☐ Don't allow deletion of the lookup record that's part of a lookup relationship.

What to do if the lookup record is deleted?

Auto add to custom report type

☒ Add this field to existing custom report types that contain this entity

Lookup Filter

Optionally, create a filter to limit the records available to users in the lookup field. [Tell me more!](#)

[Show Filter Settings](#)

Previous

Next

Cancel

developer.salesforce.com login - xAppointment Invitation | Salesfor x

https://arignarannagovtartcollege6-dev-ed.develop.lightning.force.com/lightning/setup/ObjectManager/AppointmentInvitation/Fi...

Search Setup

★

+

🔒

?

⚙️

🔔

👤

SetupHomeObject Manager

SETUP > OBJECT MANAGER

Appointment Invitation

Details

Fields & Relationships

Page Layouts

Lightning Record Pages

Buttons, Links, and Actions

Compact Layouts

Field Sets

Object Limits

Record Types

Related Lookup Filters

Search Layouts

List View Button Layout

Triggers

New Custom Field

Step 2. Enter the details

Step 2 of 4

PreviousNextCancel

Field Label

Description

Field Name

Description

Description

Help Text

Required

☐ Always require a value in this field in order to save a record

Auto add to custom report type

☒ Add this field to existing custom report types that contain this entity

Default Value

Show Formula Editor

Use [formula syntax](#): Enclose text and picklist value API names in double quotes : ("the_text"), include numbers without quotes : (25), show percentages as decimals: (0.10), and express date calculations in the standard format: (Today() + 7). To reference a field from a Custom Metadata type record use: \$CustomMetadata.Type__mdtRecordAPIName.Field__c

PreviousNextCancel

Type here to search

🔍

📅

🌐

📁

🛒

📧

37°C Sunny

ENG IN

3:33 AM

4/13/2023

Search Setup



Object Manager

Appointment Invitation

Field Label Location



Please enter the maximum length for a text field below.

Length 30

Field Name Location



Description

Help Text



Required

☐ Always require a value in this field in order to save a record

Unique

☐ Do not allow duplicate values☒ Treat "ABC" and "abc" as duplicate values (case insensitive)☐ Treat "ABC" and "abc" as different values (case sensitive)

External ID

☐ Set this field as the unique record identifier from an external system

Auto add to custom report type

☒ Add this field to existing custom report types that contain this entity

Default Value

Show Formula Editor

Use formula syntax: Enclose text and picklist value API names in double quotes : ("the_text"), include numbers without quotes : (25), show percentages as decimals: (0.10), and express date calculations in the standard format: (Today() + 7). To reference a field from a Custom Metadata type record use: \$CustomMetadata.Type__mdt.RecordAPIName.Field__c



Game



Edit Custom Object Tab Recruiters

Fill in the fields below to define the custom tab.

Custom Tab Definition Edit

Custom Object Tab Information

Tab Label	Recruiters
Object	<u>Recruiter</u>
Tab Style	 Globe 

(Optional) Choose a Home Page Custom Link to show as a splash page the first time your users click on this tab.

Splash Page Custom Link --None-- ▾

Enter a short description.

Description

Save Cancel

developer.salesforce.com login - x

Users | Salesforce

←

↺

https://arignarannagovtartcollege6-dev-ed.develop.lightning.force.com/lightning/setup/ManageUsers/page?address=%2F005%2F...

🔍

☆

⌵

👤

⋮

💬

🔍 Search Setup

☆

+

🔒

?

⚙️

🔔

🤖

⌵ Setup

Home

Object Manager ▾

🔍 user

Users

Permission Set Groups

Permission Sets

Profiles

Public Groups

Queues

Roles

User Management Settings

Users

Feature Settings

Data.com

Prospector Users

User Interface

Action Link Templates

Actions & Recommendations

App Menu

Custom Labels

Density Settings

SETUP

Users

New User

Help for this Page ?

User Edit

Save Save & New Cancel

General Information

= Required Information

First Name

Hr

Last Name

manager

Alias

humana

Email

shalini4069@gmail.com

Username

shalini4069@gmail.com

Nickname

User168138294796027640 ⓘ

Title

Company

Department

Division

Role

<None Specified> ⓘ

User License

Salesforce Platform

Profile

Standard Platform User ⓘ

Active

☒

Marketing User

☐

Offline User

☐

Knowledge User

☐

Flow User

☐

Service Cloud User

☐

Site.com Contributor User

☐

Site.com Publisher User

☐

WDC User

☐

Data.com User Type

--None-- ⓘ

Data.com Monthly Addition Limit

Default Limit (300) ⓘ

Accessibility Mode (Classic Only)

☐ ⓘ

High-Contrast Palette on Charts

☐ ⓘ

🏠

🔍 Type here to search

💬

📺

🌐

📁

🛒

✉️

🔴 36°C Sunny

⬆️ 📶 🔊

ENG IN

3:51 AM

4/13/2023

1

developer.salesforce.com login - x

Users | Salesforce

x

+

←

↺

https://arignarannagovtartscollege6-dev-ed.develop.lightning.force.com/lightning/setup/ManageUsers/page?address=%2F0052w0...

A

🔍

☆

☆

🔗

👤

⋮

🔗

🔍 Search Setup

★

+

🔒

?

⚙️

🔔

🤖

⋮

Setup

Home

Object Manager ▾

🔍 user

Users

Permission Set Groups

Permission Sets

Profiles

Public Groups

Queues

Roles

User Management Settings

Users

Feature Settings

Data.com

Prospector Users

User Interface

Action Link Templates

Actions & Recommendations

App Menu

Custom Labels

Density Settings

SETUP

Users

User

Hr manager

Permission Set Assignments (0)

Permission Set Assignments: Activation Required (0)

Permission Set Group Assignments (0)

Permission Set License Assignments (0)

Personal Groups (0)

Public Group Membership (0)

Queue Membership (0)

Team (0)

Managers in the Role Hierarchy (0)

OAuth Connected Apps (0)

Third-Party Account Links (0)

Installed Mobile Apps (0)

Authentication Settings for External Systems (0)

Login History (0+)

User Provisioning Accounts (0)

User Detail

Edit

Sharing

Reset Password

Freeze

Name	Hr manager	Role	
Alias	humana	User License	Salesforce Platform
Email	shalini4069@gmail.com	Profile	Standard Platform User
Username	shalini4069@gmail.com	Active	<input checked="" type="checkbox"/>
Nickname	User16813829479602764068 ⓘ	Marketing User	<input type="checkbox"/>
Title		Offline User	<input type="checkbox"/>
Company		Knowledge User	<input type="checkbox"/>
Department		Flow User	<input type="checkbox"/>
Division		Service Cloud User	<input type="checkbox"/>
Address	India	Site.com Contributor User	<input type="checkbox"/>
Time Zone	(GMT+05:30) India Standard Time (Asia/Kolkata)	Site.com Publisher User	<input type="checkbox"/>
Locale	English (India)	WDC User	<input type="checkbox"/>
Language	English	Mobile Push Registrations	View
Delegated Approver		Data.com User Type	ⓘ
Manager		Accessibility Mode (Classic Only)	<input type="checkbox"/> ⓘ
Receive Approval Request Emails	Only if I am an approver	Debug Mode	<input type="checkbox"/> ⓘ
Federation ID		High-Contrast Palette on Charts	<input type="checkbox"/> ⓘ

🏠

🔍 Type here to search

🔗

🌀

📁

🛒

📧

🌤️ 36°C Sunny

⬆️

📶

🔊

ENG IN

3:54 AM

4/13/2023

1

developer.salesforce.com login - x

Sharing Settings | Salesforce x

+

←

↺

🔒

https://arignarannagovtartscollege6-dev-ed.develop.lightning.force.com/lightning/setup/SecuritySharing/page?address=%2Fsetup...

🔍

🌟

🔖

👤

⋮

💬

☁️

🔍 Search Setup

★

+

🏠

?

⚙️

🔔

🤖

⋮

Setup

Home

Object Manager ▾

🔍 sharing

▼ Security

Sharing Settings

Didn't find what you're looking for?
Try using Global Search.

SETUP

Sharing Settings

Step 1: Rule Name

Label

candidate

Rule Name

candidate

📘

Description

Step 2: Select your rule type

Rule Type

☐ Based on record owner

☒ Based on criteria

Step 3: Select which records to be shared

Criteria

Field	Operator	Value	
customer1 Name	equals	true	AND
--None--	--None--		AND
--None--	--None--		AND
--None--	--None--		AND
--None--	--None--		

Add Filter Logic...

Additional Options

☒ Include records owned by users who can't have an assigned role

📘

Step 4: Select the users to share with

Share with

Roles

CEO

Step 5: Select the level of access for the users

Access Level

Read/Write

Save

Cancel

🪟

🔍 Type here to search

💬

📺

🌀

📁

🛒

✉️

🌡️ 36°C Sunny

⬆️ 📶 🔊

ENG IN

3:57 AM

4/13/2023

🗨️ 1

developer.salesforce.com login - xReport Builder | Salesforcex+

←↻🔒https://arignarannagovtartscollege6-dev-ed.develop.lightning.force.com/one/one.app#eyJjb21wb25lbnREZWYiOiJyZXBvcnRzOnJlc...

🔍 Search...

★🏠?⚙️🔔🤖

SalesHomeOpportunities ▾Leads ▾Tasks ▾Files ▾Accounts ▾Contacts ▾Campaigns ▾Dashboards ▾Reports ▾ChatterGroups ▾Calendar ▾People ▾Cases ▾ForecastsMore ▾✎

REPORT ▾New Accounts Report ✎Accounts

↶↷Add ChartSave & RunSave ▾CloseRun

>OutlineFilters

Groups

GROUP ROWS

Add group...🔍

Rating

GROUP COLUMNS

Type x

Billing City x

Columns ▾

Add column...🔍

Last Activity x

Account Owner x

Billing State/Province x

Last Modified Date x

🟢 Previewing a limited number of records. Run the report to see everything.

Update Preview Automatically ☐

	Type → ▾	-	Customer - Direct										Customer - Channel				Total	
Rating ▾	Billing City → ▾	-	San Francisco	Subtotal	-	Austin	Burlington	Chicago	New York	Singapore	Tucson	Subtotal	Lawrence	Mountain View	Paris	Portland	Subtotal	
-	Record Count	1	1	2	1	0	0	0	0	1	0	2	1	0	1	0	2	6
Hot	Record Count	0	0	0	0	1	0	0	1	0	0	2	0	0	0	0	0	2
Warm	Record Count	0	0	0	0	0	1	1	0	0	1	3	0	0	0	0	0	3
Cold	Record Count	0	0	0	0	0	0	0	0	0	0	0	0	1	0	1	2	2
Total	Record Count	1	1	2	1	1	1	1	1	1	1	7	1	1	1	1	4	13

Details (13 Rows) ⓘ Click an intersection in the table above to filter details.

	Last Activity ▾	Account Owner ▾	Billing State/Province ▾	Last Modified Date ▾
1	-	Automated Process	-	10/03/2023
2	-	Shalini A	CA	10/03/2023
3	-	Shalini A	UK	10/03/2023
4	-	Shalini A	Singapore	10/03/2023
5	-	Shalini A	KS	10/03/2023
6	-	Shalini A	-	10/03/2023
7	-	Shalini A	TX	10/03/2023 ▾

Row Counts ☐Detail Rows ☒Subtotals ☒Grand Total ☒Stacked Summaries ☒

Conditional Formatting

To Do List

🏠Type here to search

🔍

📅🌐📁🛒📧

37°C Sunny⬆️📶🔊ENG IN4:06 AM4/13/2023📧1



Conclusion:



THANK YOU

