

# Case Analysis: Bike Sharing Company in Chicago

(April 2022 - March 2023)

## Month

January

February

March

April

May

June

July

August

September

October

November

December

## Total Rides

4.084.247

## Rides Average time

00:16:08

## Busiest Month

July

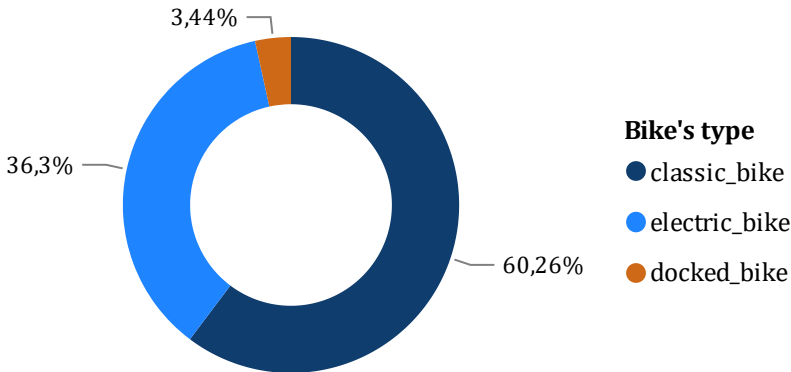
## Busiest Day

Saturday

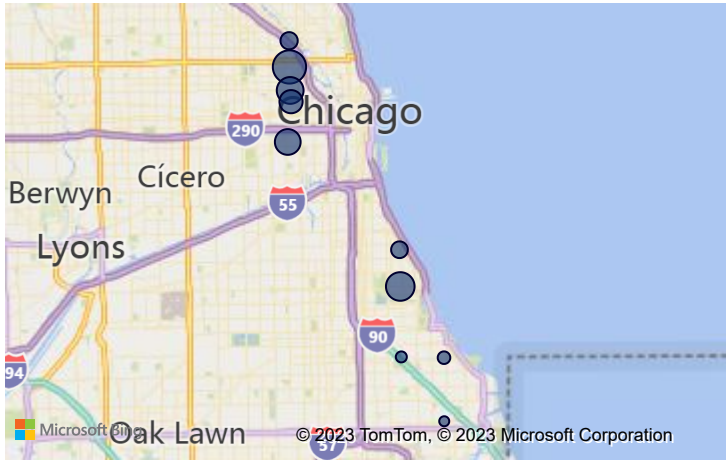
## Busiest Hour

17

## Rides per type of bike



## Top 10 busiest stations



## Day

Sunday

Monday

Tuesday

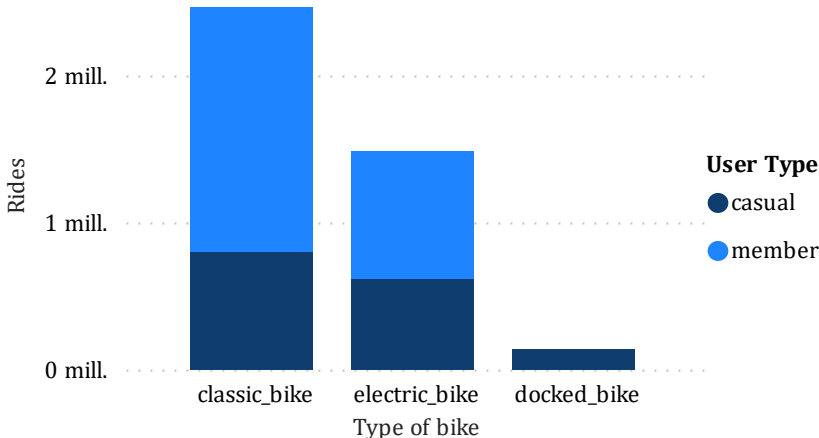
Wednesday

Thursday

Friday

Saturday

## Bike type based on user type



## Rides per hour and user type

