



+ Añadir filtro rápido

Gender Man, Woman (2) X

Restablecer



Empecemos

Arrastra un campo del panel de datos al lienzo para añadir un gráfico o selecciona un componente del lienzo del informe para editarlo.

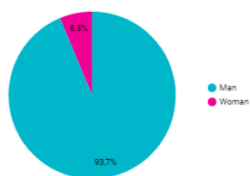
1

2

3

Gender: Man, Woman (2)

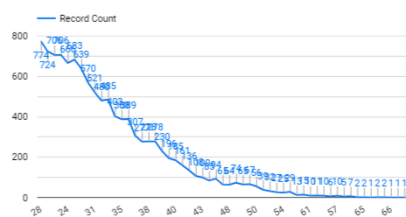
Respondent classified by Gender



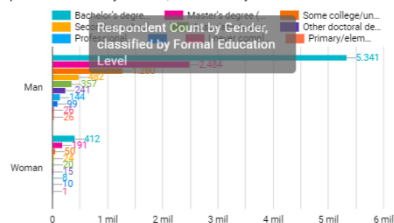
Respondent Count for Countries



Respondent Count by Age



Respondent Count by Gender, classified by Formal Education Level



>