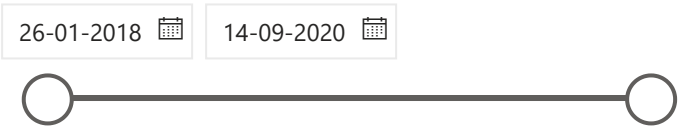




\$14.79M

revenue



hotel  
All

country  
All

\$104.49

Average of adr

367.62K

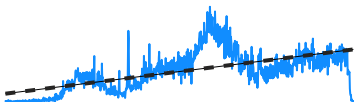
Total Night

25.81%

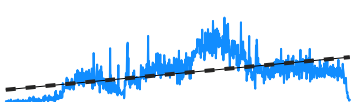
Average of Disco...

8.69K

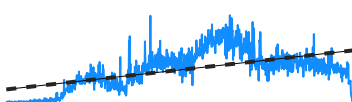
adr by reservation\_status\_date



Total Night by reservation\_status\_date



Discount by reservation\_status\_date

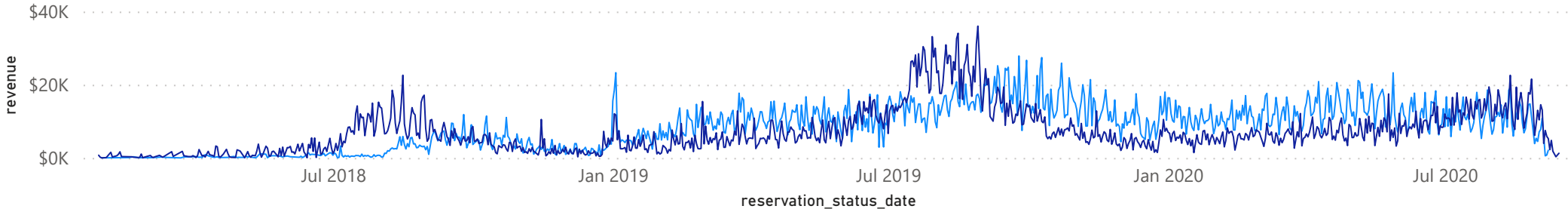


required\_car\_parking\_spaces by reservation\_status\_date



revenue by reservation\_status\_date and hotel

hotel City Hotel Resort Hotel



Year	revenue	required_car_parking_spaces	Parking Percentage
2018	\$17,76,261.858000013	1,283.00	2.50%
City Hotel	\$6,16,771.5109999994	185.00	0.95%
Resort Hotel	\$11,59,490.3469999997	1,098.00	3.45%
2019	\$79,31,346.6149999856	5,161.00	2.50%
City Hotel	\$43,88,221.474999956	1,384.00	1.29%
Resort Hotel	\$35,43,125.140000005	3,777.00	3.80%
2020	\$50,81,802.978999957	2,248.00	2.05%
City Hotel	\$29,36,694.933999985	532.00	0.88%
Resort Hotel	\$21,45,108.045000024	1,716.00	3.51%
Total	\$1,47,89,411.45199983	8,692.00	2.36%

revenue by hotel

