

FILTER PANEL

Outlet Location Type

All

Outlet Size

All

Item Type

All

\$1.20M

TOTAL SALES



\$141

AVG SALES



8523

NO OF ITEMS

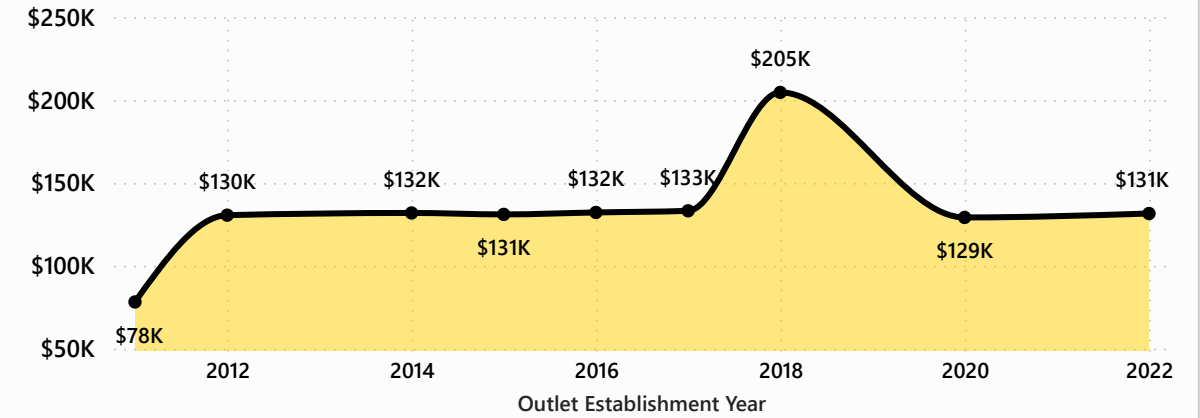


3.9

AVG RATING

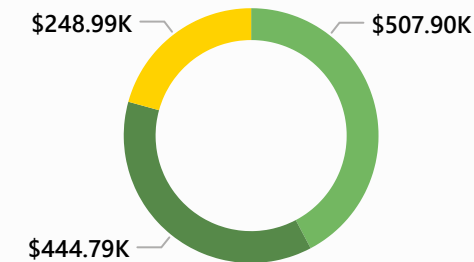


OUTLET ESTABLISHMENT

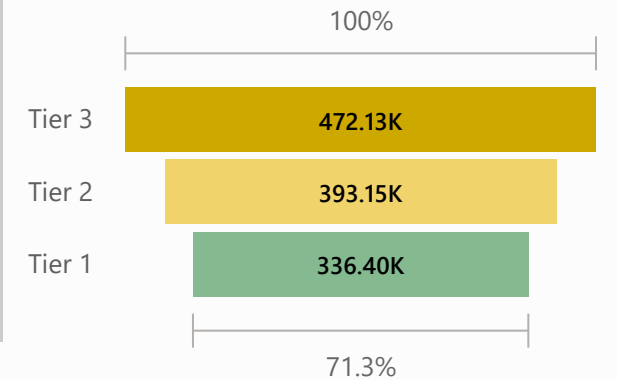


OUTLET SIZE

Medium Small High



OUTLET LOCATION

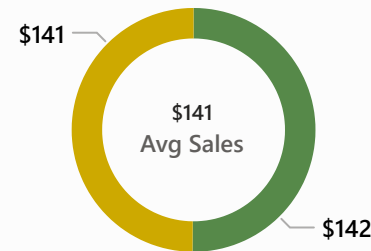


OUTLET TYPE

Outlet Type	Total Sales	No of Items	Avg Sales	Avg Rating	Item Visibility
Grocery Store	\$151.94K	1083	\$140	4	0.10
Supermarket Type1	\$787.55K	5577	\$141	4	0.06
Supermarket Type2	\$131.48K	928	\$142	4	0.06
Supermarket Type3	\$130.71K	935	\$140	4	0.06

FAT CONTENT

Regular Low Fat



FAT BY OUTLET

Low Fat Regular



ITEM TYPE

Househ...	\$149
Dairy	\$148
Starchy...	\$148
Snack F...	\$146
Fruits a...	\$145
Seafood	\$142
Breakfast	\$142
Breads	\$141
Meat	\$140
Canned	\$140
Frozen ...	\$139
Hard D...	\$137
Others	\$133
Soft Dri...	\$131
Health ...	\$131
Baking ...	\$126