

KPIs

** Report is in INR

AtliQ Technologies Sales Performance Dashboard (2017-2020)

₹ 984.9M

Revenue

₹ 2.4M

Sales Quantity

Select the month

- April
- August
- December
- February
- January
- July
- June
- March
- May
- November
- October
- September

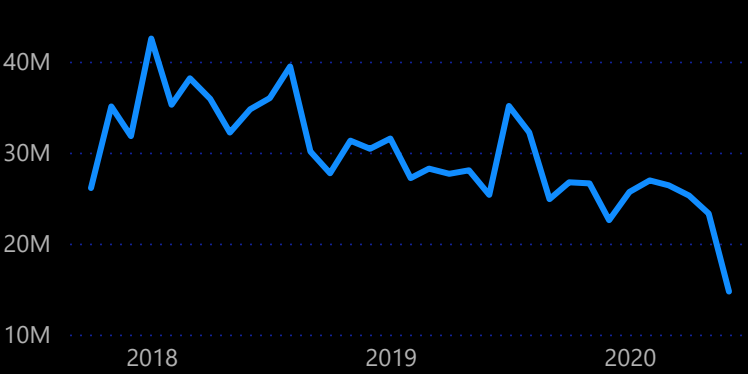
Select the year

- 20172019
- 20182020

Select the Market

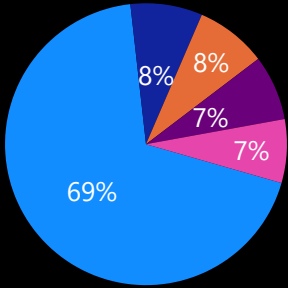
- Ahmedabad
- Bengaluru
- Bhopal
- Bhubaneshwar
- Chennai
- Delhi NCR
- Hyderabad

Revenue Trend



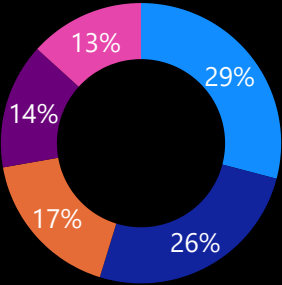
Top 5 Customers

- Electricalsara ...
- Electricalslytic...
- Excel Stores
- Premium Stor...
- Nixon

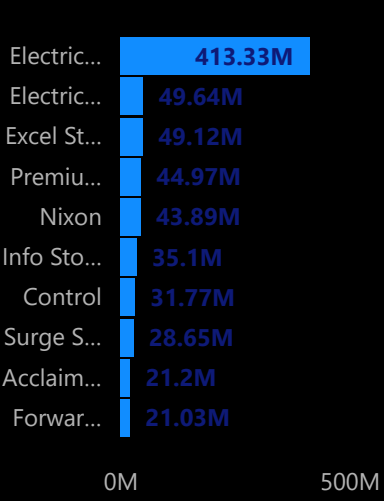


Top 5 Products

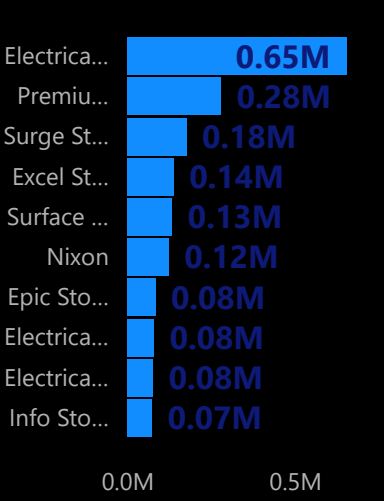
- product_code
- Prod318
 - Prod316
 - Prod324
 - Prod329
 - Prod334




Revenue by custmer



Sum of sales_qty by custmer



Sum of sales_qty by Markets



Revenue by Markets

