



Pizza Sales Report

Pizza Category

All

01-01-2015

31-12-2015



Home



Best/Worst Seller

BUSIES DAY AND TIME

DAYS

Order are **HIGHEST** in weekend particularly **FRIDAY/SATURDAYS** in evening.

MONTHS

There are **MAXIMUM ORDERS** from the month of **JULY AND MAY**

SALES PERFORMANCE

CATEGORY

CLASSIC CATEGORY Contribute to **MAXIMUM** Sales and total order

SIZE

LARGE SIZE pizza contributes to **MAXIMUM** sales



Total Revenue

\$8,17,860



Average Pitza Per Orders

2.32



Average Order Value

\$38



Total Order

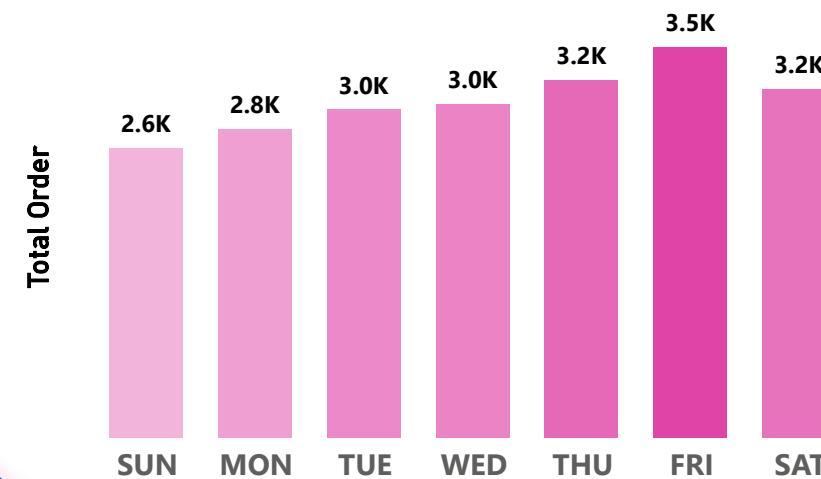
21K



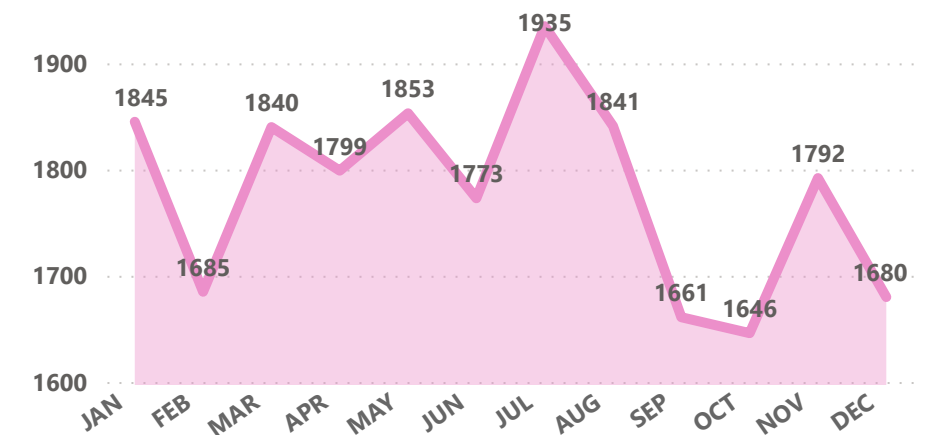
Total Pizza Sold

50K

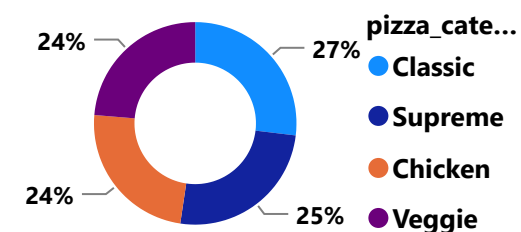
Daily Trend For Total Order



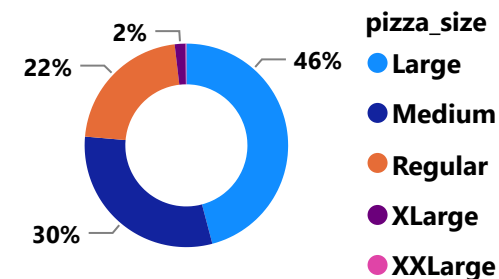
Monthly Trend For Total Order



% of sales by pizza_category



% of sales by pizza_size



Total Pizza Sold by pizza_category

Classic	14888
Supreme	11987
Veggie	11649
Chicken	11050



Pizza Sales Report

Pizza Category

All

01-01-2015

31-12-2015



Home



Best/Worst Seller



BEST SELLER

REVENUE

THE THAI CHICKEN Pizza Contributes to the maximum **REVENUE**

QUANTITY

THE CLASSIC Pizza contributes to the maximum **QUANTITY**

TOTAL ORDERS

THE CLASSIC Pizza contributes to the maximum **TOTAL ORDERS**

WORST SELLER

REVENUE

THE THAI CHICKEN Pizza Contributes to the minimum **REVENUE**

QUANTITY

THE SOPPRESSATA Pizza contributes to the minimum **QUANTITY**

TOTAL ORDERS

THE SOPPRESSATA Pizza contributes to the minimum **TOTAL ORDERS**



Total Revenue

\$8,17,860



Average Pitza Per Orders

2.32



Average Order Value

\$38



Total Order

21350



Total Pizza Sold

49574

Top 5 pizza by Revenue

The Thai Chicken Pizza	\$43K
The Barbecue Chicken ...	\$43K
The California Chicken ...	\$41K
The Classic Deluxe Pizza	\$38K
The Spicy Italian Pizza	\$35K

Top 5 pizza by Quantity

The Classic Deluxe Pizza	2.5K
The Barbecue Chicken Pizza	2.4K
The Hawaiian Pizza	2.4K
The Pepperoni Pizza	2.4K
The Thai Chicken Pizza	2.4K

Top 5 pizza by Total Orders

The Classic Deluxe Pizza	2.3K
The Hawaiian Pizza	2.3K
The Pepperoni Pizza	2.3K
The Barbecue Chicken Pizza	2.3K
The Thai Chicken Pizza	2.2K

Bottom 5 pizza by Revenue

The Spinach Pesto Pizza	\$16K
The Mediterranean Pizza	\$15K
The Spinach Supreme Pizza	\$15K
The Green Garden Pizza	\$14K
The Brie Carre Pizza	\$12K

Bottom 5 pizza by Quantity

The Soppressata Pizza	961
The Spinach Supreme Pizza	950
The Calabrese Pizza	937
The Mediterranean Pizza	934
The Brie Carre Pizza	490

Bottom 5 pizza by Total orders

The Soppressata Pizza	941
The Calabrese Pizza	918
The Spinach Supreme ...	918
The Mediterranean Pi...	912
The Brie Carre Pizza	480