



Sales Data Analysis

Total Product

19

Total Sales

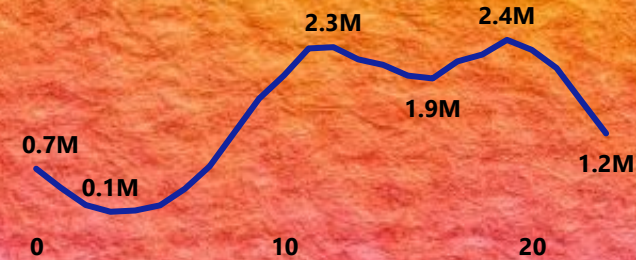
34.49M

Total Order

186K

Total
Quantity Sold
209K

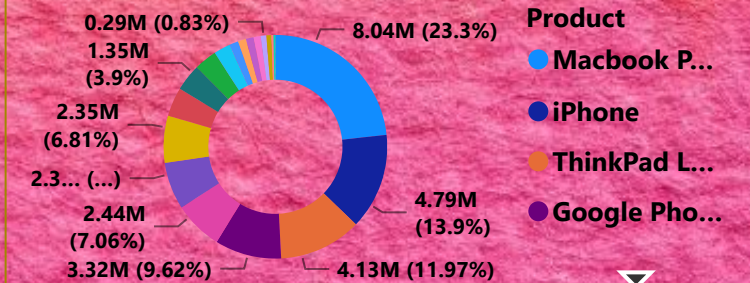
Sales by time



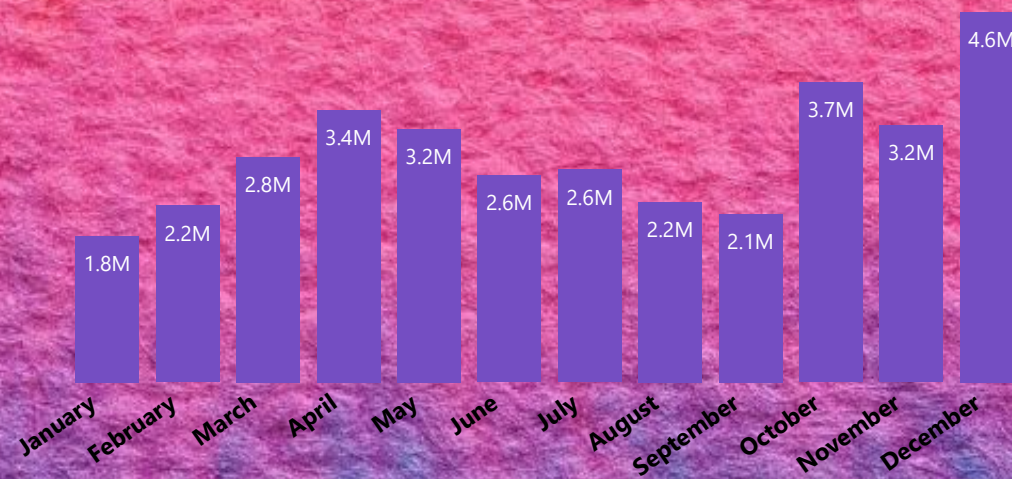
Sales by city



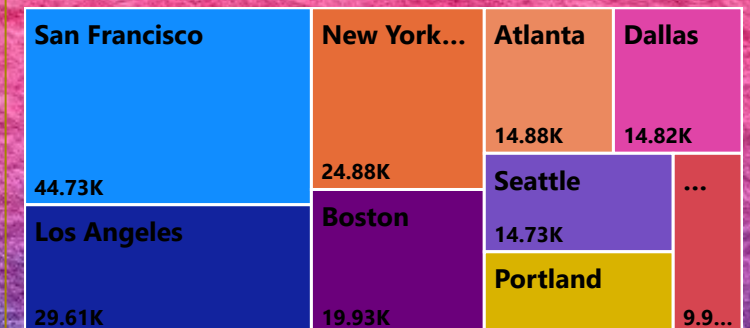
Sales by Product



Sales by Month



Quantity ordered by Each city



- ☐ January
- ☐ February
- ☐ March
- ☐ April
- ☐ May
- ☐ June
- ☐ July
- ☐ August
- ☐ September
- ☐ October
- ☐ November
- ☐ December




Sales Data Analysis

Heatmap for Sales by Hour and month

Hour	January	February	March	April	May	June	July	August	September	October	November	December
0	42,715.96	45,566.20	53,906.49	70,778.67	69,871.85	61,485.69	46,896.27	38,595.04	49,301.00	78,292.00	62,516.89	93,795.21
1	24,645.65	30,138.83	34,434.47	48,935.82	43,225.95	32,551.67	34,920.15	24,761.34	28,011.95	52,617.99	43,311.50	63,311.56
2	17,600.97	11,383.17	19,394.86	20,467.21	18,893.15	19,433.71	11,265.73	14,570.42	22,499.27	28,449.98	18,642.53	32,250.44
3	6,798.74	9,047.13	8,495.61	19,406.06	10,944.09	13,262.83	10,610.08	16,285.92	4,844.38	17,025.16	12,470.15	16,567.74
4	6,418.30	8,649.89	9,303.14	17,928.47	18,342.07	15,946.32	13,424.88	10,393.97	10,324.61	21,341.22	10,962.00	19,626.14
5	7,650.69	15,777.91	18,616.02	20,514.55	22,473.60	17,584.76	21,036.75	15,244.92	12,833.87	23,437.41	21,780.68	33,728.66
6	20,288.85	30,017.92	37,108.31	41,566.93	28,535.52	28,201.48	28,807.29	37,868.63	27,508.03	58,828.38	54,691.17	54,690.49
7	35,097.87	34,049.77	55,060.57	69,842.11	75,547.60	58,626.08	69,525.54	53,330.83	33,127.70	77,411.12	63,016.01	1,20,218.92
8	68,255.81	75,929.28	96,658.34	1,14,757.55	1,14,390.28	84,460.11	94,849.63	85,089.33	67,333.32	1,21,675.67	99,996.13	1,68,953.52
9	98,550.65	1,12,050.28	1,24,048.99	1,83,024.64	1,54,312.22	1,23,875.29	1,26,789.85	86,207.26	1,07,400.38	1,65,875.93	1,39,401.71	2,17,493.38
10	1,12,381.94	1,17,871.28	1,58,454.94	2,04,095.32	1,75,328.37	1,43,587.42	1,41,070.36	1,22,854.14	1,16,824.83	2,07,029.20	1,73,619.62	2,71,169.35
11	1,25,933.89	1,29,860.84	2,02,886.61	2,22,818.47	2,04,058.11	1,80,081.21	1,84,871.73	1,46,023.21	1,37,296.31	2,58,289.79	2,08,120.34	3,00,369.73
12	1,34,524.88	1,36,770.94	1,96,082.39	2,37,861.09	2,37,904.94	1,65,230.69	1,62,656.89	1,57,187.36	1,19,633.52	2,74,524.28	2,06,168.67	2,88,275.69
13	99,178.64	1,46,702.55	1,98,312.98	1,99,236.62	1,81,747.96	1,74,671.74	1,51,122.25	1,37,880.43	1,21,994.00	2,32,100.06	2,17,621.06	2,94,821.51
14	1,01,084.65	1,19,935.29	1,64,508.99	2,09,612.78	1,91,185.18	1,40,891.70	1,55,035.97	1,45,579.56	1,44,476.79	2,26,805.73	1,95,933.20	2,88,622.89
15	1,01,614.39	1,26,279.57	1,57,478.44	1,86,359.97	1,54,369.51	1,42,942.68	1,47,725.94	1,35,314.57	1,09,329.26	2,07,470.21	2,02,783.05	2,69,882.01
16	1,06,537.02	1,27,334.12	1,51,245.74	1,89,961.34	1,85,328.36	1,26,309.19	1,36,734.84	1,28,075.70	1,22,815.16	2,36,258.56	1,60,672.53	2,33,328.75
17	87,801.42	1,48,934.94	1,70,407.93	1,88,467.56	1,96,895.68	1,66,660.82	1,80,173.12	1,33,875.94	1,47,636.12	2,11,914.15	2,06,187.80	2,90,406.13
18	1,22,437.82	1,51,569.22	1,88,339.29	2,22,620.31	2,08,662.31	1,75,490.34	1,51,228.59	1,32,574.44	1,31,113.61	2,28,208.67	2,21,210.45	2,85,893.25
19	1,10,410.39	1,44,832.93	2,01,206.97	2,49,265.71	2,24,649.53	1,81,387.89	1,99,607.12	1,57,582.13	1,50,576.47	2,67,195.42	2,02,949.83	3,23,274.15
20	1,17,143.42	1,48,896.94	1,80,593.36	2,17,054.46	1,96,521.94	1,76,775.38	2,04,422.41	1,51,882.52	1,31,442.19	2,18,127.00	2,17,621.32	3,21,235.30
21	1,15,943.14	1,40,824.17	1,58,171.86	1,88,516.21	1,78,898.17	1,50,100.14	1,52,719.83	1,40,944.24	1,28,046.50	2,41,499.83	1,90,963.23	2,55,373.54
22	79,105.14	1,10,242.45	1,28,026.57	1,59,946.46	1,59,854.58	1,16,976.98	1,29,545.05	1,00,313.80	96,814.13	1,59,228.85	1,55,253.42	2,12,241.78
23	80,136.50	79,356.80	94,357.51	1,07,631.93	1,00,665.78	81,268.14	92,735.49	72,032.18	76,376.73	1,23,120.27	1,13,709.91	1,57,913.20

Top 5 cities by sales



Top 5 Product by sales

