



Lay-Offs Dash-Board

616K

Sum of Laid_Off_Count

0.18

Average of Percentage

Region

All

Industry

All

Date


All

Sum of Laid_Off_Count by Year

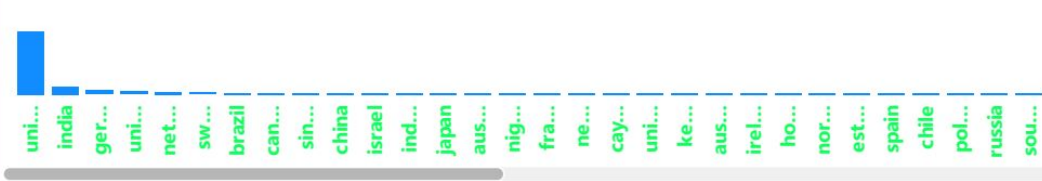


Company	Industry	Sum of Laid_Off_Count	Sum of Funds_Raised	Year	Quarter	Month
tesla	transportation	14000	20,200.00	2024	Qtr 2	April
google	consumer	12000	26.00	2023	Qtr 1	January
meta	consumer	11000	26,000.00	2022	Qtr 4	Novem
amazon	retail	10000	108.00	2022	Qtr 4	Novem
Total		616186	2,596,948.00			

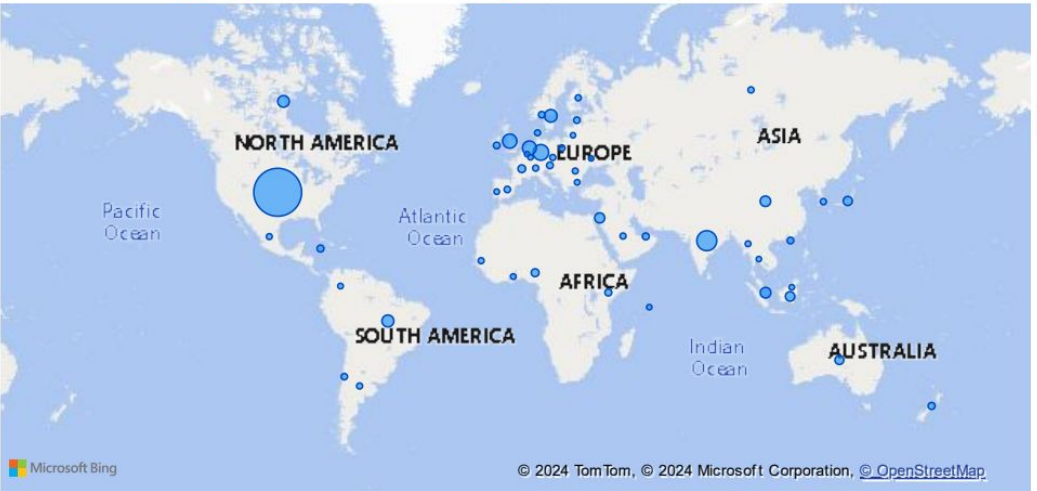
Sum of Laid_Off_Count by Industry



Sum of Laid_Off_Count by Country



Sum of Laid_Off_Count by Country



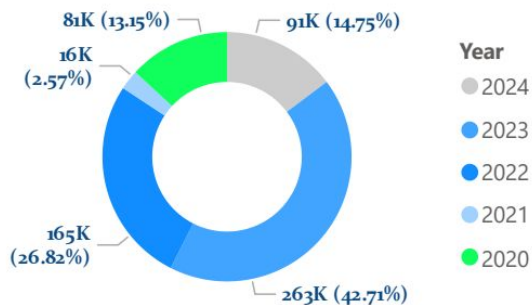
63

Count of Country

31

Count of Industry

Sum of Laid_Off_Count by Year



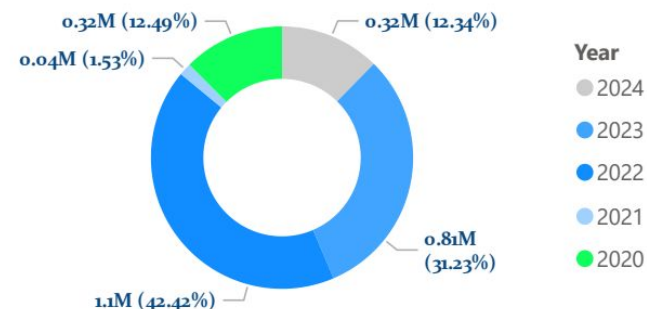
2586

Count of Company

16

Count of Stage

Sum of Funds_Raised by Year



Sum of Laid_Off_Count by Month



Sum of Funds_Raised by Month



Sum of Funds_Raised by Country

