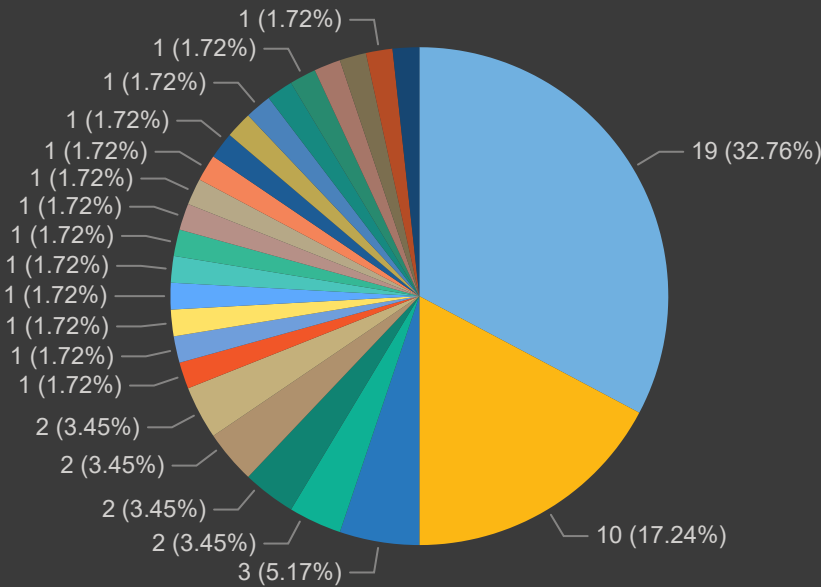


Airlines

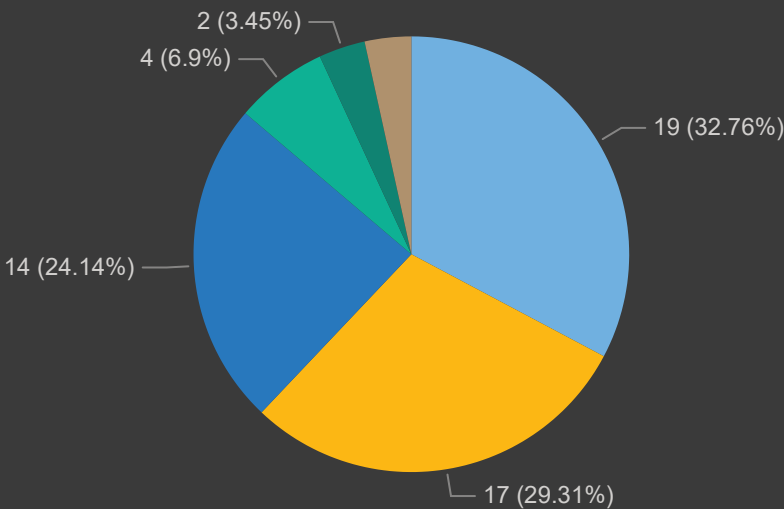
Airline	Number of routes
Aer Lingus	100
Aeroflot	216
Air Astana	50
Air Baltic	126
Air China	336
Allegiant Air	552
American Airlines	1100
ANA	195
Avianca	147
Azul Brazilian Airlines	160
British Airways	200
Brussels Airlines	200
Cathay Pacific	180
Total	12478

Region	Count of Airline
Asia Pacific	19
Europe	17
North America	14
Latin America	4
Africa	2
Middle East	2
Total	58

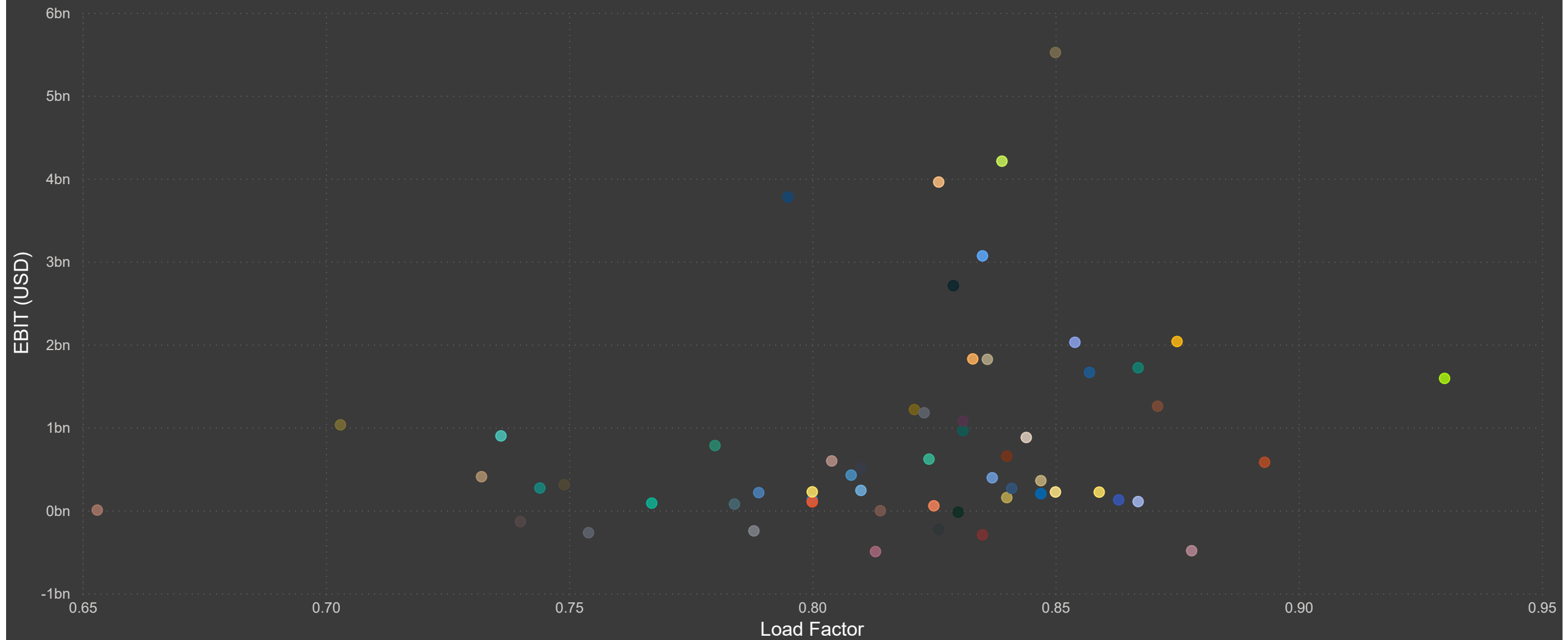
Count of Airline Name by Currency



Count of Airline Name by Region



How does load factor and Earning Before Interest and Taxes correlate



Airline Name

Region

Airline Age

Fleet Age

Load Factor

EBIT (USD)

Num of Routes

Aer Lingus	Europe	30	13.00	0.81	241785000	100
Aeroflot	Asia Pacific	101	0.00	0.87	2000000000	210
Air Astana	Europe	10	1.00	0.83	3100000000	100
Air Baltic	Europe	10	1.00	0.73	900000000	100
Air Canada	North America	10	1.00	0.74	300000000	100
Air China	Asia Pacific	10	1.00	0.75	300000000	100
Air New Zealand	Oceania	10	1.00	0.71	1000000000	100
AirAsiaX	Asia Pacific	10	1.00	0.80	100000000	100
Alaska Airlines	North America	10	1.00	0.82	500000000	100
Allegiant Air	North America	10	1.00	0.83	1800000000	100
American Airlines	North America	10	1.00	0.85	2000000000	100
ANA	Asia Pacific	10	1.00	0.73	900000000	100
Avianca	South America	10	1.00	0.87	1700000000	100
Azul Brazilian	South America	10	1.00	0.82	0	100
British Airways	Europe	10	1.00	0.85	5500000000	100
Brussels Airlines	Europe	10	1.00	0.89	600000000	100

Low Cost Carrier

All