



Overall



Vehicle Type



Revenue



Cancellation



Ratings

Date

01-07-2024

31-07-2024

Total Bookings

103.02K

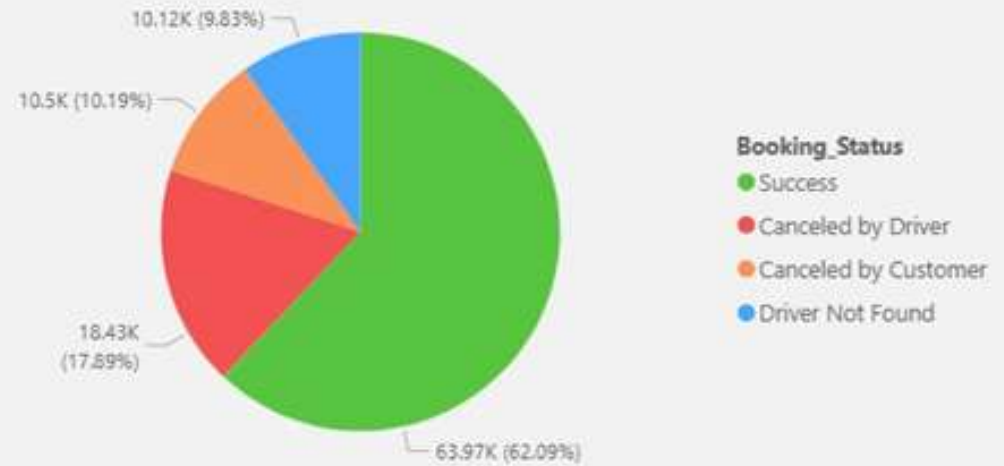
Total Bookings

35M

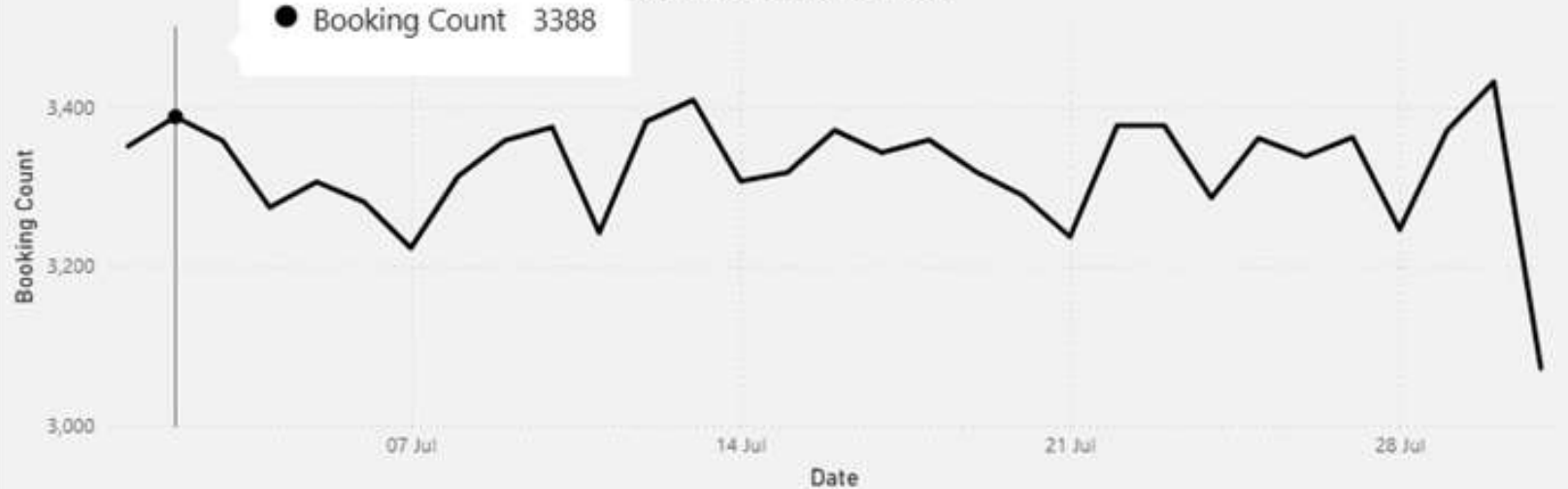
02 July 2024

● Booking Count 3388

Booking Status Breakdown



Ride Volume Over Time



Overall

Vehicle Type

Revenue

Cancellation

Ratings



01-07-2024

31-07-2024

Vehicle Type	Total Booking Value	Success Booking Value	Avg. Distance Travelled	Total Distance Travelled
Prime Sedan	8.30M	5.22M	25.01	235K
Prime SUV	7.93M	4.88M	24.88	224K
Prime Plus	8.05M	8.05M	25.03	227K
Mini	7.99M	7.99M	24.98	226K
Auto	8.09M	8.09M	10.04	92K
Bike	7.99M	7.99M	24.93	228K
E-Bike	8.18M	8.18M	25.15	231K



Overall



Vehicle Type



Revenue

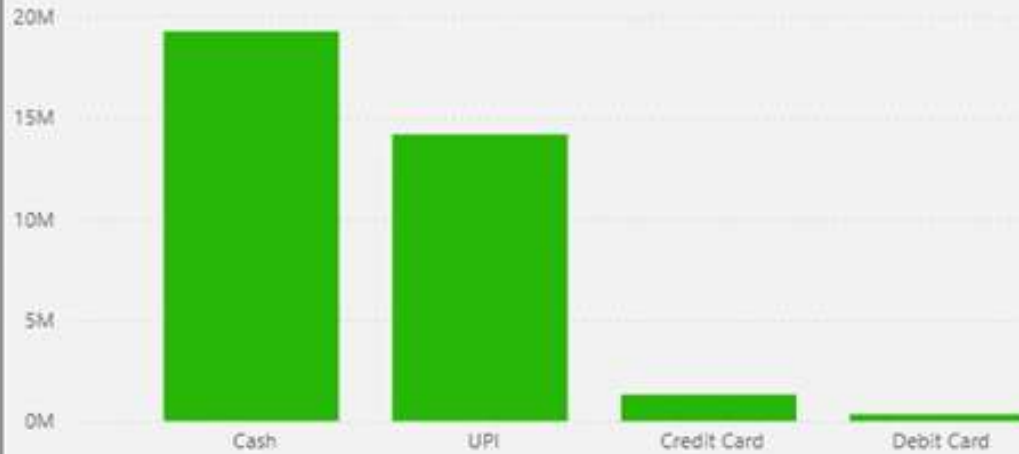


Cancellation



Ratings

Revenue by Payment Method



Date

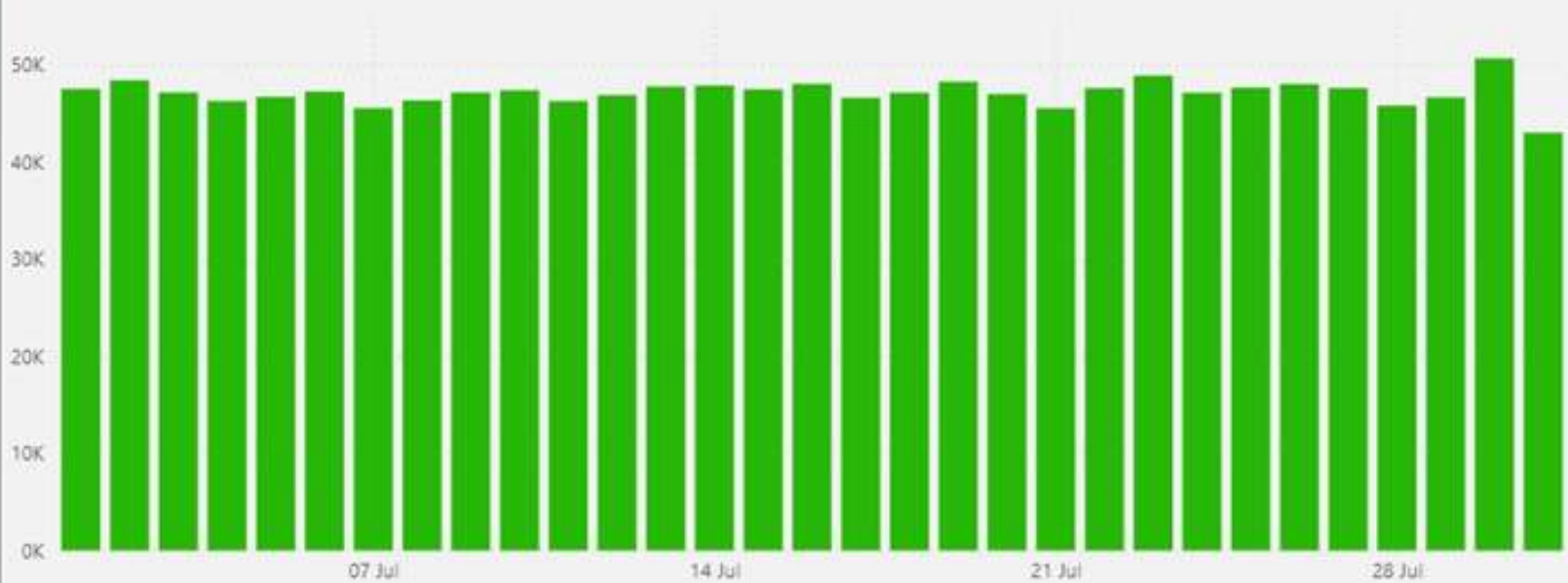
01-07-2024

31-07-2024

Top 5 Customers

Customer_ID	Sum of Booking_Value
CID308763	6281
CID353074	6110
CID734557	6177
CID785112	8025
CID836942	6019
Total	32612

Ride Distance Distribution Per Day





Overall



Vehicle Type



Revenue



Cancellation



Ratings

Date

01-07-2024

31-07-2024



Total Bookings

103.02K

Success Bookings

63.97K

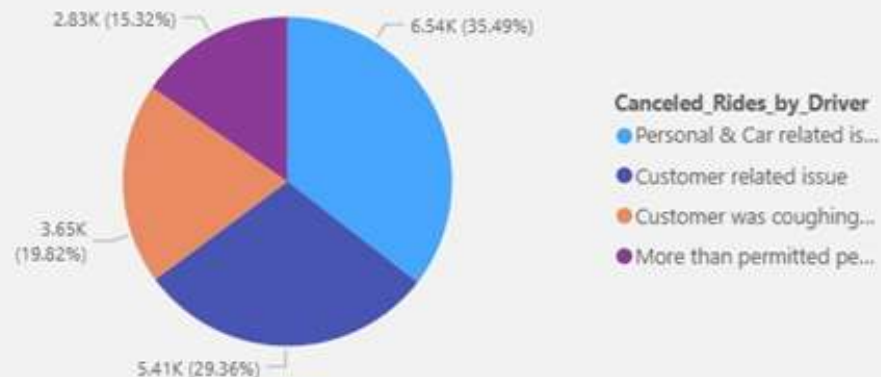
Cancelled Bookings

28.93K

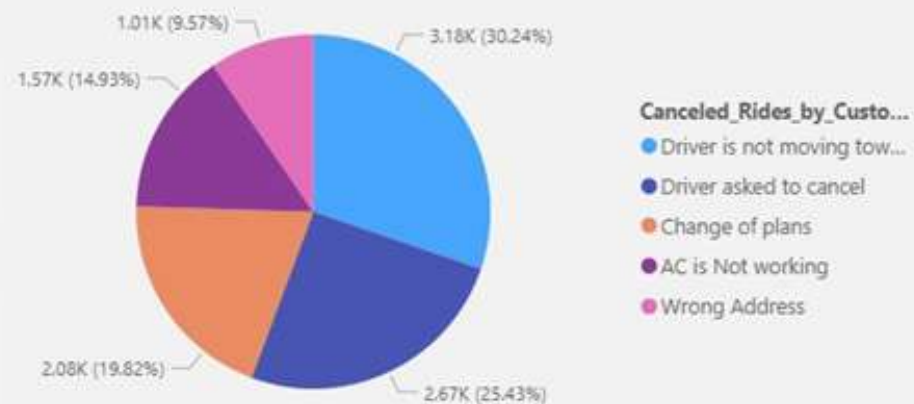
Cancellation Rate

17.89%

Cancel Ride by Driver



Cancel Ride by Customers





Overall



Vehicle Type



Revenue



Cancellation



Ratings

Driver Ratings



Date

01-07-2024

31-07-2024

Prime Sedan	Prime SUV	Prime Plus	Mini	Auto	Bike	E-Bike
3.99	4.01	4.00	3.99	4.00	3.98	4.01

Customer Ratings

Prime Sedan	Prime SUV	Prime Plus	Mini	Auto	Bike	E-Bike
4.00	4.00	4.01	4.00	4.00	3.99	3.99