

# Credit Card Transaction Report

Revenue  
55M

Interest  
7.84M

Transaction  
45M

Low Med High

Q4

Q3

Q2

Q1

Week\_Start\_Date

All

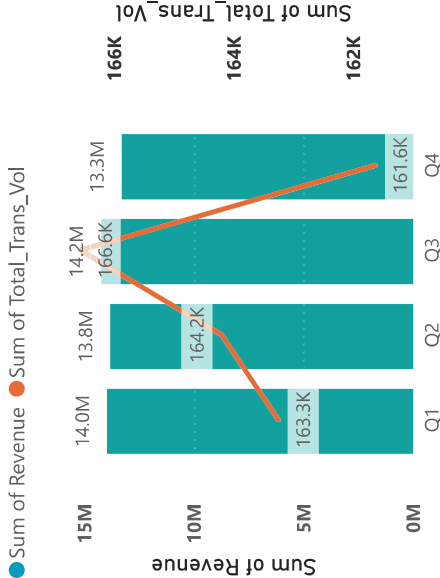
Silver

Blue

Gold

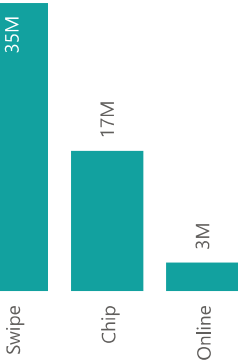
Platin...

## QTR Revenue and Total Tras Count

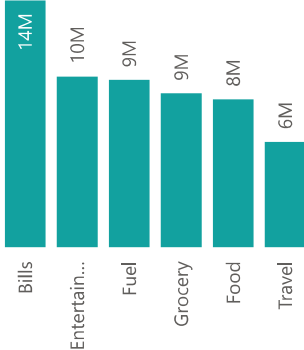


Card_Category	Sum of Revenue	Sum of Total_Trans_Amt	Sum of Interest_Earned
Blue	46139398	36957875	64,95,887.74
Silver	5586332	4586746	8,12,081.28
Gold	2454072	2024078	3,73,784.16
Platinum	1135608	953314	1,61,629.05
Total	55315410	44522013	78,43,382.23

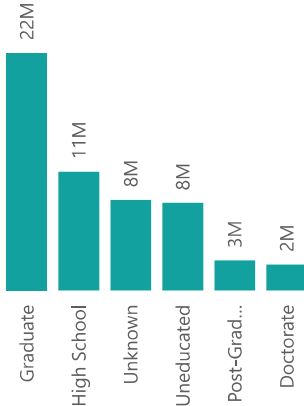
## Sum of Revenue by Use Chip



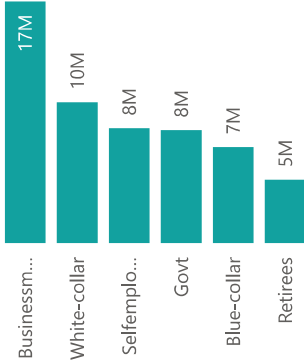
## Sum of Revenue by Exp Type



## Sum of Revenue by Education\_Level



## Sum of Revenue by Customer\_Job



## Sum of Revenue by Card\_Category

