

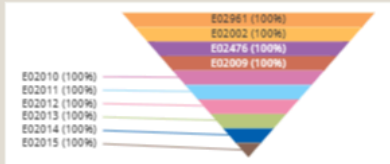


EMPLOYEES DATA anandhi documents ...

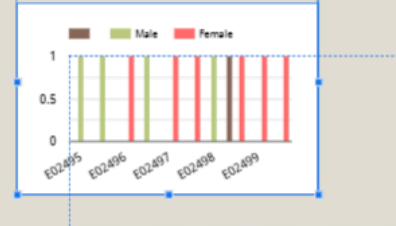
	Employee ID	Record Count...	Bonus %
1.	E02463		
2.	E02464		
3.	E02960		
4.	E02465		
5.	E03000		

1 - 100 / 986 < >

Annual Salary Funnel



Age by Employee ID and Gender



Job Title with range 1, target is 2.5



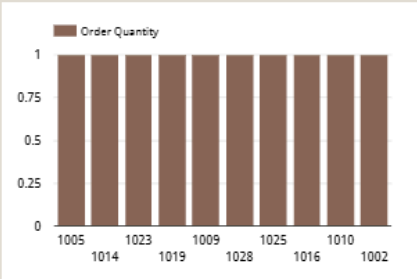
SUPER MARKET SALES

ORDER DATE AND RECORD COUNT

	Order Date	Shi...	Tax (...	Record C...	Total (U...
1...	2024-02-01	202...	29.997	1	329.97
2...	2024-03-01	202...	14.999	1	164.99
3...	2024-03-01	202...	15.998	1	175.98
4...	2024-04-01	202...	11.997	1	131.97
5...	2024-05-01	202...	8.999	1	98.99
6...	2024-05-01	202...	19.999	1	219.99
7...	2024-06-01	202...	14.995	1	164.95

1 - 70 / 70 < >

Order Quantity by Order No



Customer Name by Ship Date

