
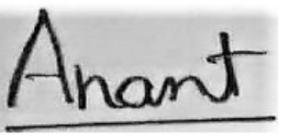




# IIT Madras B.S. Degree



## Hall Ticket for

2024 Feb: IIT M AN2 EXAM QDD2  
MLT (DS Diploma Level)

|  |   |                            |   |                 |    |   |
|--|---|----------------------------|---|-----------------|----|---|
| Candidate Name   | ANANT SHARMA  |                            |   |                 |    |  |
| Roll No  | DS21F3001737  |                            |   |                 |    |   |
| Date of Birth  | 03-02-2003  |                            |   |                 |    |   |
| PwD Status   | No  | Compensatory Time Required | N.A   | Scribe Required | No |   |
| Exam Date  | Sunday, 25 February, 2024   |                            |   |                 |    |   |
| Reporting Time   | 01:00 P.M. IST  |                            | Gate Closure  | 02:30 P.M. IST  |    |  |
| Exam Timing  | Refer to Table in Page 2  |                            | Shift   | Afternoon       |    |   |
| Test Centre Name   | iON Digital Zone iDZ Borjhar  |                            |   |                 |    |   |
| Test Centre Address  | e-COM Tower , 3rd and 4th Floor, VIP Road, Opp. St. Claret School, Borjhar Area, Kahikuchi, Guwahati, Assam, India - 781015 |                            |   |                 |    |   |
| <br>IIT Madras B.S. Degree Coordinator |   |                            |  |                 |    |   |

## IITM B.S. Degree Exams - 25 February, 2024

### General Instructions for candidates

(All timings mentioned here are in IST)

**DRESS CODE:** Candidates are expected to come in professional attire to write the exams. Candidates wearing SHORTS will NOT be permitted inside the exam hall

**AT THE EXAM CENTRE:** If you encounter any issues with respect to the computer or exam officials, kindly contact the IIT MADRAS exam representative, who will be available at the centre.

- The Hall Ticket must be presented for verification along with one **original** printed photo identification (not photocopy or scanned copy). Examples of acceptable photo identification documents are **B.S. degree ID card**, College ID, Employee ID, Driving License, Passport, PAN card, Voter ID, Aadhaar-ID. Printed copy of the hall ticket and original photo id card should be brought to the exam centre. Hall ticket and id card copies on the phone will not be permitted.
- This Hall Ticket is valid only if the candidate's photograph and signature images are visible. To ensure this, print the Hall Ticket on A4 sized paper using a laser printer, preferably a colour photo printer.
- Please report to the examination venue by 01:00 pm; CANDIDATES WILL NOT BE ALLOWED TO ENTER THE EXAMINATION HALL AFTER 02.30pm.

**EACH SUBJECT WILL BE AVAILABLE AS ONE OR MORE SECTIONS WITHIN THE QUESTION PAPER. SELECT ONLY THE SECTIONS/SUBJECTS RELEVANT TO YOU AND ANSWER. IF YOU ANSWER ANY OTHER SUBJECTS NOT ELIGIBLE FOR YOU, IT WILL NOT BE CONSIDERED OR COUNTED.**

- Candidates will be permitted to appear for the examination ONLY after their credentials are verified by center officials.
- At 01:40 pm – Candidates will be permitted to occupy their allotted seats.
- At 01:50 pm – Candidates can login and start reading instructions prior to the examination.

P.T.O.

| AN                | 1 or 2 Subjects |
|-------------------|-----------------|
| Exam Duration     | 2 hrs           |
| Exam Start Timing | 2:00 PM         |
| Exam End timing   | 4:00 PM         |
| Submit Button     | 3:30 PM         |
| Gate Close        | 2:30 PM         |

**All timings given here are in IST**

7. Candidates are advised to locate the examination center at least a day prior to the examination, so that they can reach the center on time for the examination.
8. **The ENTRY TIME to the exam will be the same for all candidates (2pm IST).** SUBMIT button will be enabled for ALL students at 03:30pm. The **EXAM END TIME** depends on the number of subjects you will be writing exams for. You will have to wait till the Submit Button is enabled even if you have completed the exam before 3:30pm, submit your answers and then leave.
9. PERMITTED: You may bring vehicle keys inside the exam hall. Electronic keys are not allowed.
10. NOT PERMITTED: Analog/Smart/digital/programmable watches, wallets, mobile phones, bluetooth devices, microphones, pagers, health bands or any other electronic gadgets, any printed/blank/handwritten paper, log tables, writing pads, scales, geometry/ pencil-boxes, pouches, calculators, pen drives, electronic pens, handbags, goggles or similar such items are NOT allowed inside the examination centre. There may not be any facility for safekeeping of these devices outside the examination hall; it will be prudent not to bring valuables to the examination center. We suggest that you bring a bag to keep routine belongings outside the exam hall. Neither IIT Madras nor the exam provider takes responsibility for the bag and the belongings. You may keep at your own risk.
11. NOT PERMITTED: Please DO NOT bring any type of calculator for use in the exam. On-screen calculator will be available during the exam. Candidates are advised to familiarize themselves with this virtual Scientific calculator well ahead of the exam.  
Link: <https://www.tcsion.com/OnlineAssessment/ScientificCalculator/Calculator.html>
12. A4 sheets will be provided to candidates for rough work. Candidates have to write their name and registration number on the A4 Sheets before they start using it. The A4 sheets must be returned to the invigilator at the end of the examination.
13. **MANDATORY - HALL TICKETS HAVE TO BE RETURNED TO THE INVIGILATOR BEFORE LEAVING THE EXAM HALL. NO PAPER CAN BE TAKEN OUT OF THE EXAM HALL.**
14. It is mandatory that you press the SUBMIT button on the computer after you have completed the exam.
15. IMPORTANT: Basic code of conduct during the exam should be followed, failing which, IIT Madras reserves the right to take appropriate action.
16. IMPORTANT: In case the exam is delayed due to any unforeseen circumstances, IIT Madras will decide on the appropriate course of action as it deems fit.
17. **ENGLISH STUDENTS** - Please bring your own wired earphones/headset (3.5mm Jack ) for answering audio type questions during the exam. Earphones/Headsets will not be provided at the exam centre. The CPU will be kept on the floor in the exam room. So, ensure that the chord is sufficiently long enough to connect to the headphone jack in the CPU.
18. You should bring your own pen/pencil; it would not be given at the examination centre. Candidates are allowed to bring sanitizer in a small transparent bottle.

#### **COVID 19 Instructions**

19. All candidates will have their temperature taken on arrival at the centre. If the temperature is detected at or above 37.3 degrees candidates will not be given access to the exam centre.
20. You are advised to carry your own drinking water in a transparent bottle.
21. Candidates will not be permitted to carry any food items in the exam centre.
22. Candidates are advised to maintain a 2-metre distance while at the centre.

**I hereby acknowledge that I have read, understood and agree to follow the above mentioned instructions.**

Anant

Signature of the Candidate