

Super Mart Sales Dashboard

Region

Central

East

South

West

Total Sales

1.57M

Total Quantity

22K

Total Sales by Ship Mode

Standard Class

0.91M

Second Class

0.31M

First Class

0.24M

Same Day

0.10M

Total Sales by Category

Office Supplies

0.64M

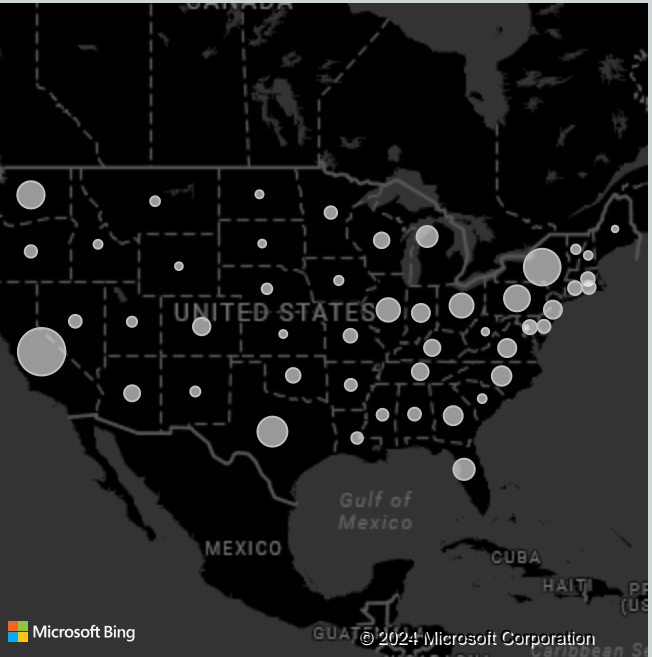
Technology

0.47M

Furniture

0.45M

Total Sales by State



Total Sales by Segment

Consumer 48%

Home Office
19%

Corporate
33%

Sales by Sub-Category

Phones

197K

Chairs

182K

Binders

175K

Total Sales by Region

West 33%

East 29%

South 16%

Central 22%

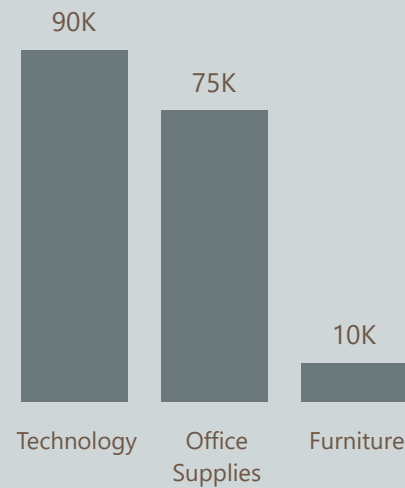
Profit Analysis

Total Sales
1.57M

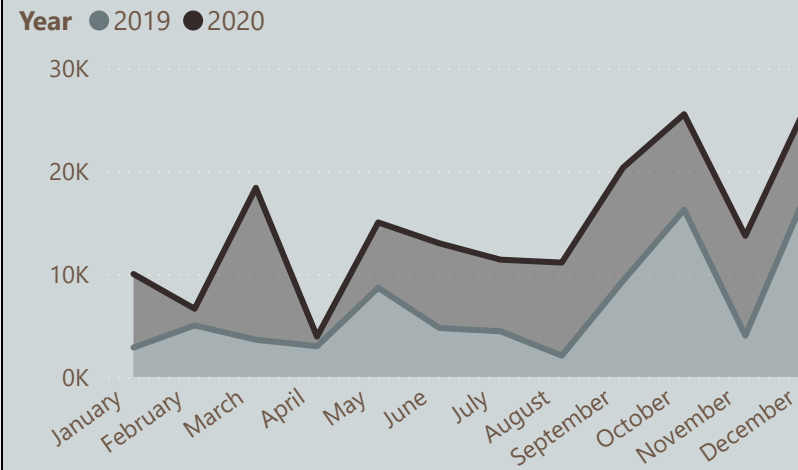
Total Quantity
22K

Total Profit
175.26K

Sum of Profit by Category



Month Profit YOY



Month Sales YOY

