

HR Dashboard: From Hire to Exit

Select Gender

Female

Male

Select Country

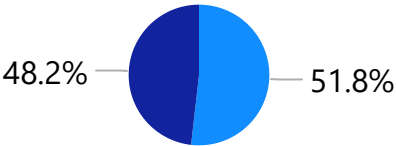
Brazil

China

United States

113.22K

Average of Annual Salary
Employee Count by Gender



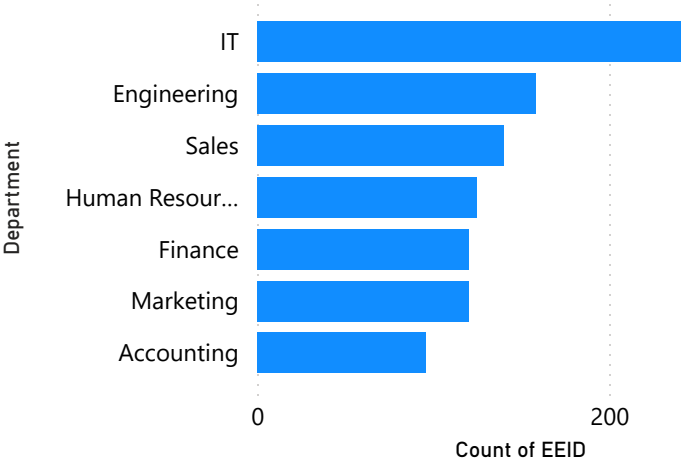
915

Active Employees

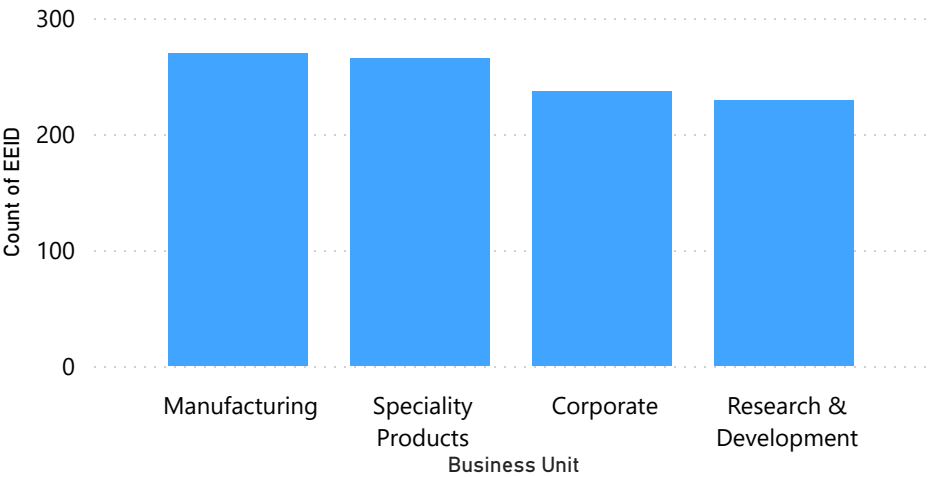
85

Employees Left

Employee Count by Department



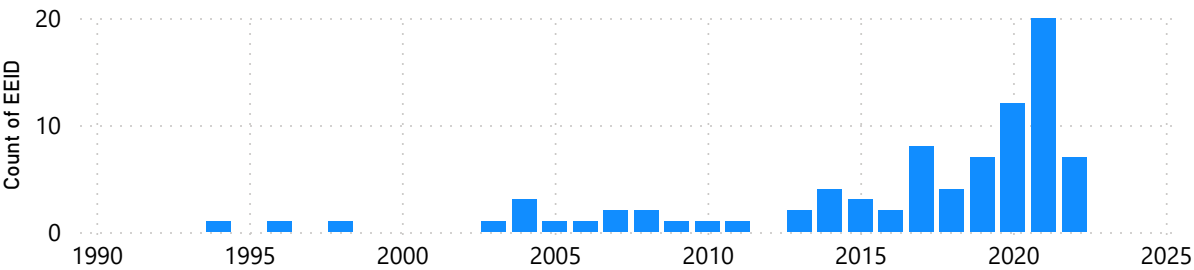
Employee Count by Business Unit



Top 10 Highest Paid Employees

Full Name	Department	Annual Salary
Raelynn Rios	Sales	258498
Kinsley Vega	Accounting	258426
Silas Rivera	Sales	258081
Dominic Le	Marketing	257194
Grayson Chin	IT	256561
Jackson Perry	Marketing	256420
Rylee Yu	Finance	247022
Caroline Nelson	Finance	202323
Miles Mehta	Finance	189933
Hailey Lai	Human Resources	187048
Rylee Yu	Accounting	178700
Hailey Lai	Finance	150034
Miles Mehta	Finance	106437
Caroline Nelson	Sales	71677

Employee Count by ExitYear



Employee Count by HireYear

