

BANK LOAN REPORT

SUMMARY

OVERVIEW

DETATILS



Total Loan Applicants

38.58K

Total Funded Amout

\$435.76M

Total Amount Receieved

\$473.07M

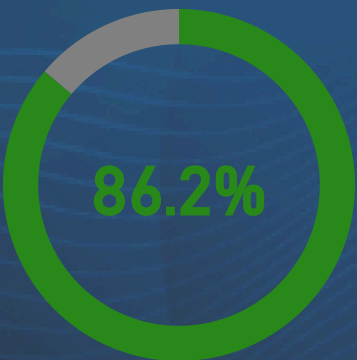
Average Interest Rate

12.05%

Average DTI

13.33%

GOOD LOAN ISSUED



Good Loan Applicants

33K

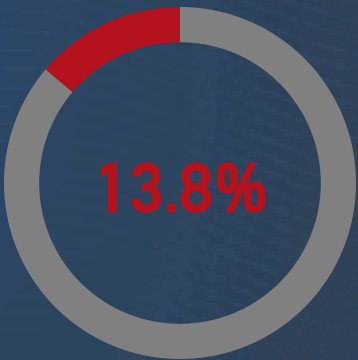
Good Loan Funded Amount

\$370.2M

Good Loan Total Received

\$435.8M

BAD LOAN ISSUED



Bad Loan Applicants

5K

Bad Loan Funded Amount

\$65.5M

Bad Loan Total Received

\$37.3M

Grade

All

State

All

Purpose

All



Clear all slicers

LOAN STATUS

Loan Status	Total Loan Applicants	Total Funded Amout	Total Amount Receieved	Average Interest Rate	Average DTI
Charged Off	5333	\$65,532,225.0	\$37,284,763.0	13.88%	14.00%
Current	1098	\$18,866,500.0	\$24,199,914.0	15.10%	14.72%
Fully Paid	32145	\$351,358,350.0	\$411,586,256.0	11.64%	13.17%
Total	38576	\$435,757,075.0	\$473,070,933.0	12.05%	13.33%

BANK LOAN REPORT

SUMMARY

OVERVIEW

DETATILS



Total Loan Applicants

38.58K

Total Funded Amount

\$435.76M

Total Amount Receieved

\$473.07M

Average Interest Rate

12.05%

Average DTI

13.33%

Select the Measure

Total Loan Applicants

Grade

All

State

All

Purpose

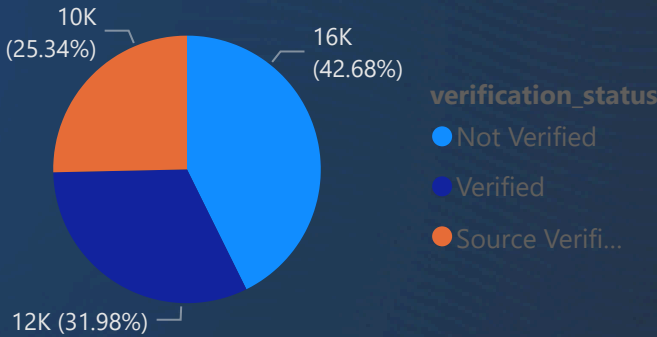
All

Clear all slicers

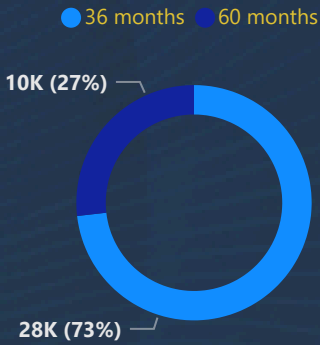
Total Loan Applicants by Month



Total Loan Applicants by verification_status



Total Loan Applicants by Term



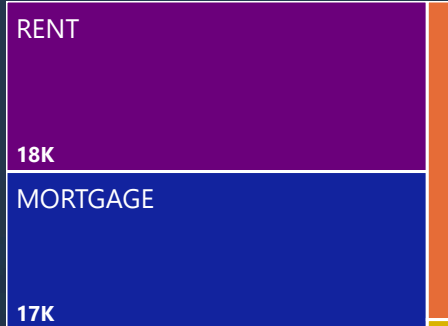
Total Loan Applicants by Employee Length



Total Loan Applicants by Purpose



Total Loan Applicants by Home Ownership



BANK LOAN REPORT

SUMMARY

OVERVIEW

DETATILS



Total Loan Applicants

38.58K

Total Funded Amount

\$435.76M

Total Amount Receieved

\$473.07M

Average Interest Rate

12.05%

Average DTI

13.33%

Good vs Bad Loan

All

Grade

All

State

All

Purpose

All



Clear all slicers

Id	Purpose	Home Ownership	Grade	Sub Grade	Issue Date	Funded Amount	Int Rate	Installment	Amount Receieved
54734	Debt consolidation	RENT	B	B4	9 August, 2021	\$25,000.0	0.12	829.10	\$29,330.0
55742	credit card	RENT	B	B5	8 May, 2021	\$7,000.0	0.11	228.22	\$8,216.0
57245	Debt consolidation	OWN	C	C2	10 March, 2021	\$1,200.0	0.13	40.50	\$1,458.0
57416	Debt consolidation	RENT	C	C3	9 November, 2021	\$10,800.0	0.14	366.86	\$13,208.0
58915	Debt consolidation	RENT	B	B3	8 April, 2021	\$7,500.0	0.10	162.34	\$5,844.0
59006	credit card	MORTGAGE	C	C5	9 September, 2021	\$3,000.0	0.14	102.92	\$3,705.0
61390	credit card	MORTGAGE	A	A5	10 February, 2021	\$4,000.0	0.08	125.13	\$4,452.0
61419	Debt consolidation	RENT	D	D2	10 February, 2021	\$5,600.0	0.15	194.02	\$6,475.0
62102	Debt consolidation	RENT	B	B1	10 April, 2021	\$3,200.0	0.10	103.08	\$3,414.0
65426	car	MORTGAGE	B	B1	9 August, 2021	\$4,000.0	0.11	131.22	\$2,755.0
65640	home improvement	MORTGAGE	C	C2	8 May, 2021	\$5,000.0	0.11	87.19	\$3,154.0
66431	Debt consolidation	RENT	B	B5	9 February, 2021	\$2,525.0	0.12	84.12	\$3,028.0
66749	Debt consolidation	MORTGAGE	C	C4	8 December, 2021	\$10,625.0	0.13	360.43	\$12,975.0
66943	Debt consolidation	RENT	B	B4	10 August, 2021	\$2,800.0	0.11	61.57	\$3,144.0
66964	Debt consolidation	MORTGAGE	D	D3	8 June, 2021	\$7,500.0	0.13	253.58	\$9,129.0
67503	Debt consolidation	MORTGAGE	A	A4	9 October, 2021	\$10,000.0	0.09	316.11	\$11,280.0
68163	small business	MORTGAGE	A	A3	10 February, 2021	\$3,000.0	0.07	92.82	\$3,342.0
68381	Debt consolidation	RENT	A	A5	8 March, 2021	\$6.625.0	0.09	209.54	\$7,542.0

39K

Total Loan Applicants

12.05%

Average Interest Rate

\$435.8M

Total Funded Amout

13.33%

Average DTI

\$473.1M

Total Amount Receieved