



# COFFEE SHOP SALES

## Sales Report

### Filter Panel

Month

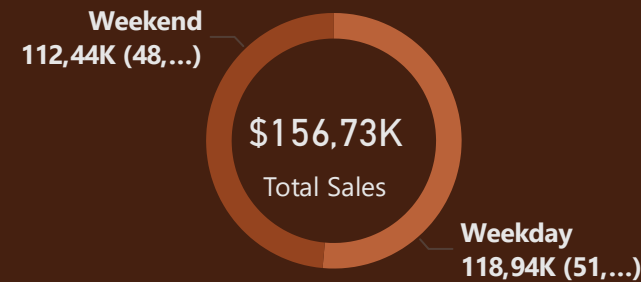
May 2023

May 2023


	Mon	Tue	Wed	Thu	Fri	Sat	Sun
19	1	2	3	4	5	6	7
20	8	9	10	11	12	13	14
21	15	16	17	18	19	20	21
22	22	23	24	25	26	27	28
23	29	30	31				

Hover on this visual to see details

### PM Sales by Weekday / Weekend



### Sales by Store location



### Total Sales

\$156,73K

▲ +31.8% | +37.8K vs LM



### Total Orders

33 527

▲ +32.3% | +8.2K vs LM



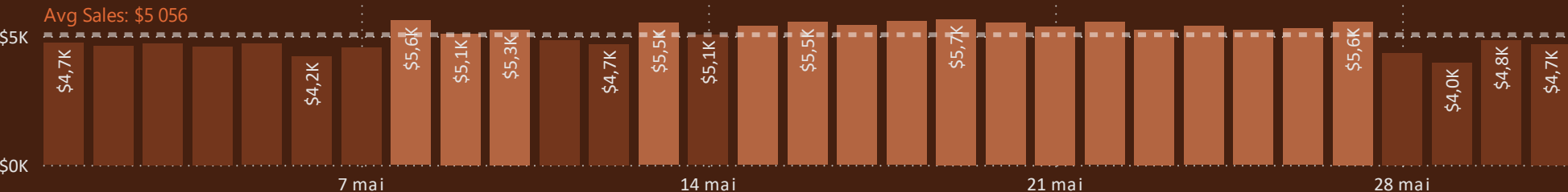
### Total Orders

48 233

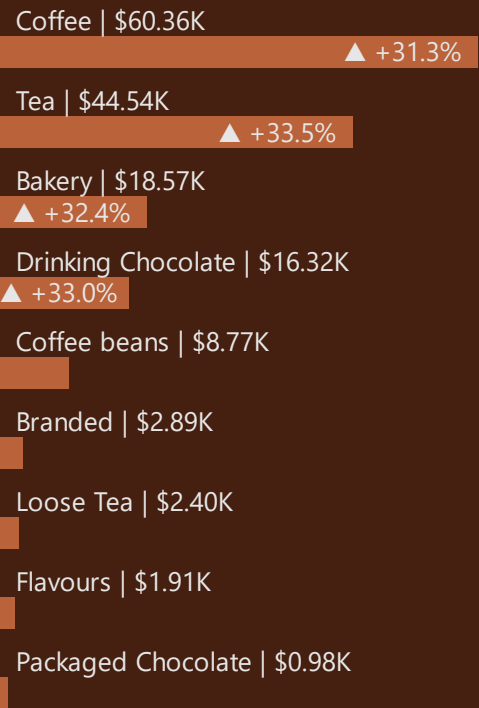
▲ +32.3% | +11.8K vs LM



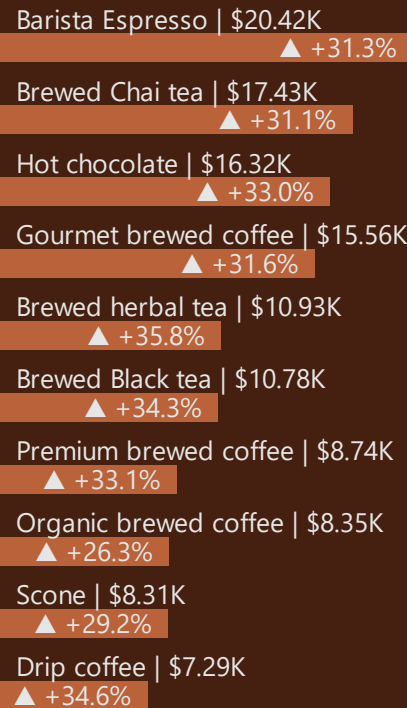
### Total Sales by transaction\_date



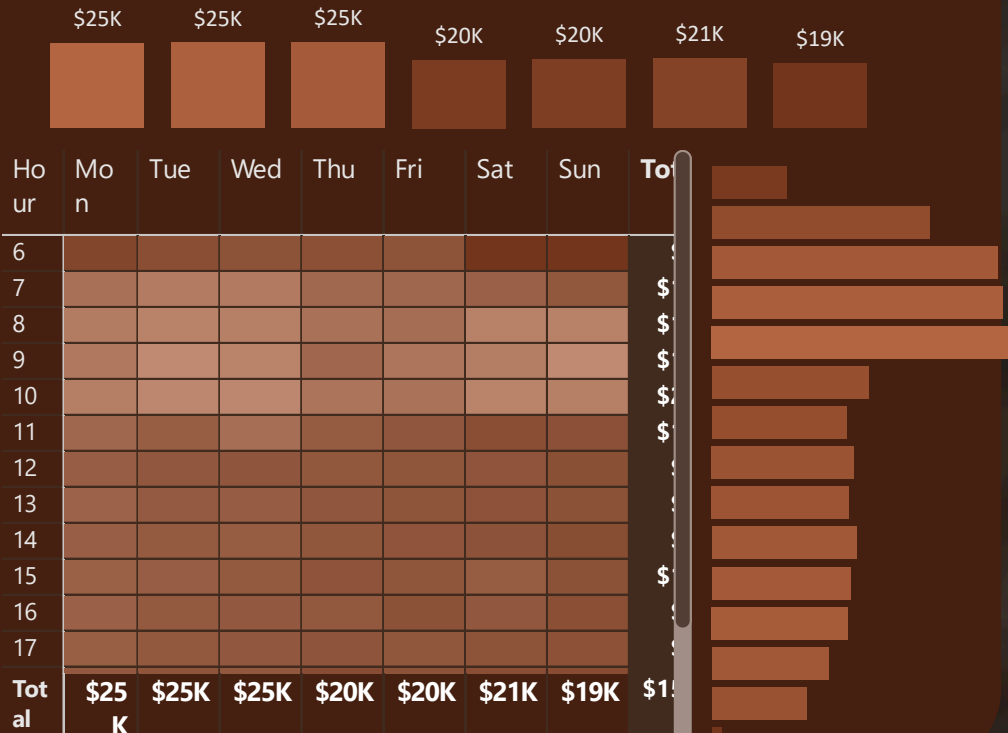
### Sales by Product Category



### Sales by Product Category



### Total Sales by Day Name



Total Sales

01/01/2023

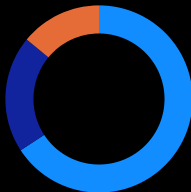
**\$698 812**

Total Orders

**149 116**

Total Quantity Solde

**214 470**



● Sales

● Qty

● Orders

▼ vs LM

Total Sales

**\$698 812**

Fri

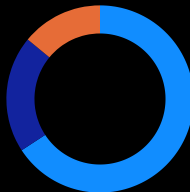
Hour No: 12

Total Orders

**149 116**

Total Quantity Solde

**214 470**



● Sales

● Qty

● Orders

▼ vs LM