

# Presence Insights - HR Analytics

April, 2022

May, 2022

June, 2022

91.83%

Emp. Presence

10.00%

Emp. WFH

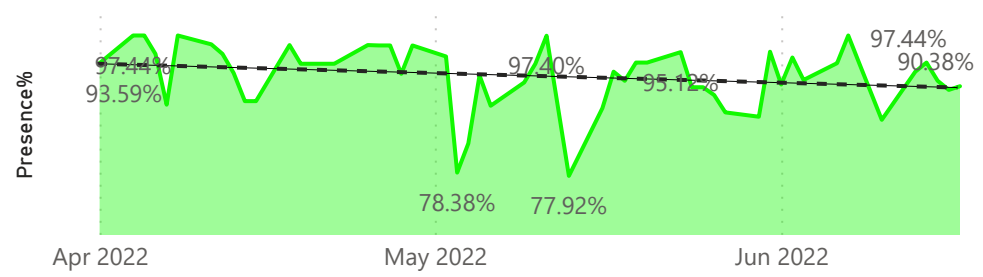
1.10%

SL

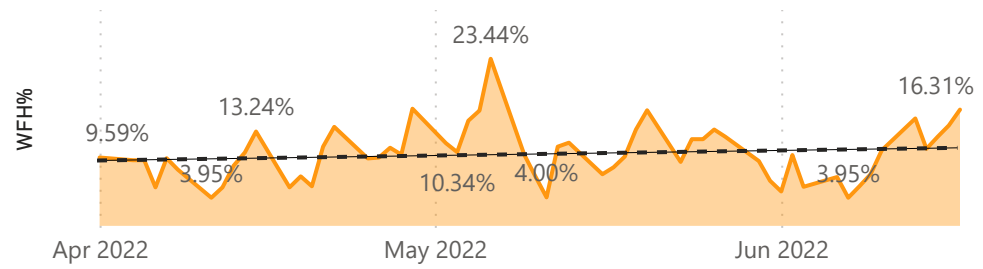
Name	Presence %	WFH%	SL%
Aditya Walls	93.33%	7.14%	0.00%
Adriel Pace	98.21%	5.45%	0.00%
Adyson Moyer	98.21%	10.91%	0.00%
Alexander Davenport	100.00%	100.00%	0.00%
Alyson Huber	100.00%	0.00%	0.00%
Average	91.83%	10.00%	1.10%

Name	01 April 2022	04 April 2022	05 April 2022	06 April 2022
Aditya Walls				
Adriel Pace	P	P	P	P
Adyson Moyer	P	P	P	P
Alexander Davenport				
Alyson Huber				
Ana Little	P	P	HPL	PI

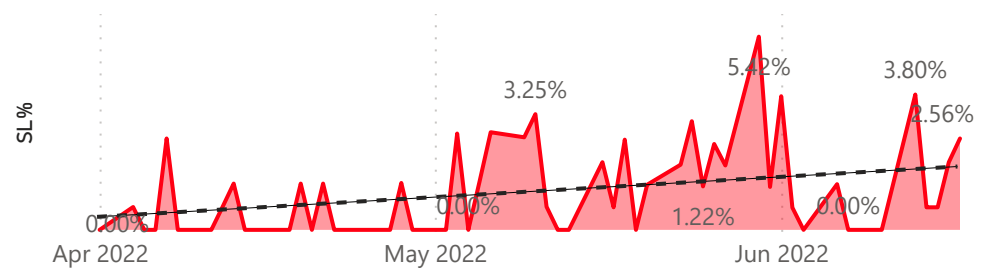
Emp. Presence by Date



Emp. WFH by Date



Emp. SL by Date



Day	Presence %
Mon	93.21%
Tue	93.03%
Wed	92.11%
Total	91.83%

Day	WFH%
Fri	13.01%
Thu	11.51%
Mon	8.77%
Total	10.00%

Day	SL%
Mon	1.62%
Tue	1.22%
Thu	1.05%
Total	1.10%