

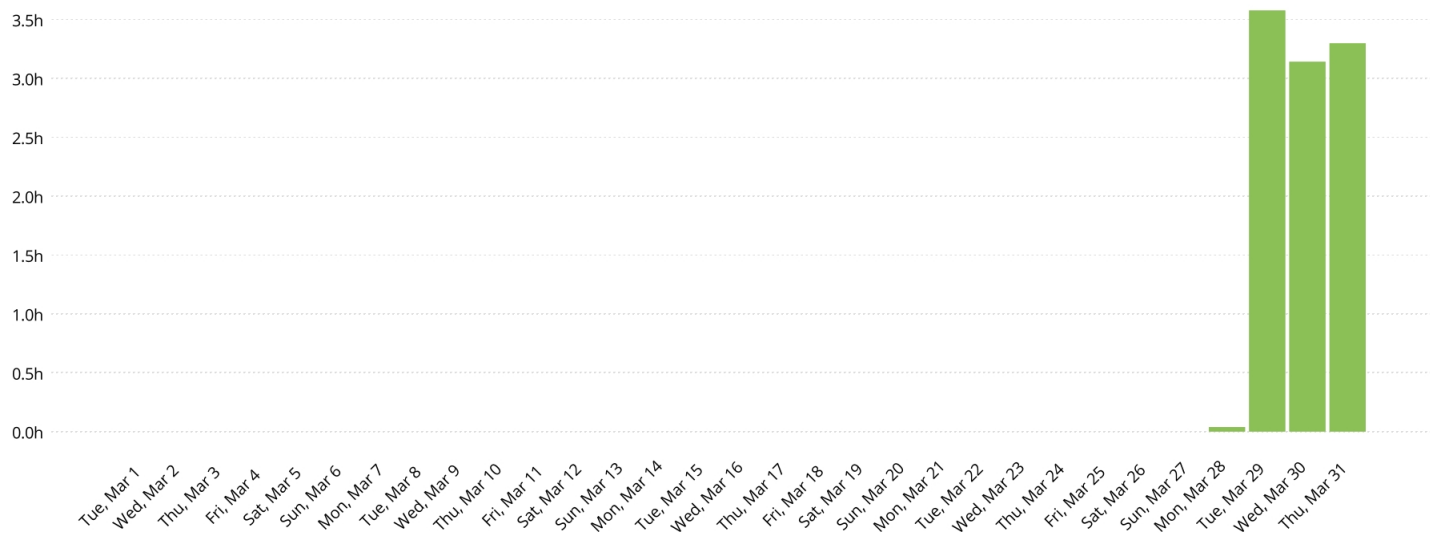
Summary report

01/03/2022 - 31/03/2022

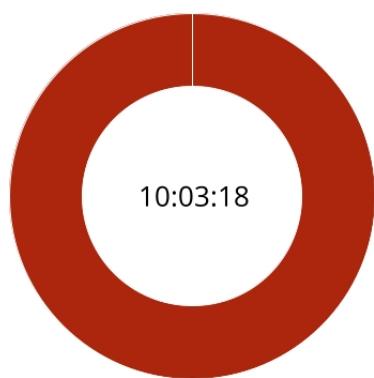


Total: 10:03:18 Billable: 10:03:18

Amount: 78.63 € Cost: 24.13 € Profit: 54.50 €



Project

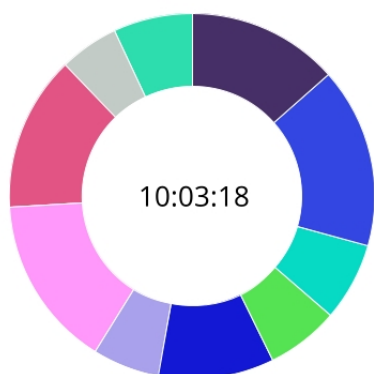


● ngnew

10:03:18

100.05%

Description



● NGNEW549-9: mockup-pestañas iguales (4 pestañas)	00:41:46	6.96%
● NGNEW549-3: Diagrama de clase	00:31:39	5.27%
● NGNEW549-2: Diagrama UML de Uso	01:22:59	13.72%
● NGNEW549-4: Diagrama UML de secuencia	01:31:39	15.22%
● NGNEW549-7: Esquema E/R BBDD version final	00:35:20	5.87%

● NGNEW549-6: Esquema E/R BBDD V2	01:02:01	10.24%
● NGNEW549-13: cambio-esquema BBDD	00:38:48	6.46%
● NGNEW549-8: mockup-pestañas diferentes (4 pestañas diferentes)	00:41:34	6.86%
● NGNEW549-4: Diagrama UML de secuencia	01:36:50	16.01%
● NGNEW549-5: Diagrama E/R BBDD V1	01:20:42	13.43%

Project / Description	Duration	Estimate	Amount	Cost	Profit
ngnew	10:03:18	21:00:00	78.63 €	24.13 €	54.50 €
NGNEW549-9: mockup-pestañas iguales (4 pestañas)	00:41:46	-	5.44 €	1.67 €	3.77 €
NGNEW549-3: Diagrama de clase	00:31:39	-	4.13 €	1.27 €	2.86 €
NGNEW549-2: Diagrama UML de Uso	01:22:59	-	10.82 €	3.32 €	7.50 €
NGNEW549-4: Diagrama UML de secuencia	01:31:39	-	11.95 €	3.67 €	8.28 €
NGNEW549-7: Esquema E/R BBDD version final	00:35:20	-	4.61 €	1.41 €	3.19 €
NGNEW549-6: Esquema E/R BBDD V2	01:02:01	-	8.08 €	2.48 €	5.60 €
NGNEW549-13: cambio-esquema BBDD	00:38:48	-	5.06 €	1.55 €	3.50 €
NGNEW549-8: mockup-pestañas diferentes (4 pestañas diferentes)	00:41:34	-	5.42 €	1.66 €	3.75 €
NGNEW549-4: Diagrama UML de secuencia	01:36:50	-	12.62 €	3.87 €	8.75 €
NGNEW549-5: Diagrama E/R BBDD V1	01:20:42	-	10.52 €	3.23 €	7.29 €