

Years

2019

2020

Quarter

QTR 1

QTR 3

QTR 2

QTR 4

Rank

Store 1

Store 4

Store 2

Store 5

Store 3

127.41M

Total Revenue

39.04K

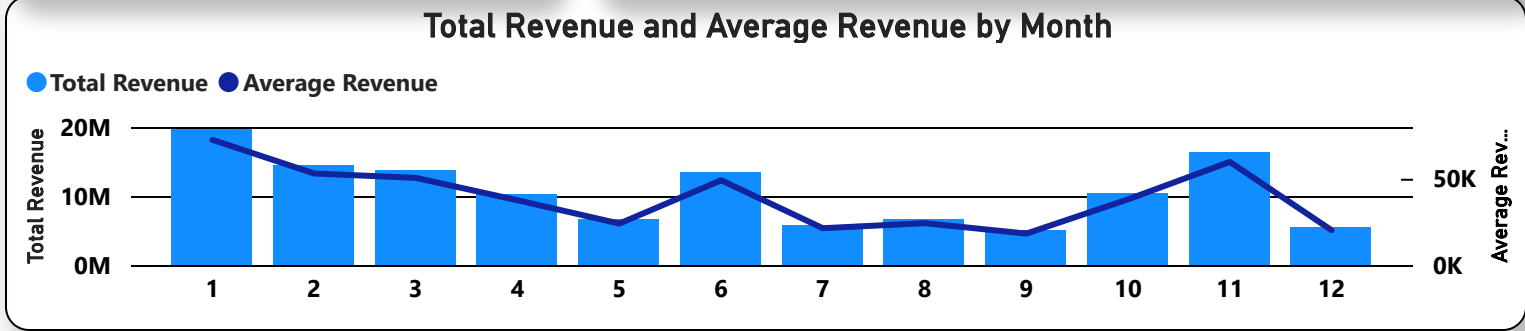
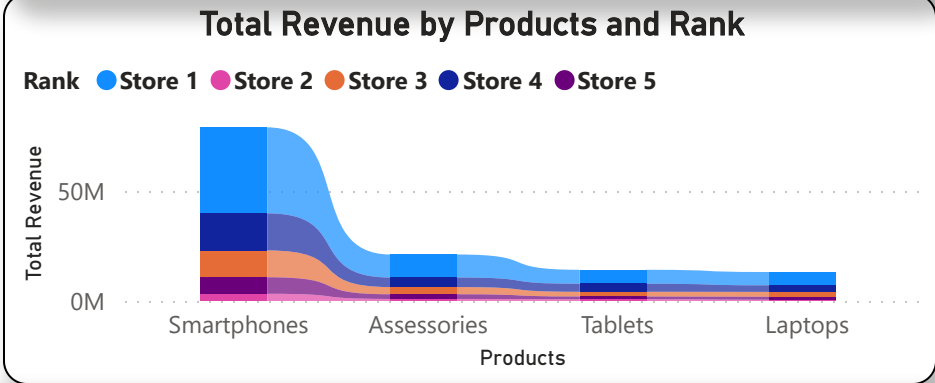
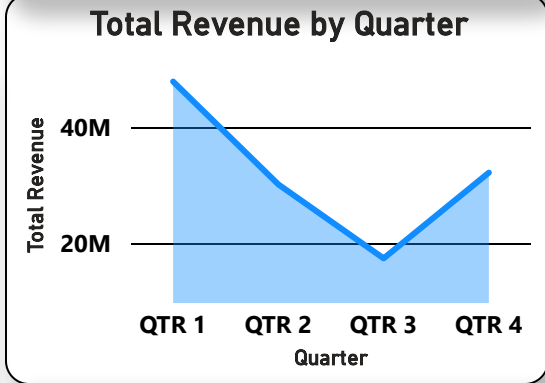
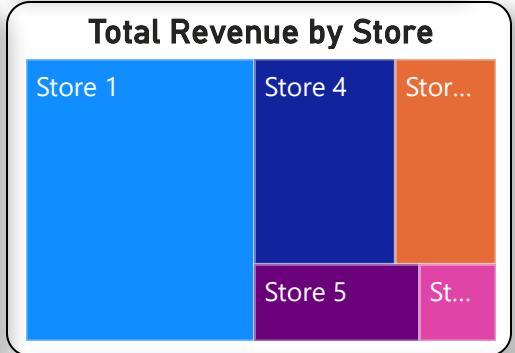
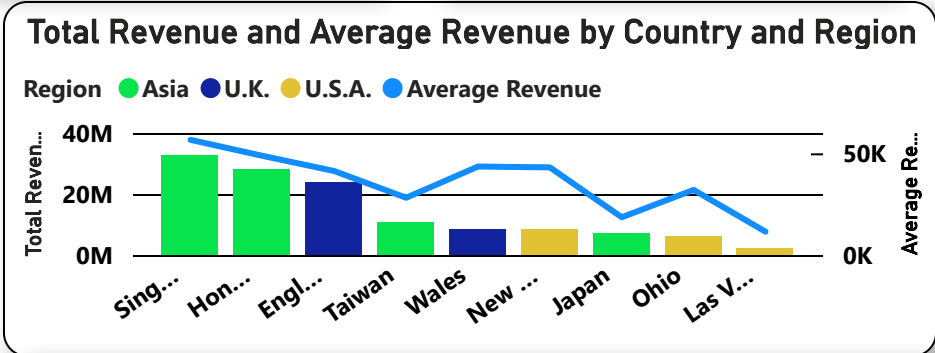
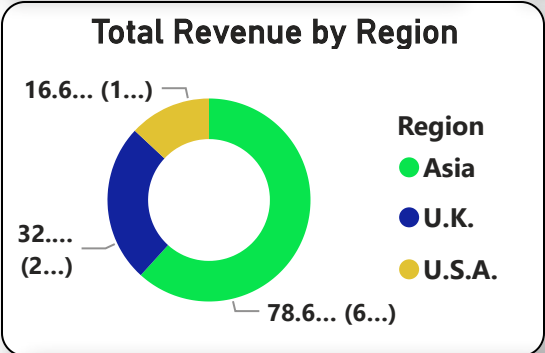
Average Revenue

3264

Total Country

3264

Total Transaction



Sales Reps	Total Transaction	Total Revenue
Andrew T.	192	20M
Louis N.	192	19M
Jansen B.	192	13M
Dennis C.	192	8M
Trevor P.	192	8M
Jason W.	192	8M
Bryan K.	192	8M
Claire P.	192	6M
George C.	192	6M
Winnie C.	192	5M
Toshiro T.	192	3M
Edson L.	192	3M
Michelle L.	192	3M
Yui M.	192	3M
Simon W.	192	3M
Total	3264	127M