

ASTATE - College of Humanities & Social Sciences

Government, Law, & Policy Fall 2024 Traditional Evaluations

Course: POSC3003(61262.202460): 2024 Fall INTRODUCTION TO POLITICAL ANALYSIS (POSC-3003-001)

Instructor: Andrea Junqueira Machado *

Response Rate: 10/17 (58.82 %)

1 - What is your classification?

Response Option	Weight	Frequency	Percent	Percent Responses	Means			
Freshman	(1)	0	0.00%					
Sophomore	(2)	3	30.00%					
Junior	(3)	5	50.00%					
Senior	(4)	2	20.00%					
Graduate	(5)	0	0.00%					
				0 25 50 100	Question			
Response Rate				Mean		STD		Median
10/17 (58.82%)				2.90		0.74		3.00

2 - I am very interested in this subject matter.

Response Option	Weight	Frequency	Percent	Percent Responses	Means			
Little	(1)	1	10.00%					
Somewhat	(2)	4	40.00%					
Very	(3)	5	50.00%					
				0 25 50 100	Question			
Response Rate				Mean		STD		Median
10/17 (58.82%)				2.40		0.70		2.50

3 - The instructor is proficient in English

Response Option	Weight	Frequency	Percent	Percent Responses	Means			
Strongly Agree	(4)	7	70.00%					
Agree	(3)	2	20.00%					
Disagree	(2)	1	10.00%					
Strongly Disagree	(1)	0	0.00%					
Not Applicable	(0)	0	0.00%					
				0 25 50 100	Question			
Response Rate				Mean		STD		Median
10/17 (58.82%)				3.60		0.70		4.00

4 - The instructor is knowledgeable in this field

Response Option	Weight	Frequency	Percent	Percent Responses	Means			
Strongly Agree	(4)	8	80.00%					
Agree	(3)	2	20.00%					
Disagree	(2)	0	0.00%					
Strongly Disagree	(1)	0	0.00%					
Not Applicable	(0)	0	0.00%					
				0 25 50 100	Question			
Response Rate				Mean		STD		Median
10/17 (58.82%)				3.80		0.42		4.00

5 - The instructor was available outside of class for students needs

Response Option	Weight	Frequency	Percent	Percent Responses	Means			
Strongly Agree	(4)	8	80.00%					
Agree	(3)	2	20.00%					
Disagree	(2)	0	0.00%					
Strongly Disagree	(1)	0	0.00%					
Not Applicable	(0)	0	0.00%					
				0 25 50 100	Question			
Response Rate				Mean		STD		Median
10/17 (58.82%)				3.80		0.42		4.00

ASTATE - College of Humanities & Social Sciences

Government, Law, & Policy Fall 2024 Traditional Evaluations

Course: POSC3003(61262.202460): 2024 Fall INTRODUCTION TO POLITICAL ANALYSIS (POSC-3003-001)
Instructor: Andrea Junqueira Machado *
Response Rate: 10/17 (58.82 %)

6 - The instructor effectively presented the content of the course in an interesting and understandable manner

Response Option	Weight	Frequency	Percent	Percent Responses	Means			
Strongly Agree	(4)	6	60.00%		3.56			
Agree	(3)	2	20.00%					
Disagree	(2)	1	10.00%					
Strongly Disagree	(1)	0	0.00%					
Not Applicable	(0)	1	10.00%					
				0 25 50 100	Question			
Response Rate				Mean		STD		Median
10/17 (58.82%)				3.56		0.73		4.00

7 - The instructor explained assignments clearly

Response Option	Weight	Frequency	Percent	Percent Responses	Means			
Strongly Agree	(4)	6	60.00%		3.50			
Agree	(3)	3	30.00%					
Disagree	(2)	1	10.00%					
Strongly Disagree	(1)	0	0.00%					
Not Applicable	(0)	0	0.00%					
				0 25 50 100	Question			
Response Rate				Mean		STD		Median
10/17 (58.82%)				3.50		0.71		4.00

8 - The instructor returned assignments in a timely manner

Response Option	Weight	Frequency	Percent	Percent Responses	Means			
Strongly Agree	(4)	8	80.00%		3.80			
Agree	(3)	2	20.00%					
Disagree	(2)	0	0.00%					
Strongly Disagree	(1)	0	0.00%					
Not Applicable	(0)	0	0.00%					
				0 25 50 100	Question			
Response Rate				Mean		STD		Median
10/17 (58.82%)				3.80		0.42		4.00

9 - The instructor provides appropriate feedback on assignments



Response Option	Weight	Frequency	Percent	Percent Responses	Means			
Strongly Agree	(4)	8	80.00%		3.80			
Agree	(3)	2	20.00%					
Disagree	(2)	0	0.00%					
Strongly Disagree	(1)	0	0.00%					
Not Applicable	(0)	0	0.00%					
				0 25 50 100	Question			
Response Rate				Mean		STD		Median
10/17 (58.82%)				3.80		0.42		4.00

ASTATE - College of Humanities & Social Sciences



Government, Law, & Policy Fall 2024 Traditional Evaluations

Course: POSC3003(61262.202460): 2024 Fall INTRODUCTION TO POLITICAL ANALYSIS (POSC-3003-001)
Instructor: Andrea Junqueira Machado *
Response Rate: 10/17 (58.82 %)



10 - The instructor was well prepared and organized for each class

Response Option	Weight	Frequency	Percent	Percent Responses	Means			
Strongly Agree	(4)	8	80.00%		 3.80			
Agree	(3)	2	20.00%					
Disagree	(2)	0	0.00%					
Strongly Disagree	(1)	0	0.00%					
Not Applicable	(0)	0	0.00%					
				02550100	Question			
Response Rate				Mean		STD		Median
10/17 (58.82%)				3.80		0.42		4.00

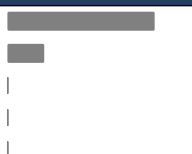

11 - The instructor met class on the appointed days and for the full class period.

Response Option	Weight	Frequency	Percent	Percent Responses	Means			
Strongly Agree	(4)	8	80.00%		 3.80			
Agree	(3)	2	20.00%					
Disagree	(2)	0	0.00%					
Stronly Disagree	(1)	0	0.00%					
Not Applicable	(0)	0	0.00%					
				02550100	Question			
Response Rate				Mean		STD		Median
10/17 (58.82%)				3.80		0.42		4.00

12 - The instructor encouraged students to ask questions and share additional appropriate information

Response Option	Weight	Frequency	Percent	Percent Responses	Means				
Strongly Agree	(4)	8	80.00%		 3.80				
Agree	(3)	2	20.00%						
Disagree	(2)	0	0.00%						
Strongly Disagree	(1)	0	0.00%						
Not Applicable	(0)	0	0.00%						
				02550100	Question				
Response Rate				Mean		STD		Median	
10/17 (58.82%)				3.80		0.42		4.00	

13 - The instructor evaluated my work in this course fairly

Response Option	Weight	Frequency	Percent	Percent Responses	Means			
Strongly Agree	(4)	8	80.00%		 3.80			
Agree	(3)	2	20.00%					
Disagree	(2)	0	0.00%					
Strongly Disagree	(1)	0	0.00%					
Not Applicable	(0)	0	0.00%					
				02550100	Question			
Response Rate				Mean		STD		Median
10/17 (58.82%)				3.80		0.42		4.00

ASTATE - College of Humanities & Social Sciences

Government, Law, & Policy Fall 2024 Traditional Evaluations

Course: POSC3003(61262.202460): 2024 Fall INTRODUCTION TO POLITICAL ANALYSIS (POSC-3003-001)
Instructor: Andrea Junqueira Machado *
Response Rate: 10/17 (58.82 %)

14 - The instructor gives sufficient number of tests and assignments to ensure a fair evaluation of student learning

Response Option	Weight	Frequency	Percent	Percent Responses	Means			
Strongly Agree	(4)	8	80.00%					
Agree	(3)	2	20.00%					
Disagree	(2)	0	0.00%					
Strongly Disagree	(1)	0	0.00%					
Not Applicable	(0)	0	0.00%					
				0 25 50 100	Question			
Response Rate				Mean		STD		Median
10/17 (58.82%)				3.80		0.42		4.00

15 - The instructor seemed concerned whether students learned the major concepts of the course

Response Option	Weight	Frequency	Percent	Percent Responses	Means			
Strongly Agree	(4)	8	80.00%					
Agree	(3)	2	20.00%					
Disagree	(2)	0	0.00%					
Strongly Disagree	(1)	0	0.00%					
Not Applicable	(0)	0	0.00%					
				0 25 50 100	Question			
Response Rate				Mean		STD		Median
10/17 (58.82%)				3.80		0.42		4.00

16 - The instructor responded respectfully and courteously to all students

Response Option	Weight	Frequency	Percent	Percent Responses	Means			
Strongly Agree	(4)	8	80.00%					
Agree	(3)	2	20.00%					
Disagree	(2)	0	0.00%					
Strongly Disagree	(1)	0	0.00%					
Not Applicable	(0)	0	0.00%					
				0 25 50 100	Question			
Response Rate				Mean		STD		Median
10/17 (58.82%)				3.80		0.42		4.00

17 - The instructor motivated students to do their best work

Response Option	Weight	Frequency	Percent	Percent Responses	Means			
Strongly Agree	(4)	8	80.00%					
Agree	(3)	1	10.00%					
Disagree	(2)	0	0.00%					
Strongly Disagree	(1)	0	0.00%					
Not Applicable	(0)	1	10.00%					
				0 25 50 100	Question			
Response Rate				Mean		STD		Median
10/17 (58.82%)				3.89		0.33		4.00

ASTATE - College of Humanities & Social Sciences

Government, Law, & Policy Fall 2024 Traditional Evaluations

Course: POSC3003(61262.202460): 2024 Fall INTRODUCTION TO POLITICAL ANALYSIS (POSC-3003-001)
Instructor: Andrea Junqueira Machado *
Response Rate: 10/17 (58.82 %)

18 - The course increased my interest in political science

Response Option	Weight	Frequency	Percent	Percent Responses	Means			
Strongly Disagree	(1)	1	10.00%					
Disagree	(2)	4	40.00%					
Agree	(3)	1	10.00%					
Strongly Agree	(4)	4	40.00%					
N/A	(0)	0	0.00%					
				0 25 50 100	Question			
Response Rate				Mean		STD		Median
10/17 (58.82%)				2.80		1.14		2.50

19 - This course helped me become a more creative/critical thinker

Response Option	Weight	Frequency	Percent	Percent Responses	Means			
Strongly Agree	(4)	7	70.00%					
Agree	(3)	2	20.00%					
Disagree	(2)	1	10.00%					
Strongly Disagree	(1)	0	0.00%					
Not Applicable	(0)	0	0.00%					
				0 25 50 100	Question			
Response Rate				Mean		STD		Median
10/17 (58.82%)				3.60		0.70		4.00

20 - The course fulfilled stated objectives and goals

Response Option	Weight	Frequency	Percent	Percent Responses	Means			
Strongly Agree	(4)	7	70.00%					
Agree	(3)	2	20.00%					
Disagree	(2)	0	0.00%					
Strongly Disagree	(1)	0	0.00%					
Not Applicable	(0)	1	10.00%					
				0 25 50 100	Question			
Response Rate				Mean		STD		Median
10/17 (58.82%)				3.78		0.44		4.00

21 - This course was intellectually challenging and stimulating



Response Option	Weight	Frequency	Percent	Percent Responses	Means			
Strongly Agree	(4)	7	70.00%					
Agree	(3)	3	30.00%					
Disagree	(2)	0	0.00%					
Strongly Disagree	(1)	0	0.00%					
Not Applicable	(0)	0	0.00%					
				0 25 50 100	Question			
Response Rate				Mean		STD		Median
10/17 (58.82%)				3.70		0.48		4.00

ASTATE - College of Humanities & Social Sciences



Government, Law, & Policy Fall 2024 Traditional Evaluations

Course: POSC3003(61262.202460): 2024 Fall INTRODUCTION TO POLITICAL ANALYSIS (POSC-3003-001)
Instructor: Andrea Junqueira Machado *
Response Rate: 10/17 (58.82 %)



22 - This course expanded my understanding of the subject matter

Response Option	Weight	Frequency	Percent	Percent Responses	Means			
Strongly Agree	(4)	7	70.00%			3.70		
Agree	(3)	3	30.00%					
Disagree	(2)	0	0.00%					
Strongly Disagree	(1)	0	0.00%					
Not Applicable	(0)	0	0.00%					
				0 25 50 100	Question			
Response Rate				Mean		STD		Median
10/17 (58.82%)				3.70		0.48		4.00

23 - The text required for this course supplemented my learning

Response Option	Weight	Frequency	Percent	Percent Responses	Means			
Strongly Agree	(4)	6	60.00%			3.60		
Agree	(3)	4	40.00%					
Disagree	(2)	0	0.00%					
Strongly Disagree	(1)	0	0.00%					
Not Applicable	(0)	0	0.00%					
				0 25 50 100	Question			
Response Rate				Mean		STD		Median
10/17 (58.82%)				3.60		0.52		4.00

24 - Overall this was a great course

Response Option	Weight	Frequency	Percent	Percent Responses	Means			
Strongly Agree	(4)	5	50.00%			3.56		
Agree	(3)	4	40.00%					
Disagree	(2)	0	0.00%					
Strongly Disagree	(1)	0	0.00%					
Not Applicable	(0)	1	10.00%					
				0 25 50 100	Question			
Response Rate				Mean		STD		Median
10/17 (58.82%)				3.56		0.53		4.00

25 - Please comment on the text and/or materials.

Response Rate	3/17 (17.65%)
<ul style="list-style-type: none"> • useful • The lectures helped more than the text. • The text is hard to understand. 	

26 - What were the instructor's greatest strengths?

Response Rate	4/17 (23.53%)
<ul style="list-style-type: none"> • explaining the math in a way that is easy to understand if you don't understand math that well • She challenged students in a positive way that made them think outside the box. • She is so enthusiastic and professional • She is very knowledgeable in the subject, and patient with students. 	

ASTATE - College of Humanities & Social Sciences
Government, Law, & Policy Fall 2024 Traditional Evaluations

Course:	POSC3003(61262.202460): 2024 Fall INTRODUCTION TO POLITICAL ANALYSIS (POSC-3003-001)
Instructor:	Andrea Junqueira Machado *
Response Rate:	10/17 (58.82 %)

27 - How do you feel the instructor could have improved the class?	
Response Rate	4/17 (23.53%)
<ul style="list-style-type: none">• n/a• Nothing comes to mind. I liked the set up of the class.• I think everything is great• I don't think there was anything wrong with the instructor or the course. I just think it is a hard subject that I personally am not cut out for.	

28 - Please use the space below to issue additional personal comments about the instructor/course that you found beneficial, helpful or would like see changed if you had to take this instructor/course again.	
Response Rate	2/17 (11.76%)
<ul style="list-style-type: none">• This course helped me with my critical thinking skills and I loved that aspect of the class!• I recommend to take this class because the instructor is nice and supportive	

Mean of Means Calculations	Mean			
POSC Fall 1 2016	3.69			