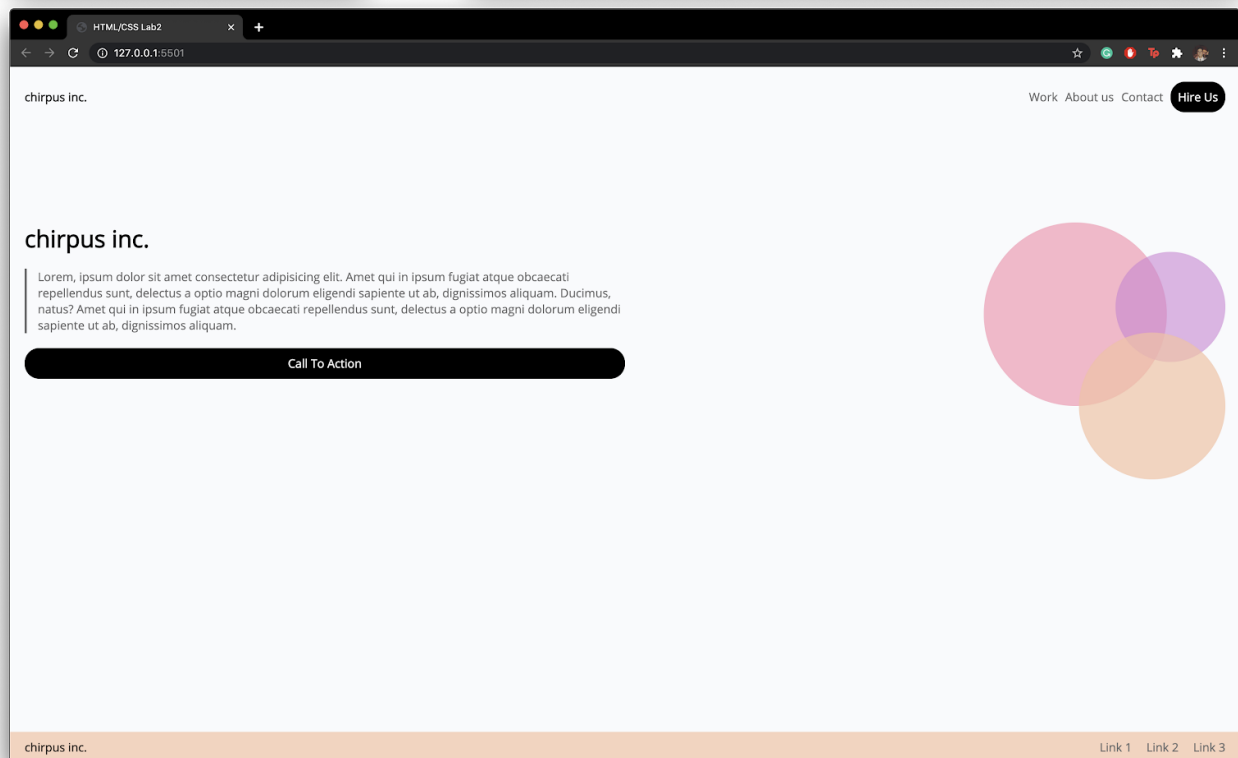
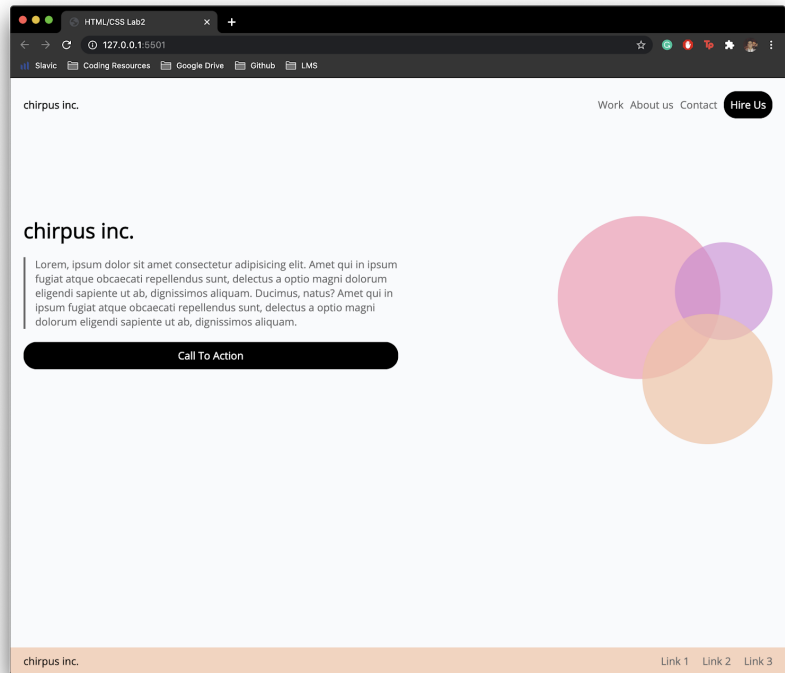
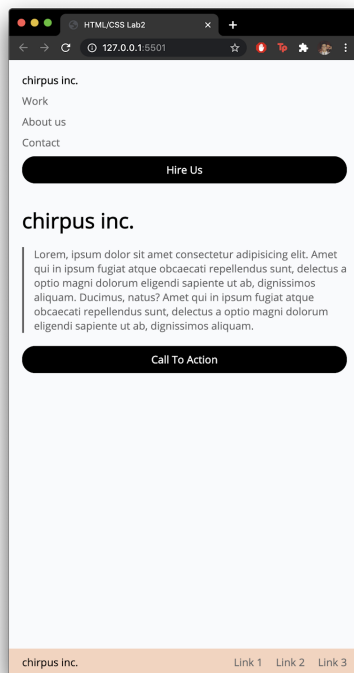


# HTML/CSS LAB 1 PT.2



**Task:** Building off of your last lab, implement a media query to produce the following design.



## Build Specifications:

- Write a media query using min-width syntax to change styles at 768px.
- Flex properties are used to change the layout of the navigation from column to row.
- A flex property is used to separate “chirpus inc” and the navigation items.
- The lorem ipsum section takes up half the width of the page.
- Use `rgba(247, 136, 167, 0.6)` for the largest circle.
- Use `rgba(247, 193, 162, 0.7)` for the medium sized circle.
- Use `rgba(207, 130, 213, 0.6)` for the smallest circle.
- Use a combination of position, top, right, bottom, and/or left to position the circles on the page. (you don't have to use them all)
- Circles have fixed widths and heights.
- Circles should not be displayed in the mobile view.

**Tests:** Same as build specifications.

