

olist

112.650

ORDERS

\$16Mln

REVENUE

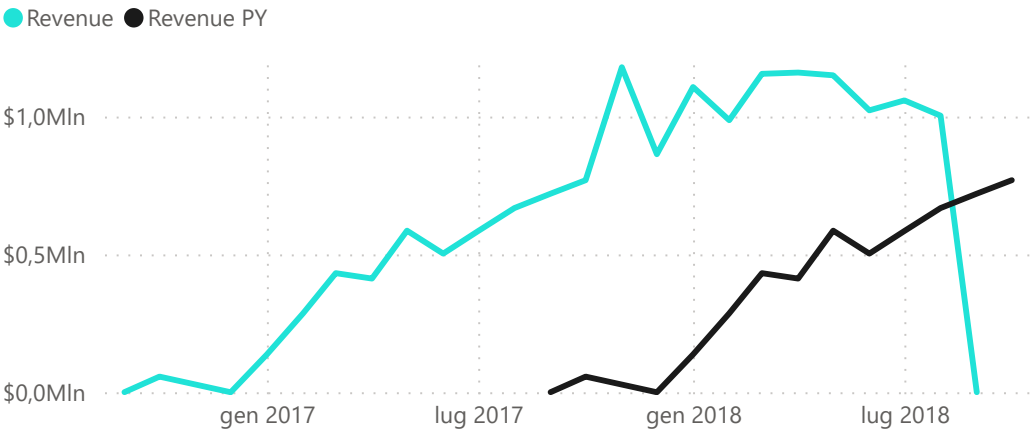
\$141

AVG REVENUE


99.441

NUMBER OF CUSTOMERS

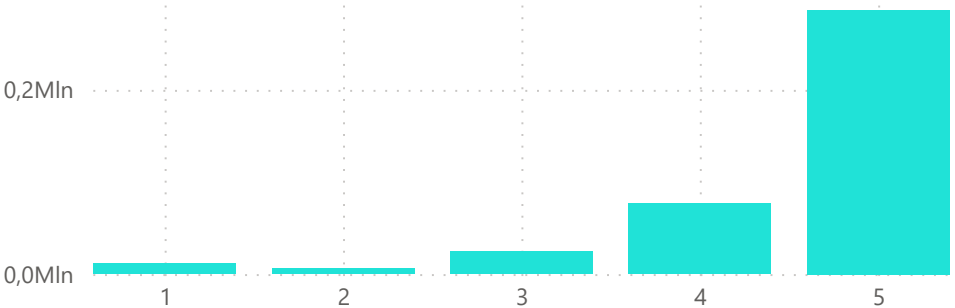
Revenue Trending



Order By Status



Distribution Of Review



Top 10 Product Category	Total Orders	Total Revenue
Cama_Mesa_Banho	11.115	\$1.241.682
Beleza_Saude	9.670	\$1.441.248
Esporte_Lazer	8.641	\$1.156.656
Moveis_Decoracao	8.334	\$902.512
Informatica_Acessorios	7.827	\$1.059.272
Utilidades_Domesticas	6.964	\$778.398
Relogios_Presentes	5.991	\$1.305.542
Telefonia	4.545	\$394.883
Totale	71.669	\$9.549.797

Top Product Category Revenue



Top Product Category Ordered





Product selected:

Utilidades_Domesticas

6.964

ORDERS

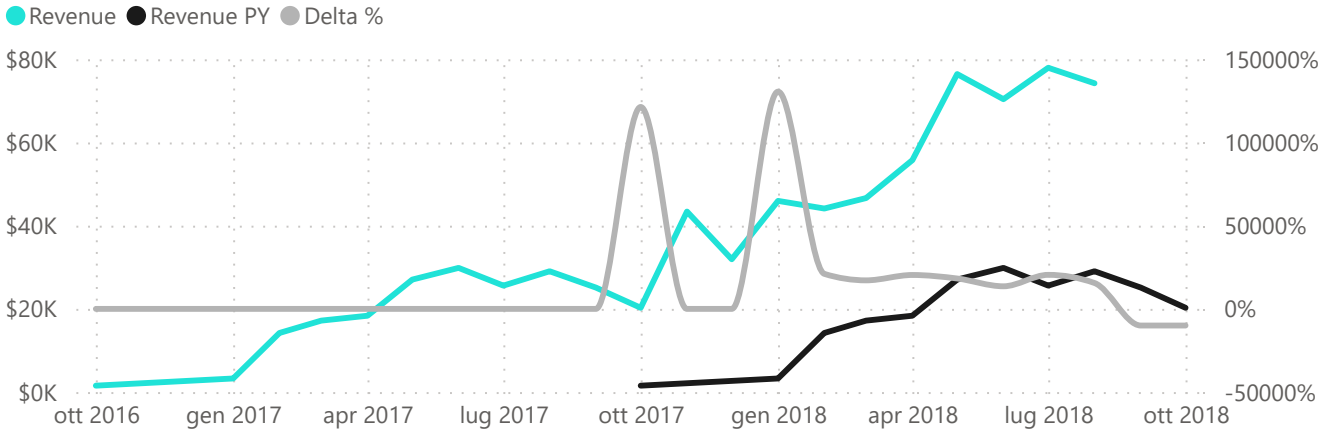
\$778K

REVENUE

\$112

AVG REVENUE

Revenue Trending



Orders Trending

