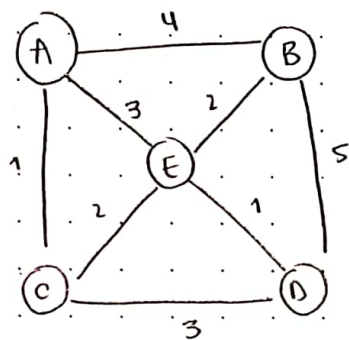
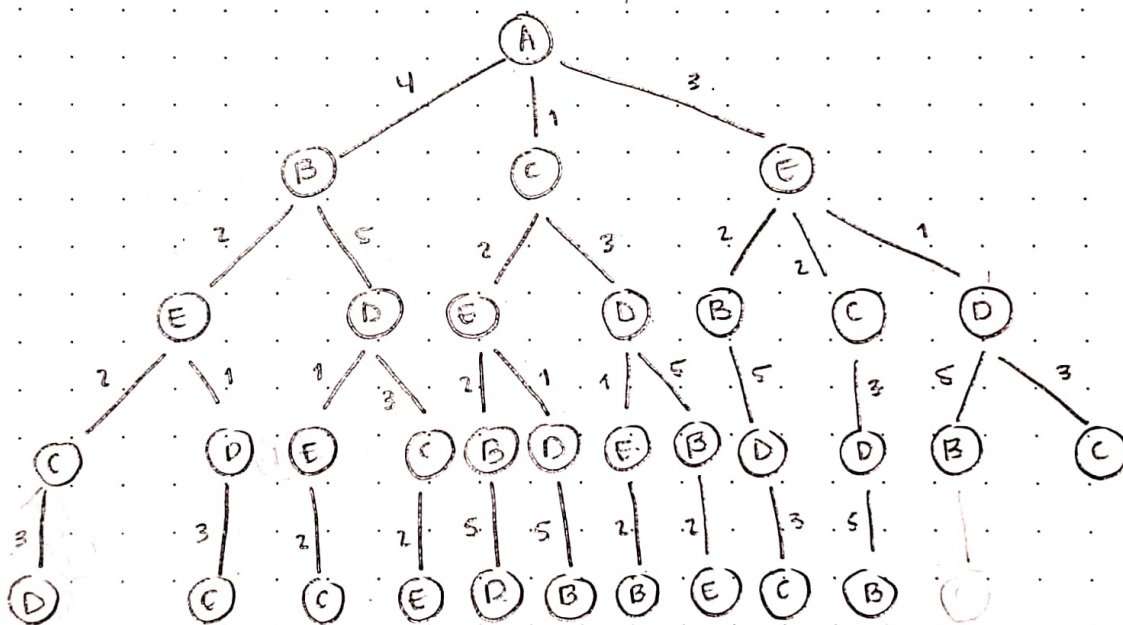
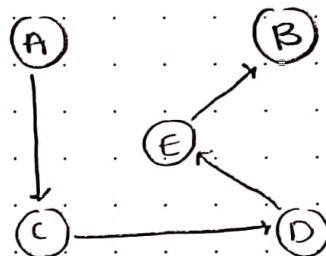


Tarea 3 - 201404134

Mejor camino



ALDEB



- ① ABECD = 11
- ② ABEDC = 10
- ③ ABDEC = 12
- ④ ABDCE = 14
- ⑤ ACEBD = 10
- ⑥ ACEDB = 9
- ⑦ ALDEB = 7
- ⑧ ALDBE = 11
- ⑨ AEBDC = 13
- ⑩ AECDB = 13