



<<

PERFORMANCE: SAT ▼

ALL

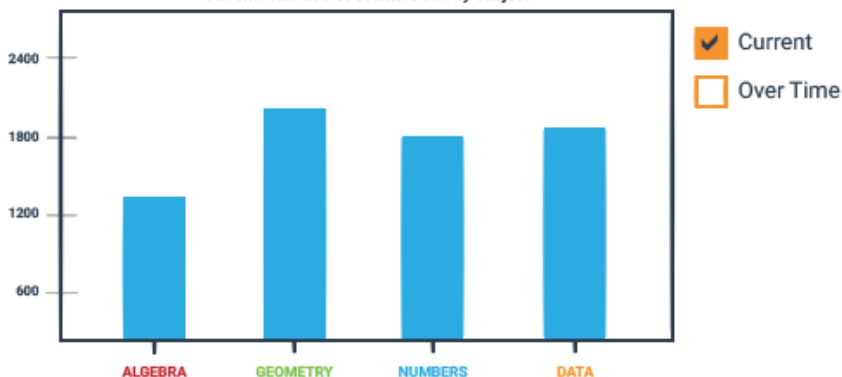
'16

'17

'18



Current Math Scores Broken Down by Subject



VIEW:

COMPOSITE

ALL SUBJECTS

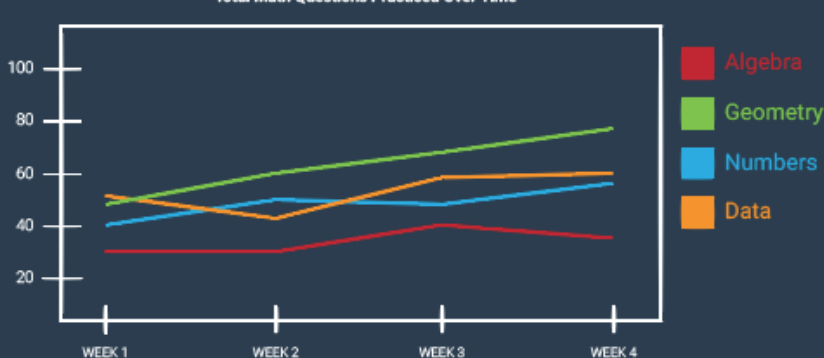
MATH

READING

WRITING

QUESTIONS PRACTICED: SAT ▼

Total Math Questions Practiced Over Time



VIEW:

COMPOSITE

ALL SUBJECTS

MATH

READING

WRITING

STUDENT ENGAGEMENT: SAT ▼

ESTABLISHED BASELINE SCORE

YES: 50%

NO: 50%

Ginny Weasley

Ginny Weasley

Ginny Weasley

Ginny Weasley

Ginny Weasley

Ginny Weasley

Ginny Weasley

Ginny Weasley

Ginny Weasley

Ginny Weasley

Ginny Weasley

Ginny Weasley

Ginny Weasley

Ginny Weasley

of students who have established a baseline score:



of students who have answered practice questions in the past week:



PAST WEEKLY PRACTICE

YES: 50%

NO: 50%

Ginny Weasley

Ginny Weasley

Ginny Weasley

Ginny Weasley

Ginny Weasley

Ginny Weasley

Ginny Weasley

Ginny Weasley

Ginny Weasley

Ginny Weasley

Ginny Weasley

Ginny Weasley

Ginny Weasley

Ginny Weasley





ALL STUDENTS >>


2016

2017

2018

 VIEW STUDENT

 CREATE A NEW GROUP



ALL201620172018

☐ Ginny Aesley

☒ Ginny Beasley


☐ Ginny Ceasley


☐ Ginny Deasley

☐ Ginny Easley

☐ Ginny Feasley

SELECT





ALL201620172018

☐ Ginny Aesley

☒ Ginny Beasley


☐ Ginny Ceasley

☒ Ginny Deasley

☒ Ginny Easley

☐ Ginny Feasley

REVIEW

 Villains

Student List

Ginny Beasley


Ginny Deasley


Ginny Easley

Ginny Heasley

Ginny Mesley

Ginny Weasley

 EDIT

 SAVE