


Relatório de Cobertura de Testes

UC: Engenharia de Software



Realizado por- Grupo 18:

- André Oliveira, nº 98412
- Madalena Jorge, nº98666
- Alexandra Monteiro, nº98632























Percentagens de Cobertura - Instruções

| Element | Coverage | Covered Instructions | Missed Instructions | Total Instructions |
|------------------------------|----------|----------------------|---------------------|--------------------|
| src/main/java | 55,1 % | 3 566 | 2 911 | 6 477 |
| (default package) | 55,1 % | 3 566 | 2 911 | 6 477 |
| Main.java | 13,0 % | 3 | 20 | 23 |
| ViewPanel.java | 100,0 % | 7 | 0 | 7 |
| CalendarEmptyClickEvent.java | 72,7 % | 8 | 3 | 11 |
| CalendarEventClickEvent.java | 72,7 % | 8 | 3 | 11 |
| BarChart.java | 80,0 % | 28 | 7 | 35 |
| Event.java | 51,7 % | 31 | 29 | 60 |
| WeekCalendar.java | 44,0 % | 40 | 51 | 91 |
| Week.java | 62,4 % | 53 | 32 | 85 |
| JFrameToPDF.java | 100,0 % | 59 | 0 | 59 |
| CalendarEvent.java | 24,2 % | 61 | 191 | 252 |
| FillCalendar.java | 75,6 % | 68 | 22 | 90 |
| PanelHome.java | 100,0 % | 143 | 0 | 143 |
| User.java | 86,5 % | 224 | 35 | 259 |
| MongoDB.java | 94,5 % | 242 | 14 | 256 |
| IcsToJson.java | 91,3 % | 251 | 24 | 275 |
| CalendarEngine.java | 13,1 % | 259 | 1 724 | 1 983 |
| ImportPanel.java | 72,5 % | 393 | 149 | 542 |
| FrameLogin.java | 70,1 % | 443 | 189 | 632 |
| FrameDashboard.java | 87,0 % | 563 | 84 | 647 |
| Calendar.java | 67,1 % | 682 | 334 | 1 016 |

Percentagens de Cobertura – Linhas de código

| Element | Coverage | Covered Lines | Missed Lines | Total Lines |
|------------------------------|----------|---------------|--------------|-------------|
| src/main/java | 55,7 % | 690 | 549 | 1 239 |
| (default package) | 55,7 % | 690 | 549 | 1 239 |
| Main.java | 12,5 % | 1 | 7 | 8 |
| CalendarEmptyClickEvent.java | 75,0 % | 3 | 1 | 4 |
| CalendarEventClickEvent.java | 75,0 % | 3 | 1 | 4 |
| ViewPanel.java | 100,0 % | 3 | 0 | 3 |
| BarChart.java | 81,8 % | 9 | 2 | 11 |
| WeekCalendar.java | 39,1 % | 9 | 14 | 23 |
| JFrameToPDF.java | 100,0 % | 12 | 0 | 12 |
| Week.java | 70,6 % | 12 | 5 | 17 |
| Event.java | 86,7 % | 13 | 2 | 15 |
| FillCalendar.java | 60,0 % | 15 | 10 | 25 |
| CalendarEvent.java | 36,2 % | 21 | 37 | 58 |
| PanelHome.java | 100,0 % | 28 | 0 | 28 |
| IcsToJson.java | 88,7 % | 47 | 6 | 53 |
| User.java | 83,6 % | 51 | 10 | 61 |
| MongoDB.java | 93,2 % | 55 | 4 | 59 |
| CalendarEngine.java | 16,5 % | 56 | 284 | 340 |
| ImportPanel.java | 63,5 % | 61 | 35 | 96 |
| FrameLogin.java | 63,2 % | 67 | 39 | 106 |
| FrameDashboard.java | 80,3 % | 98 | 24 | 122 |
| Calendar.java | 64,9 % | 126 | 68 | 194 |

Percentagens de Cobertura – Complexidade Ciclomática

| Element | Coverage | Covered Complexity | Missed Complexity | Total Complexity |
|--------------------------------|---|--------------------|-------------------|------------------|
| src/main/java |  39,2 % | 127 | 197 | 324 |
| (default package) |  39,2 % | 127 | 197 | 324 |
| > BarChart.java |  50,0 % | 1 | 1 | 2 |
| > CalendarEmptyClickEvent.java |  50,0 % | 1 | 1 | 2 |
| > CalendarEventClickEvent.java |  50,0 % | 1 | 1 | 2 |
| > Main.java |  25,0 % | 1 | 3 | 4 |
| > PanelHome.java |  100,0 % | 1 | 0 | 1 |
| > ViewPanel.java |  100,0 % | 1 | 0 | 1 |
| > JFrameToPDF.java |  100,0 % | 2 | 0 | 2 |
| > FrameLogin.java |  17,4 % | 4 | 19 | 23 |
| > ImportPanel.java |  23,5 % | 4 | 13 | 17 |
| > FillCalendar.java |  100,0 % | 5 | 0 | 5 |
| > Week.java |  62,5 % | 5 | 3 | 8 |
| > Event.java |  75,0 % | 6 | 2 | 8 |
| > FrameDashboard.java |  43,8 % | 7 | 9 | 16 |
| > WeekCalendar.java |  58,3 % | 7 | 5 | 12 |
| > CalendarEngine.java |  11,0 % | 8 | 65 | 73 |
| > IcsToJson.java |  75,0 % | 9 | 3 | 12 |
| > CalendarEvent.java |  44,0 % | 11 | 14 | 25 |
| > MongoDB.java |  84,6 % | 11 | 2 | 13 |
| > User.java |  48,4 % | 15 | 16 | 31 |
| > Calendar.java |  40,3 % | 27 | 40 | 67 |