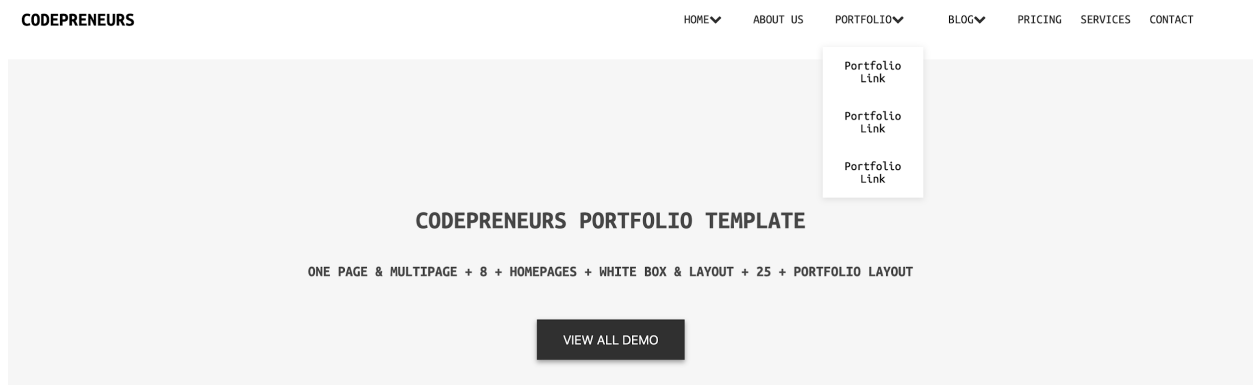
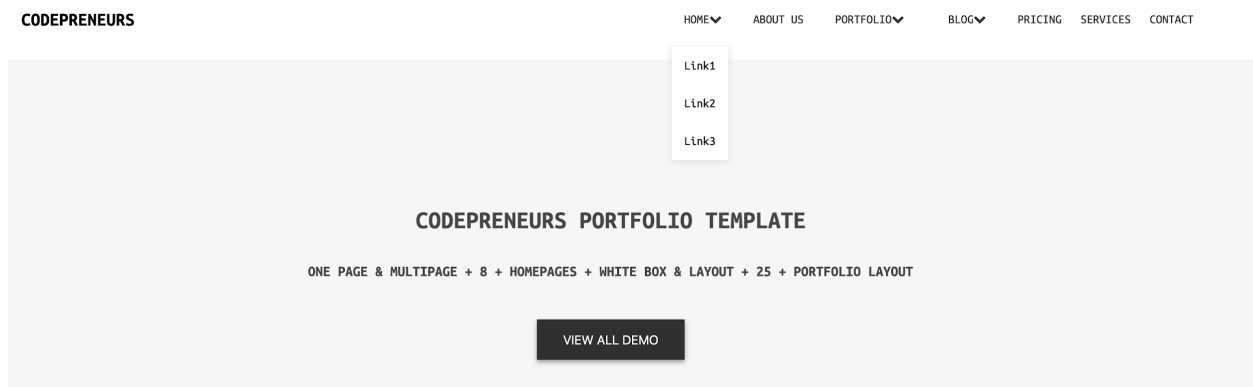


Challenge 03 - CSS Flex

For this week's challenge, you'll need to create a whole web page with implemented CSS styles. Refer to the *screenshots* & *video* folders to see the exact look of the page.

Some of the items in the navbar should contain a dropdown menu when you hover over them. The mouse pointer here should be changed to a hand.



- Link 1
- Link 2
- Link 3

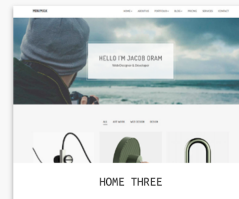
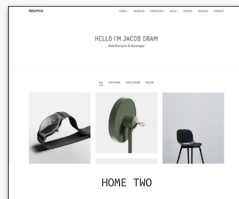
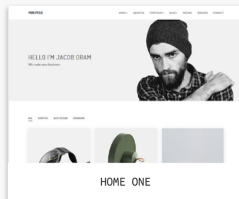
CODEPRENEURS PORTFOLIO TEMPLATE

ONE PAGE & MULTIPAGE + 8 + HOMEPAGES + WHITE BOX & LAYOUT + 25 + PORTFOLIO LAYOUT

[VIEW ALL DEMO](#)

While hovering over the cards in the *Choose your demo* section, you should add a border around the card. You can see that in the picture below.

CHOOSE YOUR DEMO

[All](#) [Home](#) [Portfolio](#) [Blog](#) [Others](#)


Evaluation system:

1 point - Whole page completed in HTML & CSS

3 points - Added the additional functionalities mentioned above

5 points - The page should be responsive to mobile devices. Additionally, when the page is open in responsive mode, the navbar menu should be switched to a hamburger menu that doesn't need to be functional for now.

Deadline:

1 week after its presentation, 23:59h end of the day.

Hints:

- Use Flex to avoid any pain in positioning the elements.
- Read about box-shadow property on w3 schools.