

BIG PLATES

PLATES

VEHICLE

WALLS

SNOT

NATURE

ANGLE


TECHNIC

BRICKS


CURVE

TILES

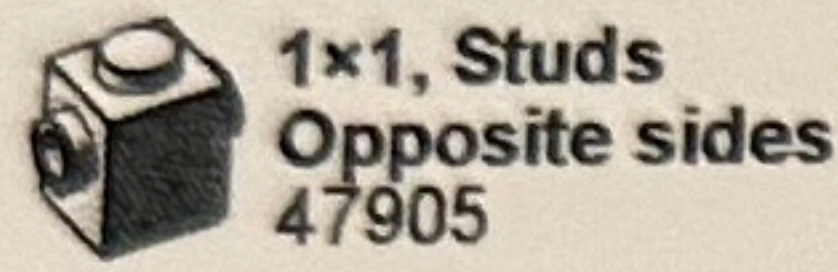




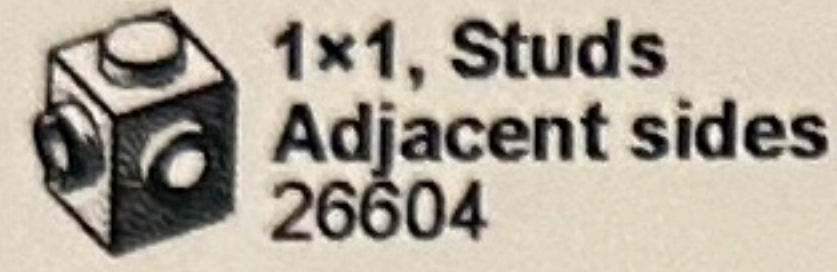
1x1, Headlight  
4070



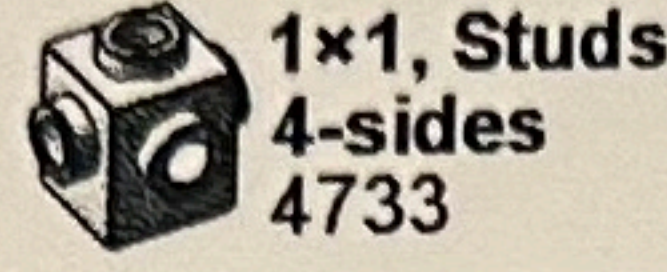
1x1, Stud  
1-side  
87087



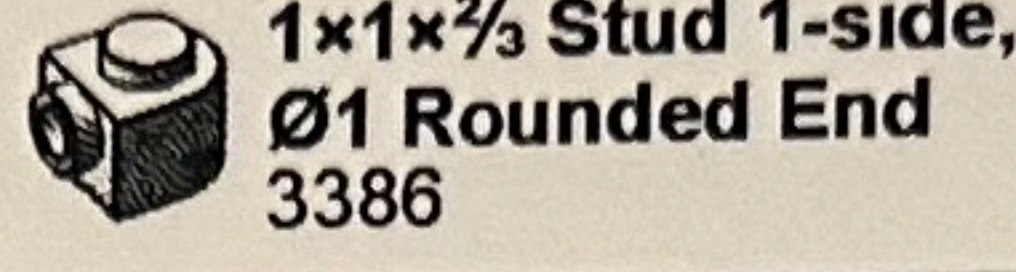
1x1, Studs  
Opposite sides  
47905



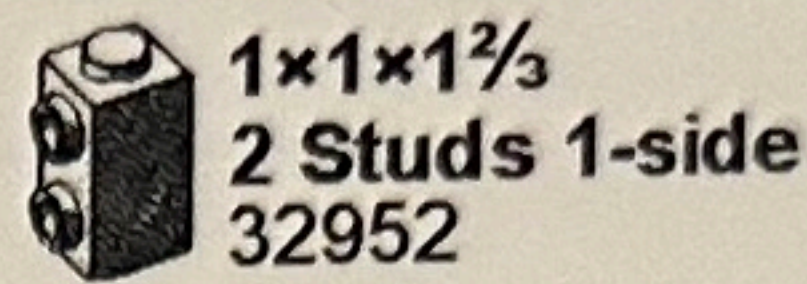
1x1, Studs  
Adjacent sides  
26604




1x1, Studs  
4-sides  
4733




1x1 2/3 Stud 1-side,  
Ø1 Rounded End  
3386



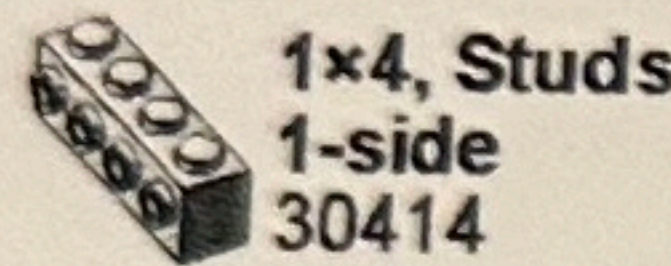
1x1 2/3 Stud 2 Studs 1-side  
32952



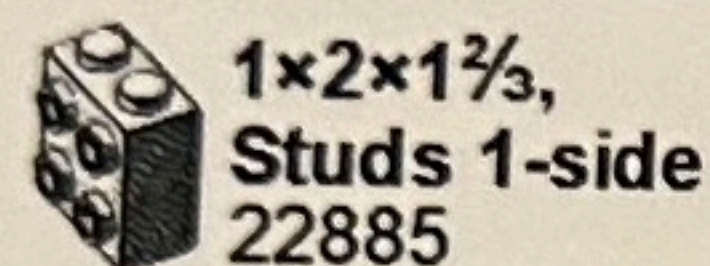
1x2, Studs  
1-side  
11211



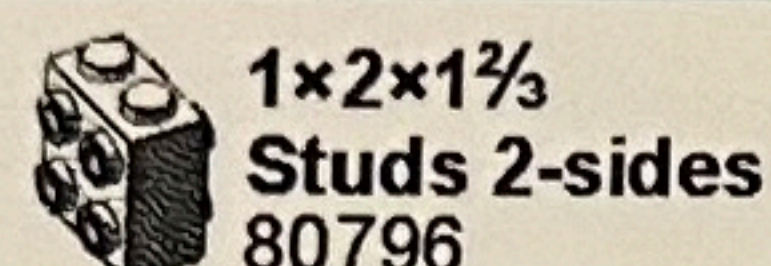
1x2, Studs  
2-sides  
52107



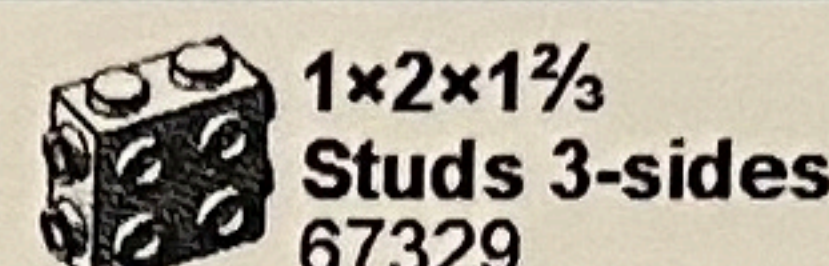
1x4, Studs  
1-side  
30414




1x2 1/3 Studs 1-side  
22885



1x2 1/3 Studs 2-sides  
80796




1x2 1/3 Studs 3-sides  
67329



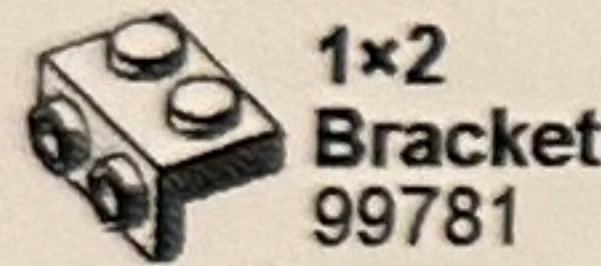
1x2 2/3 Stud Sides  
4595



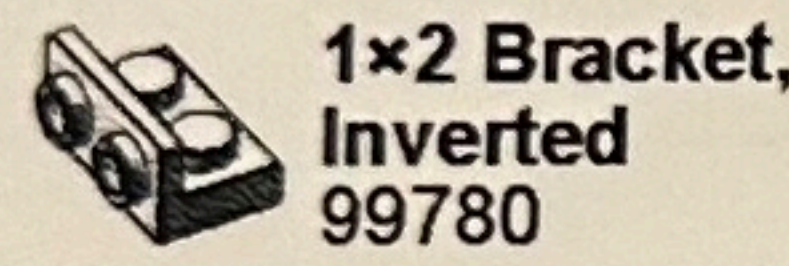
1x1 Bracket,  
Inverted  
36840



1x1 Bracket  
36841




1x2 Bracket  
99781



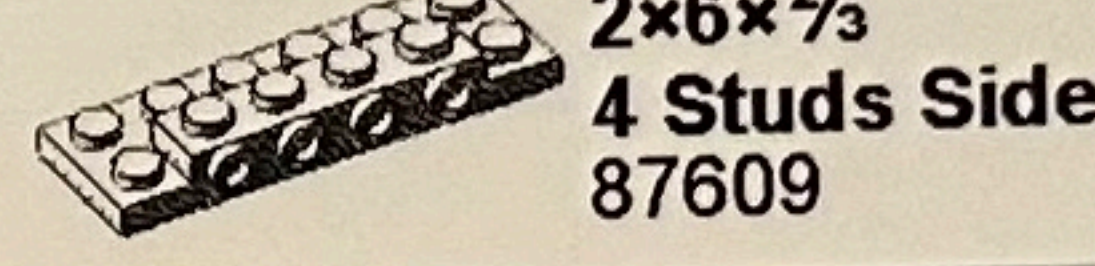
1x2 Bracket,  
Inverted  
99780



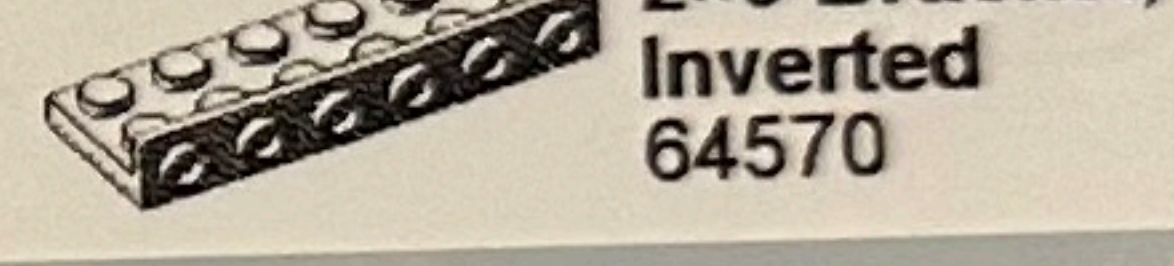
1x4 Bracket  
2436



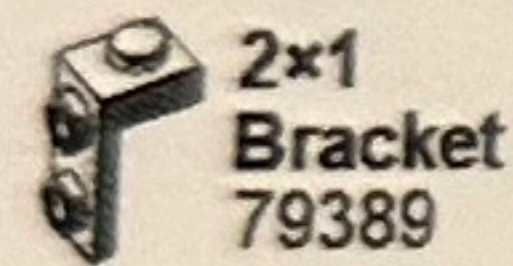
2x2 2/3 Studs Side  
99206



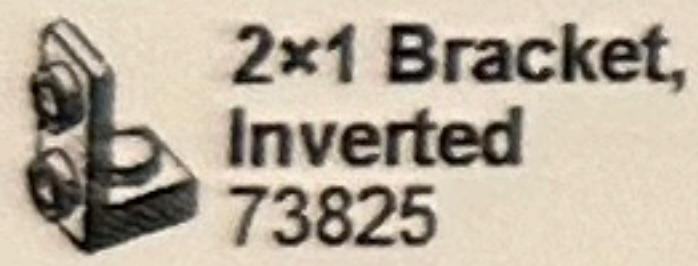
2x6 2/3 Studs Side  
87609



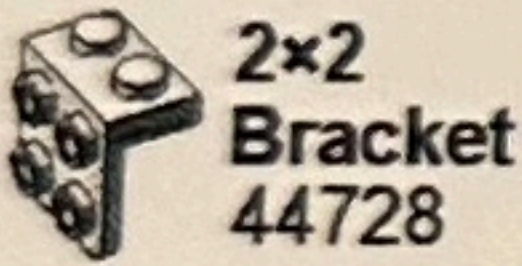
2x6 Bracket,  
Inverted  
64570



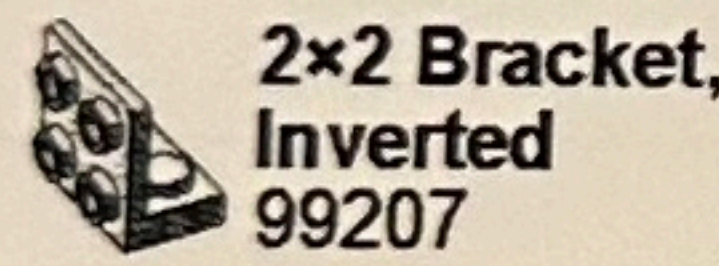
2x1 Bracket  
79389



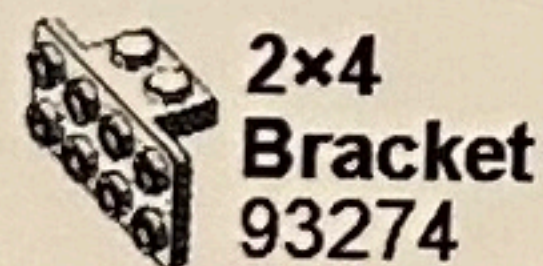
2x1 Bracket,  
Inverted  
73825



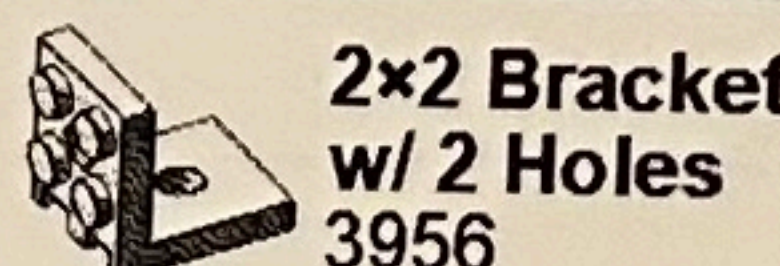
2x2 Bracket  
44728




2x2 Bracket,  
Inverted  
99207



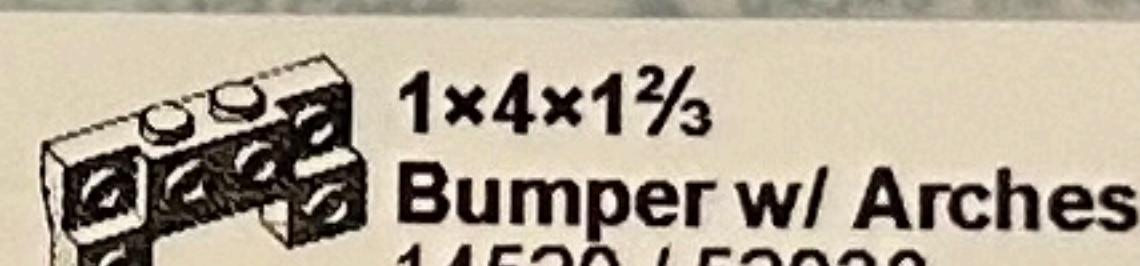
2x4 Bracket  
93274



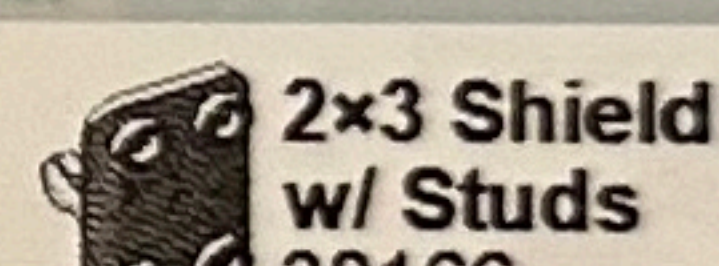
2x2 Bracket  
w/ 2 Holes  
3956




3x2 Space  
4598




1x4 1/3 Bumper w/ Arches  
14520 / 52038




2x3 Shield  
w/ Studs  
30166




1x2 Jumper  
15573 / 3794



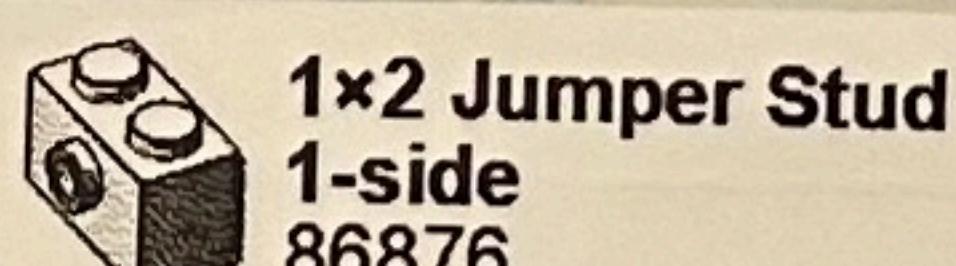
2x2 Jumper  
87580




1x3 Double  
Jumper  
34103




2x4 Double  
Jumper  
65509



1x2 Jumper Stud  
86876



1x4 Offset  
w/ 2 Rings  
4590



1x2 w/ 3L  
Space Wing  
4596

SNOT

