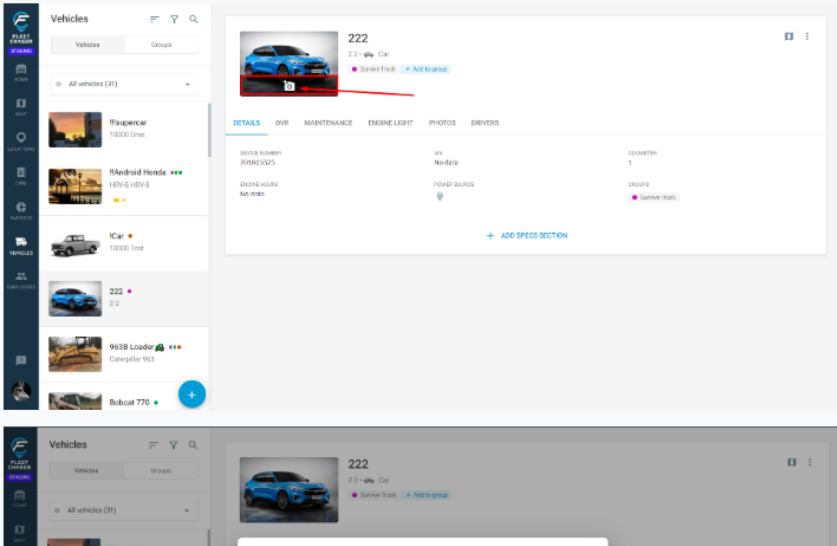


The image does not appear on the created car

- Environment: PC (Chrome)
- Description: create a new vehicle and tap on the "add new image". Then you can't see the image.
- Steps to reproduce:
 1. Open <https://console.staging.fleetchaser.com>
 2. Select "Vehicles" section
 3. Create a new vehicle with image inside
 4. Click on "Add a new image" when a vehicle is created

• Attachments:



Pin

Story ID

11539



Permalink

<https://app.shortcut.com/fleetcl>



Team
Backend



Workflow
Development



State
In Development



Epic
None



Iteration
Sprint 34



Type
Bug



Requester
Andrew Markelov



Owner
Alexander Smolenskiy

Estimate 1 point

Due No date

Followers You +4

Custom Fields

Edit



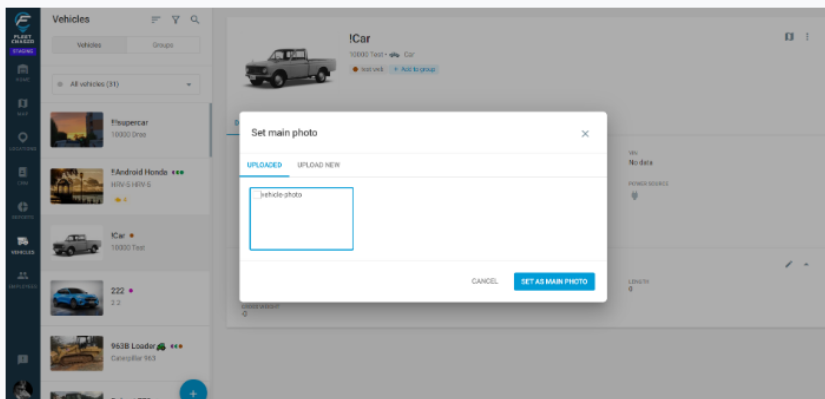
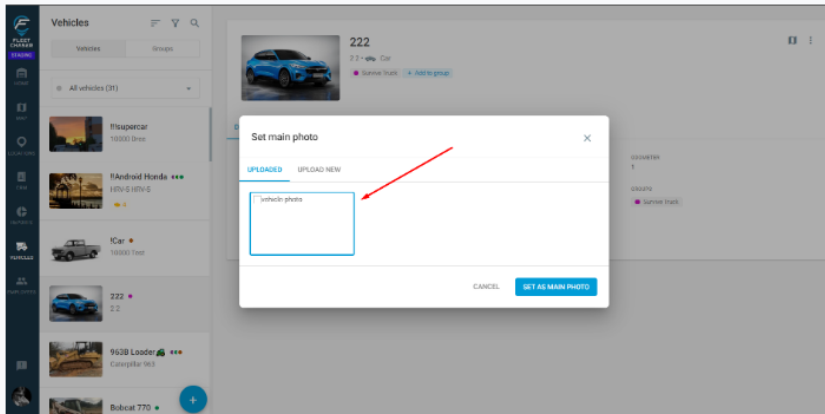
Technical Area
API



Skill Set
Backend



Product Area



- Actual result: the image is absent
- Expected result: the image must be visible
- Bug reproduction: 5/5

Technical Area
API

Skill Set
Backend

Product Area
Vehicles

Priority
Medium

Severity
Severity 2

Labels

[+Add Labels...](#)

Created

Dec 27 2022, 9:38 am

Last updated

Jan 5 2023, 11:14 pm