


Used stock sheets	5	Panels	600×65 x180 \ 1212×65 x72
Total used area	12692160 mm² 81%	Stock sheets	2500×1250 x5
Total wasted area	2932840 mm² 19%		
Total cuts	259		
Total cut length	212764 mm		
Cut / blade / kerf thickness	4 mm		


Stock sheet	2500×1250
Used area	2836080 mm² 91%
Wasted area	288920 mm² 9%
Cuts	37
Cut length	46132 mm
Panels	36
Wasted panels	2

Panel	Qty
65×1212	36



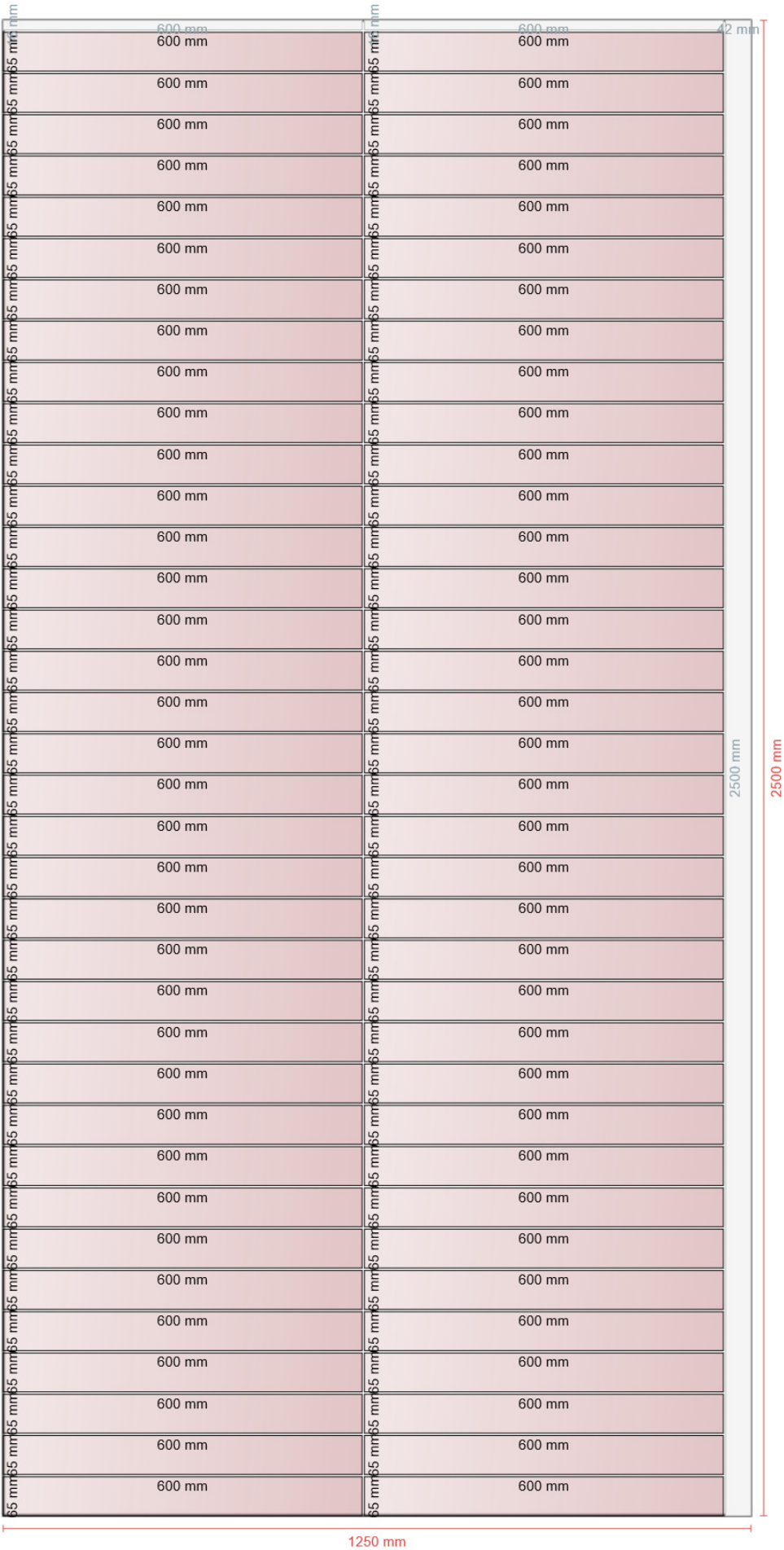
Stock sheet	2500×1250
Used area	2836080 mm² 91%
Wasted area	288920 mm² 9%
Cuts	37
Cut length	46132 mm
Panels	36
Wasted panels	2

Panel	Qty
65×1212	36



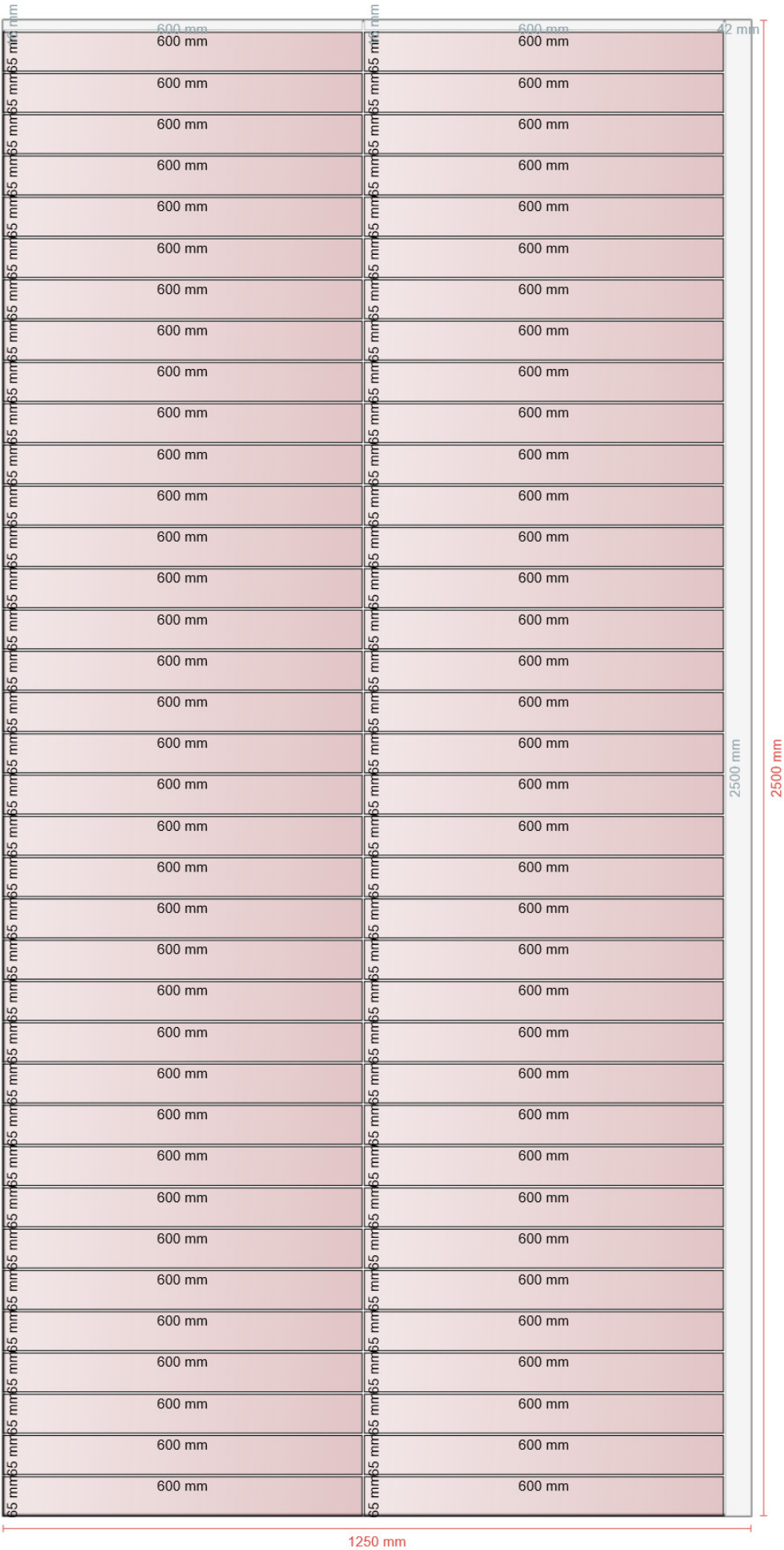
Stock sheet	2500×1250
Used area	2808000 mm² 90%
Wasted area	317000 mm² 10%
Cuts	74
Cut length	48200 mm
Panels	72
Wasted panels	3

Panel	Qty
65×600	72



Stock sheet	2500×1250
Used area	2808000 mm² 90%
Wasted area	317000 mm² 10%
Cuts	74
Cut length	48200 mm
Panels	72
Wasted panels	3

Panel	Qty
65×600	72



Stock sheet	2500×1250
Used area	1404000 mm² 45%
Wasted area	1721000 mm² 55%
Cuts	37
Cut length	24100 mm
Panels	36
Wasted panels	2

Panel	Qty
65×600	36

