





### Selected metrics

1 selected



Select up to 2 metrics

### Legend

-  PAGEID31, NO CATEGORY ASSIG
-  PAGEID34, NO CATEGORY ASSIG
-  PAGEID47, NO CATEGORY ASSIG
-  PAGEID54, NO CATEGORY ASSIG

Page	Content Category	Sessions	Page Views	Page Views / Session	Online: Sales	Orders / Session	Bounce Rate	Percent of Sessions	Percent of Total Page Views	Percent of Total Entries	Percent of Total Exits
Total		4,898	4,898	1	\$0.00	0.00%	100.00%	100.00%	100.00%	100.00%	100.00%
PAGEID31	NO CATEGORY ASSIGNED > FOSTER CITY	5	5	1	\$0.00	0%	100%	0.10%	0.10%	0.10%	0.10%
PAGEID34	NO CATEGORY ASSIGNED > REDWOOD CITY	5	5	1	\$0.00	0%	100%	0.10%	0.10%	0.10%	0.10%
PAGEID47	NO CATEGORY ASSIGNED > BURLINGAME	5	5	1	\$0.00	0%	100%	0.10%	0.10%	0.10%	0.10%
PAGEID54	NO CATEGORY ASSIGNED > MILBRAE	5	5	1	\$0.00	0%	100%	0.10%	0.10%	0.10%	0.10%
PAGEID66	NO CATEGORY ASSIGNED > DALY CITY	5	5	1	\$0.00	0%	100%	0.10%	0.10%	0.10%	0.10%
PAGEID80	NO CATEGORY ASSIGNED > DALY CITY	5	5	1	\$0.00	0%	100%	0.10%	0.10%	0.10%	0.10%
PAGEID92	NO CATEGORY ASSIGNED > BRISBANE	5	5	1	\$0.00	0%	100%	0.10%	0.10%	0.10%	0.10%
SHOESID86	NO CATEGORY ASSIGNED > MEN SUMMER	5	5	1	\$0.00	0%	100%	0.10%	0.10%	0.10%	0.10%
PAGEID13	NO CATEGORY ASSIGNED > BRISBANE	4	4	1	\$0.00	0%	100%	0.08%	0.08%	0.08%	0.08%
PAGEID13	NO CATEGORY ASSIGNED > SAN FRANCISCO	4	4	1	\$0.00	0%	100%	0.08%	0.08%	0.08%	0.08%
PAGEID16	NO CATEGORY ASSIGNED > SAN FRANCISCO	4	4	1	\$0.00	0%	100%	0.08%	0.08%	0.08%	0.08%
PAGEID19	NO CATEGORY ASSIGNED > MOUNTAIN VIEW	4	4	1	\$0.00	0%	100%	0.08%	0.08%	0.08%	0.08%
PAGEID21	NO CATEGORY ASSIGNED > SUNNYVALE	4	4	1	\$0.00	0%	100%	0.08%	0.08%	0.08%	0.08%
PAGEID23	NO CATEGORY ASSIGNED > CUPERTINO	4	4	1	\$0.00	0%	100%	0.08%	0.08%	0.08%	0.08%
PAGEID25	NO CATEGORY ASSIGNED > PALO ALTO	4	4	1	\$0.00	0%	100%	0.08%	0.08%	0.08%	0.08%
PAGEID25	NO CATEGORY ASSIGNED > SAN BRUNO	4	4	1	\$0.00	0%	100%	0.08%	0.08%	0.08%	0.08%
PAGEID27	NO CATEGORY ASSIGNED > SAN CARLOS	4	4	1	\$0.00	0%	100%	0.08%	0.08%	0.08%	0.08%
PAGEID29	NO CATEGORY ASSIGNED > MOUNTAIN VIEW	4	4	1	\$0.00	0%	100%	0.08%	0.08%	0.08%	0.08%
PAGEID36	NO CATEGORY ASSIGNED > DALY CITY	4	4	1	\$0.00	0%	100%	0.08%	0.08%	0.08%	0.08%
PAGEID42	NO CATEGORY ASSIGNED > SAN FRANCISCO	4	4	1	\$0.00	0%	100%	0.08%	0.08%	0.08%	0.08%
PAGEID45	NO CATEGORY ASSIGNED > ATHERTON	4	4	1	\$0.00	0%	100%	0.08%	0.08%	0.08%	0.08%
PAGEID47	NO CATEGORY ASSIGNED > SAN MATEO	4	4	1	\$0.00	0%	100%	0.08%	0.08%	0.08%	0.08%
PAGEID52	NO CATEGORY ASSIGNED > SAN BRUNO	4	4	1	\$0.00	0%	100%	0.08%	0.08%	0.08%	0.08%
PAGEID55	NO CATEGORY ASSIGNED > DALY CITY	4	4	1	\$0.00	0%	100%	0.08%	0.08%	0.08%	0.08%
PAGEID58	NO CATEGORY ASSIGNED > REDWOOD CITY	4	4	1	\$0.00	0%	100%	0.08%	0.08%	0.08%	0.08%
PAGEID61	NO CATEGORY ASSIGNED > SUNNYVALE	4	4	1	\$0.00	0%	100%	0.08%	0.08%	0.08%	0.08%
PAGEID62	NO CATEGORY ASSIGNED > FOSTER CITY	4	4	1	\$0.00	0%	100%	0.08%	0.08%	0.08%	0.08%
PAGEID62	NO CATEGORY ASSIGNED > MILBRAE	4	4	1	\$0.00	0%	100%	0.08%	0.08%	0.08%	0.08%
PAGEID63	NO CATEGORY ASSIGNED > REDWOOD CITY	4	4	1	\$0.00	0%	100%	0.08%	0.08%	0.08%	0.08%
PAGEID81	NO CATEGORY ASSIGNED > SAN JOSE	4	4	1	\$0.00	0%	100%	0.08%	0.08%	0.08%	0.08%
PAGEID84	NO CATEGORY ASSIGNED > SAN FRANCISCO	4	4	1	\$0.00	0%	100%	0.08%	0.08%	0.08%	0.08%
PAGEID86	NO CATEGORY ASSIGNED > DALY CITY	4	4	1	\$0.00	0%	100%	0.08%	0.08%	0.08%	0.08%
PAGEID86	NO CATEGORY ASSIGNED > SAN FRANCISCO	4	4	1	\$0.00	0%	100%	0.08%	0.08%	0.08%	0.08%
PAGEID87	NO CATEGORY ASSIGNED > LOS GATOS	4	4	1	\$0.00	0%	100%	0.08%	0.08%	0.08%	0.08%
PAGEID90	NO CATEGORY ASSIGNED > SAN CARLOS	4	4	1	\$0.00	0%	100%	0.08%	0.08%	0.08%	0.08%
PAGEID94	NO CATEGORY ASSIGNED > REDWOOD CITY	4	4	1	\$0.00	0%	100%	0.08%	0.08%	0.08%	0.08%
PAGEID97	NO CATEGORY ASSIGNED > BELMONT	4	4	1	\$0.00	0%	100%	0.08%	0.08%	0.08%	0.08%
SHOESID21	NO CATEGORY ASSIGNED > WOMEN SUMMER	4	4	1	\$0.00	0%	100%	0.08%	0.08%	0.08%	0.08%
SHOESID24	NO CATEGORY ASSIGNED > WOMEN SPRING	4	4	1	\$0.00	0%	100%	0.08%	0.08%	0.08%	0.08%
PAGEID10	NO CATEGORY ASSIGNED > DALY CITY	3	3	1	\$0.00	0%	100%	0.06%	0.06%	0.06%	0.06%
PAGEID12	NO CATEGORY ASSIGNED > LOS ALTOS	3	3	1	\$0.00	0%	100%	0.06%	0.06%	0.06%	0.06%
PAGEID14	NO CATEGORY ASSIGNED > SUNNYVALE	3	3	1	\$0.00	0%	100%	0.06%	0.06%	0.06%	0.06%
PAGEID17	NO CATEGORY ASSIGNED > MOUNTAIN VIEW	3	3	1	\$0.00	0%	100%	0.06%	0.06%	0.06%	0.06%
PAGEID18	NO CATEGORY ASSIGNED > CUPERTINO	3	3	1	\$0.00	0%	100%	0.06%	0.06%	0.06%	0.06%
PAGEID20	NO CATEGORY ASSIGNED > CUPERTINO	3	3	1	\$0.00	0%	100%	0.06%	0.06%	0.06%	0.06%

PAGEID20	NO CATEGORY ASSIGNED > SAN CARLOS	3	3	1	\$0.00	0%	100%	0.06%	0.06%	0.06%	0.06%
PAGEID20	NO CATEGORY ASSIGNED > SAN FRANCISCO	3	3	1	\$0.00	0%	100%	0.06%	0.06%	0.06%	0.06%
PAGEID23	NO CATEGORY ASSIGNED > MOUNTAIN VIEW	3	3	1	\$0.00	0%	100%	0.06%	0.06%	0.06%	0.06%
PAGEID28	NO CATEGORY ASSIGNED > SAN BRUNO	3	3	1	\$0.00	0%	100%	0.06%	0.06%	0.06%	0.06%
PAGEID30	NO CATEGORY ASSIGNED > GSGRVG3	3	3	1	\$0.00	0%	100%	0.06%	0.06%	0.06%	0.06%
PAGEID31	NO CATEGORY ASSIGNED > ATHERTON	3	3	1	\$0.00	0%	100%	0.06%	0.06%	0.06%	0.06%
PAGEID31	NO CATEGORY ASSIGNED > CUPERTINO	3	3	1	\$0.00	0%	100%	0.06%	0.06%	0.06%	0.06%
PAGEID31	NO CATEGORY ASSIGNED > DALY CITY	3	3	1	\$0.00	0%	100%	0.06%	0.06%	0.06%	0.06%
PAGEID34	NO CATEGORY ASSIGNED > SAN BRUNO	3	3	1	\$0.00	0%	100%	0.06%	0.06%	0.06%	0.06%
PAGEID36	NO CATEGORY ASSIGNED > MILBRAE	3	3	1	\$0.00	0%	100%	0.06%	0.06%	0.06%	0.06%
PAGEID39	NO CATEGORY ASSIGNED > SAN CARLOS	3	3	1	\$0.00	0%	100%	0.06%	0.06%	0.06%	0.06%
PAGEID40	NO CATEGORY ASSIGNED > ATHERTON	3	3	1	\$0.00	0%	100%	0.06%	0.06%	0.06%	0.06%
PAGEID40	NO CATEGORY ASSIGNED > GMSGORVG	3	3	1	\$0.00	0%	100%	0.06%	0.06%	0.06%	0.06%
PAGEID41	NO CATEGORY ASSIGNED > BRISBANE	3	3	1	\$0.00	0%	100%	0.06%	0.06%	0.06%	0.06%
PAGEID41	NO CATEGORY ASSIGNED > BURLINGAME	3	3	1	\$0.00	0%	100%	0.06%	0.06%	0.06%	0.06%
PAGEID41	NO CATEGORY ASSIGNED > CUPERTINO	3	3	1	\$0.00	0%	100%	0.06%	0.06%	0.06%	0.06%
PAGEID42	NO CATEGORY ASSIGNED > BRISBANE	3	3	1	\$0.00	0%	100%	0.06%	0.06%	0.06%	0.06%
PAGEID43	NO CATEGORY ASSIGNED > CUPERTINO	3	3	1	\$0.00	0%	100%	0.06%	0.06%	0.06%	0.06%
PAGEID43	NO CATEGORY ASSIGNED > SAN CARLOS	3	3	1	\$0.00	0%	100%	0.06%	0.06%	0.06%	0.06%
PAGEID44	NO CATEGORY ASSIGNED > PALO ALTO	3	3	1	\$0.00	0%	100%	0.06%	0.06%	0.06%	0.06%
PAGEID45	NO CATEGORY ASSIGNED > PALO ALTO	3	3	1	\$0.00	0%	100%	0.06%	0.06%	0.06%	0.06%
PAGEID46	NO CATEGORY ASSIGNED > ATHERTON	3	3	1	\$0.00	0%	100%	0.06%	0.06%	0.06%	0.06%
PAGEID46	NO CATEGORY ASSIGNED > SAN BRUNO	3	3	1	\$0.00	0%	100%	0.06%	0.06%	0.06%	0.06%
PAGEID47	NO CATEGORY ASSIGNED > PALO ALTO	3	3	1	\$0.00	0%	100%	0.06%	0.06%	0.06%	0.06%
PAGEID48	NO CATEGORY ASSIGNED > CUPERTINO	3	3	1	\$0.00	0%	100%	0.06%	0.06%	0.06%	0.06%
PAGEID48	NO CATEGORY ASSIGNED > DALY CITY	3	3	1	\$0.00	0%	100%	0.06%	0.06%	0.06%	0.06%
PAGEID48	NO CATEGORY ASSIGNED > SAN BRUNO	3	3	1	\$0.00	0%	100%	0.06%	0.06%	0.06%	0.06%
PAGEID51	NO CATEGORY ASSIGNED > SAN JOSE	3	3	1	\$0.00	0%	100%	0.06%	0.06%	0.06%	0.06%
PAGEID52	NO CATEGORY ASSIGNED > SAN CARLOS	3	3	1	\$0.00	0%	100%	0.06%	0.06%	0.06%	0.06%
PAGEID54	NO CATEGORY ASSIGNED > LOS GATOS	3	3	1	\$0.00	0%	100%	0.06%	0.06%	0.06%	0.06%
PAGEID54	NO CATEGORY ASSIGNED > REDWOOD CITY	3	3	1	\$0.00	0%	100%	0.06%	0.06%	0.06%	0.06%
PAGEID55	NO CATEGORY ASSIGNED > SUNNYVALE	3	3	1	\$0.00	0%	100%	0.06%	0.06%	0.06%	0.06%
PAGEID56	NO CATEGORY ASSIGNED > SAN MATEO	3	3	1	\$0.00	0%	100%	0.06%	0.06%	0.06%	0.06%
PAGEID58	NO CATEGORY ASSIGNED > BRISBANE	3	3	1	\$0.00	0%	100%	0.06%	0.06%	0.06%	0.06%
PAGEID58	NO CATEGORY ASSIGNED > MILBRAE	3	3	1	\$0.00	0%	100%	0.06%	0.06%	0.06%	0.06%
PAGEID58	NO CATEGORY ASSIGNED > SAN MATEO	3	3	1	\$0.00	0%	100%	0.06%	0.06%	0.06%	0.06%
PAGEID58	NO CATEGORY ASSIGNED > SUNNYVALE	3	3	1	\$0.00	0%	100%	0.06%	0.06%	0.06%	0.06%
PAGEID59	NO CATEGORY ASSIGNED > BELMONT	3	3	1	\$0.00	0%	100%	0.06%	0.06%	0.06%	0.06%
PAGEID60	NO CATEGORY ASSIGNED > BELMONT	3	3	1	\$0.00	0%	100%	0.06%	0.06%	0.06%	0.06%
PAGEID60	NO CATEGORY ASSIGNED > MOUNTAIN VIEW	3	3	1	\$0.00	0%	100%	0.06%	0.06%	0.06%	0.06%
PAGEID60	NO CATEGORY ASSIGNED > SAN CARLOS	3	3	1	\$0.00	0%	100%	0.06%	0.06%	0.06%	0.06%
PAGEID61	NO CATEGORY ASSIGNED > BELMONT	3	3	1	\$0.00	0%	100%	0.06%	0.06%	0.06%	0.06%
PAGEID62	NO CATEGORY ASSIGNED > SAN JOSE	3	3	1	\$0.00	0%	100%	0.06%	0.06%	0.06%	0.06%
PAGEID63	NO CATEGORY ASSIGNED > DALY CITY	3	3	1	\$0.00	0%	100%	0.06%	0.06%	0.06%	0.06%
PAGEID63	NO CATEGORY ASSIGNED > PALO ALTO	3	3	1	\$0.00	0%	100%	0.06%	0.06%	0.06%	0.06%
PAGEID65	NO CATEGORY ASSIGNED > CUPERTINO	3	3	1	\$0.00	0%	100%	0.06%	0.06%	0.06%	0.06%
PAGEID66	NO CATEGORY ASSIGNED > ATHERTON	3	3	1	\$0.00	0%	100%	0.06%	0.06%	0.06%	0.06%

PAGEID67	NO CATEGORY ASSIGNED > DALY CITY	3	3	1	\$0.00	0%	100%	0.06%	0.06%	0.06%	0.06%
PAGEID67	NO CATEGORY ASSIGNED > LOS GATOS	3	3	1	\$0.00	0%	100%	0.06%	0.06%	0.06%	0.06%
PAGEID67	NO CATEGORY ASSIGNED > MOUNTAIN VIEW	3	3	1	\$0.00	0%	100%	0.06%	0.06%	0.06%	0.06%
PAGEID69	NO CATEGORY ASSIGNED > BURLINGAME	3	3	1	\$0.00	0%	100%	0.06%	0.06%	0.06%	0.06%
PAGEID69	NO CATEGORY ASSIGNED > FOSTER CITY	3	3	1	\$0.00	0%	100%	0.06%	0.06%	0.06%	0.06%
PAGEID69	NO CATEGORY ASSIGNED > SAN JOSE	3	3	1	\$0.00	0%	100%	0.06%	0.06%	0.06%	0.06%
PAGEID71	NO CATEGORY ASSIGNED > ATHERTON	3	3	1	\$0.00	0%	100%	0.06%	0.06%	0.06%	0.06%
PAGEID72	NO CATEGORY ASSIGNED > LOS GATOS	3	3	1	\$0.00	0%	100%	0.06%	0.06%	0.06%	0.06%