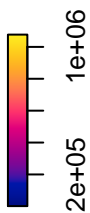

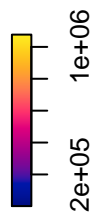
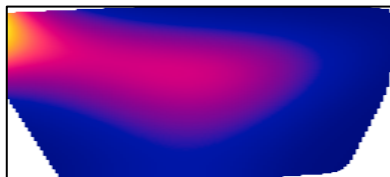


Centralized Model (Galaxies Data)

2.5%

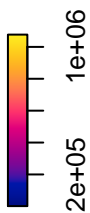



97.5%



Partitioned Model (Galaxies Data)

2.5%



97.5%

