

# Speedy Wheels

Change text size: A ^

Where are you starting from?

Where would you like to go?

Trip date:

◀

September 17

▶

M	T	W	T	F	S	S
				1	2	3
4	5	6	7	8	9	10
11	12	13	14	15	16	17
18	19	20	21	22	23	24
25	26	27	28	29	30	







Age Range
Under 18
18-65
Over 65

Mobility Requirements
Wheelchair
Powerchair
Door to Door Service

Is this for a medical trip? ☒

Submit







## Northeast Seattle Hyde Shuttle

-  Just show up service
-  M, Tu, W, Th, F Hours vary by route
-  and season
-  Power Chair, Wheelchair, Foldable
-  wheelchair
-  ORCA LIFT: \$3.00 - \$3.75 Regular: \$4.00-\$5.50for Adults

(206) 477-3979  
TTY relay 711

 How to Ride

## Northeast Seattle Hyde Shuttle

-  Just show up service
-  M, Tu, W, Th, F Hours vary by route
-  and season
-  Power Chair, Wheelchair, Foldable
-  wheelchair
-  ORCA LIFT: \$3.00 - \$3.75 Regular: \$4.00-\$5.50for Adults

(206) 477-3979  
TTY relay 711

 How to Ride