




Extremely basic tutorial


Main screen:



To exit full screen, press and hold Esc

People management

This is the database of all our MPs and Members of the Lords who sit in the two Chambers of Parliament scrutinising the Government and debating legislation.

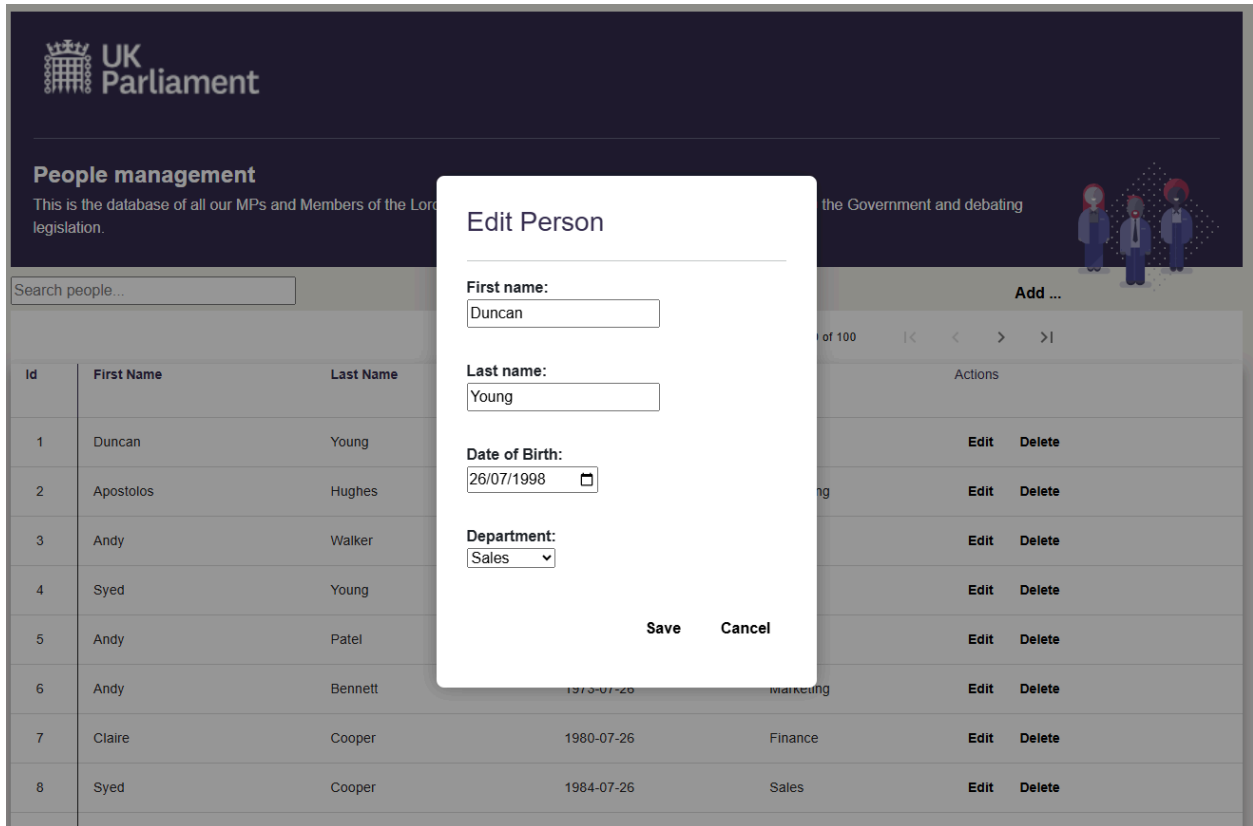


Add ...

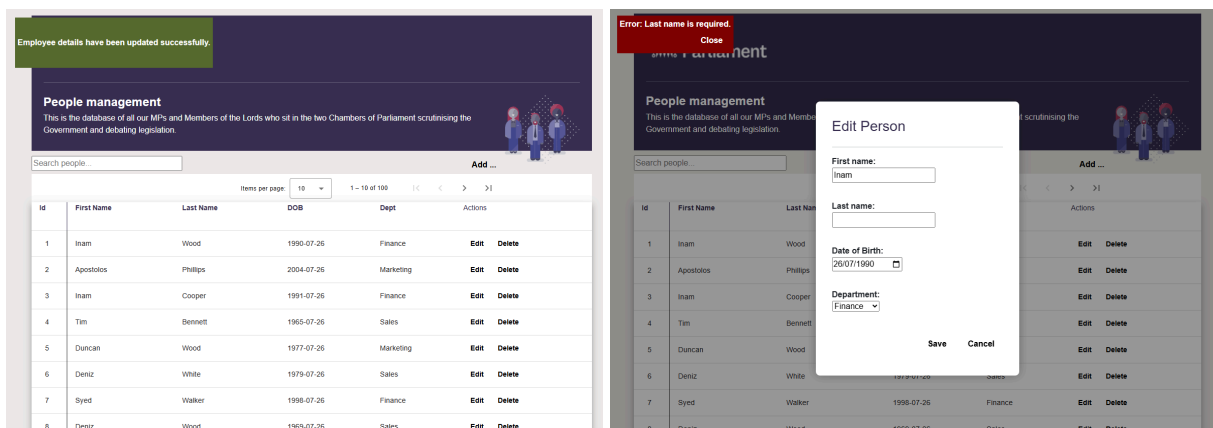
Items per page: 10 1 – 10 of 100 < > < >

Id	First Name	Last Name	DOB	Dept	Actions	
1	Duncan	Young	1998-07-26	Sales	Edit	Delete
2	Apostolos	Hughes	2006-07-26	Marketing	Edit	Delete
3	Andy	Walker	1988-07-26	Sales	Edit	Delete
4	Syed	Young	1999-07-26	Sales	Edit	Delete
5	Andy	Patel	1995-07-26	Sales	Edit	Delete
6	Andy	Bennett	1973-07-26	Marketing	Edit	Delete
7	Claire	Cooper	1980-07-26	Finance	Edit	Delete
8	Syed	Cooper	1984-07-26	Sales	Edit	Delete
9	Claire	Wood	2001-07-26	Sales	Edit	Delete
10	Ronnie	Young	2004-07-26	Sales	Edit	Delete

- This page lists all 100 MPs and members of the Lords. This dataset contains randomized names/ages.
- Items per page can be changed between 5,10,20.
- Global search across all fields available at the top of the table.
- Click on “Add...” to add a new person from the in-memory dataset.
- Click on “Edit” to edit a person from the in-memory dataset.



- Click on “Delete” to delete a person from the in-memory dataset. You must confirm this deletion.
- Errors and confirmation messages will appear in a dialog at the top left of the screen. The dialog will have a red background for errors, green for a successful transaction.



Please note, this project is configured to run over HTTP.