

20th May - Divine Mock-up_flow

* Step By step flow process

- ① Category/sub-category
- ② Product Mgmt.
- ③ Manufacturer/Company Mgmt.
- ④ Supplier/Stockist Mgmt
- ⑤ Supplier Division
- ⑥ Supplier Division - product Mgmt
- ⑦ Scheme Mgmt.
- ⑧ Stock-In/purchase

① Category/sub-Category Mgmt

Mockup

Category Name :

parent Categories :

(if no sub-cat, ignore parent categories)

category unit :

DB Design :: category

id
category_name
parent_id
category_unit

② Product Mgmt.

Mock-up

Product Name :

Manufacturer By :

(Dropdown with 'other' option)

if Manufacturer By == 'other'

Other :

→ will save in manufacturer mgmt.

Category :

Sub-category :

[show if category have sub-categories.]

Product Image :

Mark price :

MQU :

Overview :

Pay Type :

[Cash or Credit.]

DB Design :: products

id
product-name
manufacturer_id
category-id
product-image
mark-price
mqu
overview
pay-type

③ Manufacturer Mgmt

Mock-up

Manufacturer Name :

④ Supplier Mgmt

Mock-up.

First Name :

Address :

Contact No. :

Email :

Username/phone :

pwd :

Pan No :

Pan Image :

*Just Mock-up
will be show in listing only*

⑤ Supplier Division

Mock-up

Supplier Division :

select Supplier :

⑥ Supplier Division Product Mgmt

Mock-up

select Division:

select product:

Rating: [A, B, C, D]
option

Save

⑦ Scheme Mgmt

Mock-up

select Product: (Auto-search)

Is Bonus Scheme: Yes/No

if Bonus == yes,

Bonus Scheme:

Is Discount Scheme: Yes/No

if Discount == yes,

Discount(%): //float.

Save

[Note :: ⑤ and ⑥ can implement in Add More Technic Also,]

- P.T.O -

⑧ Stock-IN /purchase (if Needed only)

Mock-up

Select Supplier:

Product Option -

product: Expiry Date: Qty:

product: Expiry Date: Qty:





- e.o.f -

Listing section for Supplier.

Mock-up

Eg.

<u>SIN</u>	<u>Name</u>	<u>email</u>	<u>Contact No.</u>	...	<u>Action</u>
------------	-------------	--------------	--------------------	-----	---------------

1	Bidhee	b@d.com	981###	...	   
					<u>①</u> <u>②</u> <u>③</u> <u>④</u>

① → Supplier Division

② → Supplier Division product

③ → View Supplier.

Note :: If Delete option need then will defined as ④

- Once Delete click, All related division & division products will be deleted.