

ABC

Total Revenue  
127.41M

Average Revenue  
39.04K

Total Transaction  
3K

Total Country  
3K

Years

2019

2020

Quarter

QTR 1

QTR 2

QTR 3

QTR 4

Rank

Store 1

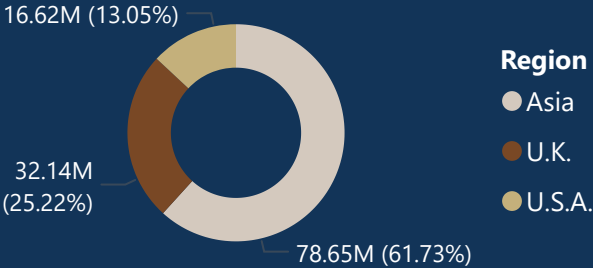
Store 2

Store 3

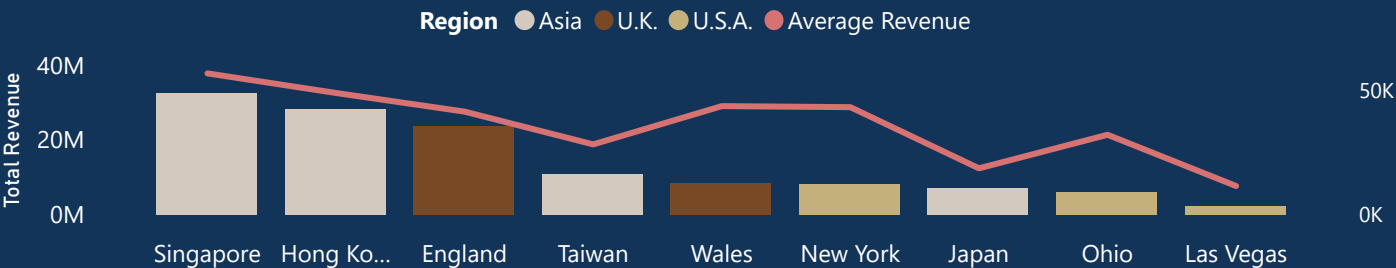
Store 4

Store 5


Total Revenue by Region



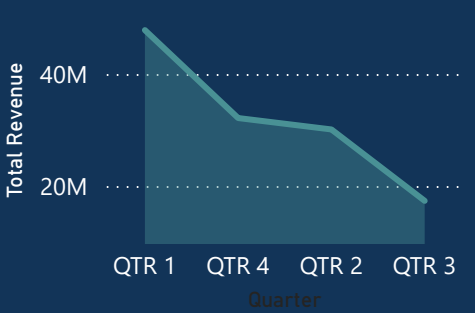
Total Revenue and Average Revenue by Country and Region



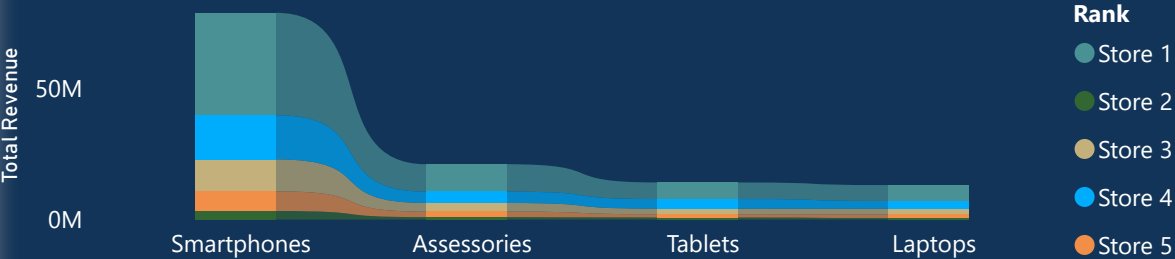
Total Revenue by Store



Total Revenue by Quarter



Total Revenue by Products and Store



Sales Reps	Total Transaction	Total Revenue	Average Revenue
Andrew T.	192	2,09,20,686.97	1,08,961.91
Louis N.	192	1,90,08,610.84	99,003.18
Jansen B.	192	1,37,43,773.06	71,582.15
Dennis C.	192	86,49,488.06	45,049.42
Trevor P.	192	83,52,822.38	43,504.28
Jason M.	192	82,12,876.45	42,704.06
Total	3264	12,74,14,058.93	39,036.17